Texas A&M Media Relations • www. 12thMan.com

Men's Basketball Contact: Adam Quisenberry / E-Mail: aguisenberry@athletics.tamu.edu / 0: (979) 862-5453/ C: (713) 582-5135

### **MEDIA COVERAGE**

Tom Hart	SEC Network Play-by-Play Commentary
Dave South	WTAW 1620 AMPlay-by-PlayCommentary
	Sirius Ch. 145 / XM Ch. 190

### **2016-17 SCHEDULE**

N 11	NORTHWESTERN STATE (SEC Network)	W, 72-44
N 14	AMERICAN (SEC Network+)	W, 76-53
N 18	SOUTHERN CALIFORNIA (SEC Network)	L, 65-63
N 24†	vs. CSUN (ESPN3)	W, 95-73
N 25 †	vs. Virginia Tech (ESPNU)	W, 68-65
N 27 †	vs. #14 UCLA (ESPN)	L, 74-67
D 5	TEXAS A&M-CORPUS CHRISTI (SEC Network+)	
D 7	DENVER (SEC Network+)	W, 80-58
D 10	SOUTH CAROLINA STATE (SEC Network)	W, 83-76
D 17	vs. #19 Arizona (ESPNU)	L, 67-63
D 21	SAINT FRANCIS (SEC Network+)	W, 81-58
D 29 *	TENNESSEE (SEC Network)	L, 73-63
J 3 *	at #6 Kentucky (ESPN)	. L, 100-58
J7 *	at South Carolina (CBS)	L, 79-68
J 11 *	LSU (SEC Network)	W, 92-62
J 14 *	at Mississippi State (CBS)	L, 67-59
J 17 *	ARKANSAS (SEC Network)	L, 62-60
J 21 *	GEORGIA (ESPN2)	W, 63-62
J 25 *	at Ole Miss (ESPN2)	W, 80-76
J 28 !	at West Virginia (ESPN)	L, 81-77
J 31 *	VANDERBILT (ESPNU)	L, 68-54
F4 *	at LSU (ESPNU)	W, 85-73
F8 *	MISSOURI (SEC Network)	W, 76-73
F 11 *	at Florida (ESPN2)	L, 71-62
F 16 *	at Vanderbilt (ESPN2)	L, 72-67
F 18 *		•
F 22 *		
F 25 *	ALABAMA (ESPNZ)	7:00 PM
F 28 *	at Missouri (SEC Network)	
M 4 *	KENTUCKY (CBS)	. 11:00 AM
M 8-12	SEC Tournament	

\* - SEC Game / ! - Big 12/SEC Challenge † - Wooden Legacy (Fullerton / Anaheim, Calif.) All Times Central

### **SOCIAL MEDIA**

TWITTER	@AggieMensHoops
	@AggiesBTB
FACEBOOK	Facebook.com/AggieMensHoops
	#12thMan #AggieHoops

### ARKANSAS RAZORBACKS

Record	20-7 (9-5 SEC)
Ranking	NR
Streak	Won 3
Last 5 / Last 10	3-2 / 7-3
At Home (In SEC Play	<b>)</b> 13-3 (4-3)
Last Game	Feb. 18
	at Arkansas 98, Ole Miss 80
Head Coach	Mike Anderson (Tulsa `82)
Overall Record	322-169 (14th Season)
at Arkansas	122-71 (5th Season)
	4-9

# AM

### TEXAS A&M AGGIES

<b>Record</b> 14-12 (6-8 SEC)
RankingNR
Streak Won 1
Last 5 / Last 103-2 / 5-5
On the Road (In SEC Play) 2-6 (2-5)
Last GameFeb. 18
at Texas A&M 81, Auburn 62
Head Coach Billy Kennedy (SE Louisiana `86)
<b>Overall Record</b> 324-261 (19 <sup>th</sup> Season)
at Texas A&M 113-82 (6th Season)
vs. Arkansas 3-5

### **AGGIE PROBABLE STARTERS**

# Admon Gilder Dallas, Texas

(Madison HS)

points	rebounds	ASSISTS	MINUTES
13.8	4.0	4.0	34.0

J.C. Hampton
Gainesville, Ga.
(East Hall HS / Lipscomb)

6.6	1.9	1.9	24.1
points	rebounds	assists	minutes

Tonny Trocha-Morelos
Cartagena, Colombia
(Mayor Jose Celestino Mutis)

points	rebounds	assists	minutes
8.3	5.0	1.9	25.9

Robert Williams
Oil City, La.
(North Caddo HS)

points	REBOUNDS	BLOCKS	minutes
11.7	7.7	2.7	24.6

Tyler Davis
Plano, Texas
(Plano West HS)

POINTS	rebounds	assists	minutes
14.1	6.9	1.5	25.3

### G • 6-4 • 194 • So-1L • 26 gp / 25 gs

Quick Notes: Versatile player who has stepped into the lead guard role after a solid rookie season in Aggieland ... scored 22 points and tied personal best in rebounds (7) and assists (7) during win at Ole Miss (1/25) ... has hit double-digit points in 19 of 26 games ... enters the week ranking second the SEC in steals per game (2.1) ... averaging 39.5 minutes during A&M's last 10 games, averaging 16.9 points during the stretch.

#### G • 6-1 • 192 • Sr [Grad]-1L • 26 gp / 17 gs

Quick Notes: Joined the Aggies after playing in 96 career games during four seasons at Lipscomb University in Nashville ... averaged 29.9 minutes per contest and scored 1,202 career points (12.5 per game) with 275 assists and 96 steals during his time as a Bison ... poured in a season-best 21 points vs. Denver (12/7) and at West Virginia (1/28) ... shooting 43.9 percent from 3-point range this season.

### $C \cdot 6-10 \cdot 224 \cdot Jr-2L \cdot 26 gp/22 gs$

Quick Notes: Has been steady on the court this season, scoring at least eight points in 16 of 26 games, while hitting double-digit points in nine affairs ... hit a personal best in points, with 16 on 7-of-12 shooting against Missouri (2/8) ... a threat from the perimeter as well as the paint, Trocha-Morelos hit 30 3-point baskets last season while shooting 34.9 percent from long range.

### F • 6-9 • 237 • Fr-HS • 26 gp / 13 gs

Quick Notes: Stands out as one of the country's top rookies ... honored as the SEC's Freshman of the Week three times this season ... has notched eight double-doubles this season, including six in SEC play ... ranks second among all SEC rebounders at 7.7 boards per game ... also ranks second in the league with a 2.7 block-per-game average (66) ... averaging 13.9 points and 10.9 rebounds in his last nine games.

### C • 6-10 • 270 • So-1L • 26 gp / 26 gs

Quick Notes: Leads the SEC in shooting percentage at 61.9 percent ... named SEC Player of the Week on Dec. 12 ... grabbed a career-best 18 rebounds at WVU (1/28), most by an Aggie since David Harris (19) vs. UH on 2/24/90 ... tied his career-high with 25 points at Vandy (2/16) ... has notched four double-doubles this season, vs. Northwestern St. (11/11), VaTech (11/25), Arizona (12/17) & WVU (1/28) ... Preseason First Team All-SEC selection.



### **HEAD COACH BILLY KENNEDY**



2016 SEC Coach of the Year & USBWA District VII Coach of the Year Billy Kennedy is in his sixth season as the head coach of the Aggie basketball program. His teams have won five conference titles and made five trips to the postsea-

### THE KENNEDY FILE

BORN	February 2, 1964
HOMETOWN	Metairie, Louisiana
WIFE	the former Mary Ethredge
CHILDREN	Will, Lexie, Brooks, Anna Cate
HIGH SCHOOL	Holy Cross High School, 1982
	outheastern Louisiana University Social Studies Education, 1986)

### **HEAD COACHING RECORD**

**CENTENARY (2 years)** 

27-37	ti (Z ycais)	CLIVILIVA
	10-20	1997-98
	14-14	1998-99
SIANA (6 years) 80-92	STERN LOUIS	SOUTHEAS
	10-17	1999-00
	8-21	2000-01
	7-20	2001-02
	11-16	2002-03
SLC Champs	20-9	2003-04
SLC Champs/NCAA 1st Rd	24-9	2004-05
rs) 107-53	STATE (5 yea	MURRAY
	16-14	2006-07
	18-13	2007-08
	19-12	2008-09
OVC Champs/NCAA 2nd Rd	31-5	2009-10
OVC Champs/NIT	23-9	2010-11
113-82	TEXAS A&M (6th year)	
	14-18	2011-12
	18-15	2012-13
CBI Quarterfinals	18-16	2013-14
NIT	21-12	2014-15
NCAA Sweet 16	28-9	2015-16
	14-12	2016-17

TOTAL (19th year)

324-261

24-34

### **KENNEDY NOTABLES**

- · 2016 SEC Coach of the Year, USBWA District VII Coach of the Year & NABC District 21 Coach of the Year
- Led team to 54 wins, two league titles and two trips to postseason in final seasons at Murray State
- His teams have averaged 20.8 wins over his last 12 seasons as a head coach, earning five league titles and making six trips to the postseason (3 NCAA, 2 NIT, 1 CBI)
- His 13th-seeded Racers knocked off No. 4-seed Vanderbilt in the 2010 NCAA Tournament, and came within two points of taking down eventual national finalist Butler
- · Named NABC District 19 Coach of the Year and a finalist for the Skip Prosser and Hugh Durham awards following the 2009-10 season
- 13-time Coach of the Year honoree
- Was an assistant on the 1990-91 Texas A&M team under Kermit Davis. Ir.
- FCA's John Lotz "Barnabas" Award winner at the 2011 NCAA Final Four

### **PRIMARY AGGIE RESERVES**

**Kobie Eubanks** Fort Lauderdale, Fla.

Our Savior New American School [New York]

G • 6-5 • 206 • So-1L • 12 gp / 0 gs

Quick Notes: Joined the Aggies in December of last season, playing in a total of 20 games as a reserve during his career .. set career highs in points (8), rebounds (6) and minutes played (25) during the win over Auburn (2/18).

points	rebounds
1.2	0.9
assists	minutes
0.2	7.6

Eric Vila Girona, Spain

G • 6-11 • 206 • Fr-HS • 17 gp / 0 gs

Quick Notes: Scored six points, hitting a pair of 3-point baskets during win over CSUN (11/24) ... skilled international player who comes to College Station from Spain ... played with FC Barcelona before electing to attend Texas A&M instead of joining the European professional

points	rebounds	
2.2	1.9	
assists	minutes	
0.9	11.4	

**Chris Collins** 

Friendswood, Texas (Friendswood HS)

G • 6-3 • 183 • So-1L • 23 gp / 8 gs

Quick Notes: Redshirted the 2015-16 campaign after appearing in three games as a freshman in 2014-15 ... made his first career start at Kentucky (1/3) ... approached a double-double against LSU (1/11), finishing with career highs in points (12) assists (8) & rebounds (4) ... former walk-on, earned a scholarship at the end of the fall semester.

points	rebounds	
1.6	1.2	
assists	minutes	
1.6	15.1	

Caleb Smith

Wichita, Kan. (Bridgeport HS [Bridgeport, TX])

G • 6-0 • 178 • Fr-HS • 13 gp / 0 gs

Quick Notes: Scored six points against both Northwestern State (11/11) and American (11/14) to open the season ... attended Notre Dame Prep (Mass.) during his final prep season after previously playing for Bridgeport High School in Bridgeport, Texas, and helping lead BHS to the 2015 Texas State 4A Championship.

points	rebounds	
1.8	0.9	
assists	minutes	
0.5	7.6	

Tavario Miller

Long Island, Bahamas (Wheatley HS [Houston])

F • 6-8 • 227 • Sr-3L • 26 gp / 1 gs

Quick Notes: Hard-working forward who is considered one of the leaders on this season's team ... gives the Aggies a physical presence and solid rebounder when he's on the floor ... has played in 118 games during his career in Aggieland.

9	points	rebounds	
, 1	3.2	2.8	
1	assists	minutes	
	0.2	10.6	

### DEEPER A&M BENCH (LESS THAN 10 GAMES PLAYED)

**Mark French** 

Plano, Texas (Prestonwood Christian)

G • 5-8 • 150 • Fr-HS • 3 gp / 0 gs

Quick Notes: Finished his prep career at Prestonwood Christian Academy in Plano, Texas, and helped the school capture the 2016 TAPPS State Championship ... spent his first three years of high school at Briarcrest High School in Eads, Tenn.

points	rebounds
1.3	0.0
assists	minutes
0.0	1.3

**Kyle Nugent** 

**College Station, Texas** (College Station HS)

G • 6-4 • 180 • Fr-HS • 2 gp / 0 gs

Quick Notes: Local product who attended nearby College Station High School.

,	points rebour	
	0.0	0.0
	assists	minutes
	0.0	1.0

Frank Byers

Dallas, Texas (South Oak Cliff HS)

G • 5-10 • 177 • So-1L • 2 gp / 0 gs

Quick Notes: Played in eight games last season during his first year in Aggieland (14-15), totaling nine minutes on the court.

5	points	rebounds	
	0.0	0.3	
	assists	minutes	
	0.3	1.0	

Chase Carlton

Austin, Texas (Westlake HS / Ranger College)

G • 6-1 • 186 • So-TR • 7 gp / 0 gs

Quick Notes: Before transferring to A&M, played one season [15-16] at Ranger College under former Texas A&M head coach Billy Gillispie, helping lead the Rangers to a 31-7 overall record on the court and a fourth-place showing in NJCAA Tournament.

1	points	rebounds
ı	0.3	0.6
	assists	minutes
	0.9	7.6

### THE DISABLED LIST

D.J. Hogg Plano, Texas (Plano West HS)

Quick Notes: Out for the remainder of the season rehabbing an ankle injury originally suffered Jan. 21 vs. Georgia ... tied his career-high with 25 points on 9-of-13 shooting, including 7-of-9 from 3-point range, at S. Carolina (1/7) ... notched F • 6-9 • 220 • So-1L • 22 gp / 18 gs first career double-double with 17 points 8 10 rebounds vs. VaTech (11/25).

points	rebounds
12.0	5.1
assists	minutes
3.4	29.6

### **Setting the Scene**

- The Aggies return to action Wednesday night in Fayetteville, Ark., as they face Arkansas inside Bud Walton Arena
- A&M will be looking to avenge a 62-60 loss to the Razorbacks on Jan. 17 when Arkansas overcame a 12-point second half deficit to post the road win inside Reed Arena ... Sophomore Admon Gilder led the Aggies with 17 points.

### **Trends & Superlatives**

- During Saturday's win over Auburn, A&M used a balanced scoring attack, placing five players in double-digit scoring ... It marked the fourth time this season that A&M had five or more players reach double figures.
- The Maroon & White shot a season-high and nearly record-setting 31-of-45 from the floor ... The 68.9 percent shooting effort was the third-highest single game effort in program history.
- Freshman **Robert Williams** fell just short of a fourth straight double-double, finishing with 14 points on 6-of-8 shooting to go along with nine rebounds ... The Vivian, La., native also blocked a career-high six Tiger shot attempts, giving him 69 swats on the season, the second most for a season in A&M history (108, David Harris [1989-90]) ... The six-block game was the most by an Aggie since Chinemelu Elonu posted a similar six-block performance against Florida A&M in 2009.
- The performance also extended Williams' nation-leading blocked shot streak to 26 games, as well as marking his 20th multi-block game and his ninth game with four or more blocks.
- Sophomore **Admon Gilder** played 36 minutes in the contest, breaking a streak of eight consecutive games in which he had played all 40 minutes ... The Dallas native finished with a team-high 17 points in the contest.
- Sophomore Kobie Eubanks set career highs in points (8), rebounds (6) and minutes played (25).

### Aggies Among the SEC & National Leaders (Through 2/19 games)

- The Aggies rank 9th nationally in blocked shots per game with an average of 5.7 per contest (first in the SEC).
- On the offensive end, A&M has been efficient, ranking third in the SEC by shooting 46.6 percent from the field as a team, they are also second in the SEC (29th nationally) in assists with an average of 16.6 per contest.
- In the SEC rebounding column, A&M ranks second in the conference in rebound margin at +5.7 and leads the league in offensive rebounds per game (13.0) and offensive rebound percentage (.376) ... The Aggies are 25<sup>th</sup> nationally in offensive rebounds per game.
- Nationally, the Aggies rank 25th in fewest fouls this season (430).
- Rookie **Robert Williams** continues to stand out as one of the SEC's brightest freshmen, ranking second in the league (14<sup>th</sup> nationally) with 69 blocked shots for an average of 2.7 per game ... He ranks second in the SEC in rebounding at 7.7 per contest.
- During SEC play, **Williams** ranks first in blocked shots (2.8 per game) and second in both field goal percentage (.540) and rebounding (9.2 boards per game).
- Sophomore **Tyler Davis** leads the SEC and ranks 14<sup>th</sup> nationally in field goal percentage, shooting 60.5 percent from the field ... He also ranks eighth in the SEC in total rebounding at 6.9 per contest while checking in at second in the league on the offensive glass at 3.0 offensive rebounds per outing (42<sup>nd</sup> nationally).
- Second-year guard **Admon Gilder** appears throughout the lists of SEC statistical leaders, ranking second in steals per game (2.1), second in minutes played (34.0) and eighth in assists per game (4.0) ... Gilder ranks 22<sup>nd</sup> nationally in steals per game.

### **Noting Arkansas**

- Arkansas was picked to finish fifth in the SEC by media that covers the conference ... They are currently tied for fourth with Alabama, holding a conference record of 9-5.
- Senior forward Moses Kingsley was selected to the Preseason First Team All-SEC and also named Preseason SEC Player of the Year.
- Junior guard Daryl Macon was last week's SEC Player of the Week after a 30 point performance off of the bench against Ole Miss on Saturday and 13 points against No. 21 South Carolina the Wednesday before.
- The Razorbacks are 3-2 in their last five games, but are on a three-game winning streak with victories at home against Ole Miss and on the road at No. 21 South Carolina and LSU ... They currently hold a 20-7 record on the season.
- At Bud Walton Arena this season, Arkansas is 13-3, but only 4-3 in SEC play.
- In conference play, Auburn has been led in scoring by Macon (15.1 points per game), senior guard Dusty Hannahs (14.6), Kingsley (12.7), and junior guard Jaylen Barford (12.4).
- In conference play, Arkansas is first in three-point field goal percentage (.398), turnovers committed (158, 11.29 per game), second in field goal percentage (.465) and third in points per game (79.3).
- This is head coach Mike Anderson's sixth year at Arkansas, where his record is 122-71 ... Anderson has a career record of 322-169 with previous stints at UAB and Missouri.





### **SERIES HISTORY: ARKANSAS**

### Arkansas leads 99-55 A&M streak: Lost 2

- Wednesday will be the eighth SEC contest between the Aggies & Razorbacks ... The two schools shared a spot in the Southwest Conference from 1915 until 1991 when the Razorbacks joined the SEC.
- The two schools have faced off 154 previous times on the hardwood during the series, which dates back to the 1923-24 season ... Arkansas stands out as the sixth-most common opponent in A&M men's basketball history.
- Texas A&M is winless during its last eight trips to Fayetteville, having last won at Arkansas on March 1. 1986.
- Earlier this season on Jan. 17, the Razorbacks earned a 62-60 win over the Aggies in College Station ... Admon Gilder lead A&M with 16 points in the losing effort.
- A&M's Billy Kennedy is 3-5 all-time as a head coach against the Razorbacks ... His lone meeting against Arkansas prior to his tenure at A&M came during the 1997-98 season while the head coach at Centenary ... The Gents fell in Fayetteville, 61-48
- Kennedy's head coaching counterpart, Arkansas' Mike Anderson, is 4-9 all-time against the Aggies.

### **SERIES RECORDS**

In College Station (since '45):	A&M leads, 30-22
At Reed Arena:	
In Fayetteville (since '45):	Arkansas leads, 37-10
At Bud Walton Arena:	Arkansas lead 3-0
Longest Texas A&M Win Strea	k:7 games
Largest A&M Win:	26 (108-82, 2/10/73)
Billy Kennedy vs Arkansas:	3-5

### LAST 10 MEETINGS (A&M TRAILS 4-6)

Date	A	AM/Op R	kSite		Score
1991	F23	-/ 3	College Station	L	72-111
1991	M8	-/ 5	Dallas	L	61-108
2010	D18	25/-	Dallas (OT)	W	71-62
2013	J6		College Station	W	69-51
2013	M9		Fayetteville	L	62-73
2014	J8		College Station	W	69-53
2015	F24	-/ 18	Fayetteville	L	75-81
2016	J8	20/-	College Station	W	92-69
2016	J27	5/-	Fayetteville	L	71-74
2017	J14		College Station	L	60-62

### TALE OF THE TAPE

A&M		ARK
72.3	points/game	80.9
68.6	opp. points/game	74.4
+3.7	scoring margin	+6.4
.466	field goal %	
.408	opp. field goal %	
.340	3-point %	
	free throw %	
38.7	rebounds	36.4
+5.7	rebound margin	+0.8
16.4	assists	14.6
14.3	turnovers	12.0
6.3	steals	7.4
5.7	blocks	4.9

### **NATIONAL POLLS**

#### **AP TOP 25**

#### (FEB. 20)

Gonzaga (59)	28-0	1,618
Villanova (5)	26-2	1,556
Kansas (1)	24-3	1,503
Arizona	25-3	1,356
UCLA	24-3	1,316
Oregon	24-4	1,297
Louisville	22-5	1,267
North Carolina	23-5	1,138
Baylor	22-5	1,108
Duke	22-5	1,014
Kentucky	22-5	943
West Virginia	21-6	908
Florida	22-5	822
Purdue	22-5	807
Cincinnati	24-3	733
Wisconsin	22-5	713
SMU	24-4	554
Virginia	18-8	427
Florida State	21-6	419
Saint Mary's	24-3	375
Notre Dame	21-7	322
Butler	21-6	295
Creighton	22-5	178
Maryland	22-5	159
Wichita State	25-4	153
	Villanova (5)	Gonzaga (59)

Others receiving votes: VCU 39, Northwestern 25, Iowa State 22, South Carolina 12, USC 10, Dayton 9, Middle Tennessee 8, Oklahoma State 7, Minnesota 5, Monmouth 2, Miami 2, Virginia Tech 1, Vermont 1, Michigan 1

### **USA TODAY COACHES POLL**

#### (FEB. 20)

2     Villanova (3)     26-2     768       3     Kansas     24-3     738       4     Arizona     25-3     665       5     UCLA     24-3     654       6     Louisville     22-5     620       7     Oregon     24-4     618       8     North Carolina     23-5     566       9     Baylor     22-5     534	1	Gonzaga (29)	28-0	797
4       Arizona       25-3       665         5       UCLA       24-3       654         6       Louisville       22-5       620         7       Oregon       24-4       618         8       North Carolina       23-5       566         9       Baylor       22-5       534	2	Villanova (3)	26-2	768
5     UCLA     24-3     654       6     Louisville     22-5     620       7     Oregon     24-4     618       8     North Carolina     23-5     566       9     Baylor     22-5     534	3	Kansas	24-3	738
6       Louisville       22-5       620         7       Oregon       24-4       618         8       North Carolina       23-5       566         9       Baylor       22-5       534	4	Arizona	25-3	665
7       Oregon       24-4       618         8       North Carolina       23-5       566         9       Baylor       22-5       534	5	UCLA	24-3	654
8 North Carolina23-5566 9 Baylor22-5534	6	Louisville	22-5	620
9 Baylor22-5534	7	Oregon	24-4	618
	8	North Carolina	23-5	566
	9	Baylor	22-5	534
10 Kentucky493	10	Kentucky	22-5	493
11 Duke22-5446	11	Duke	22-5	446
12 Florida22-5421	12	Florida	22-5	421
13 West Virginia21-6413	13	West Virginia	21-6	413
14 Purdue22-5392	14	Purdue	22-5	392
15 Wisconsin22-5354	15	Wisconsin	22-5	354
16 Cincinnati24-3331	16	Cincinnati	24-3	331
17 Notre Dame21-7250	17	Notre Dame	21-7	250
18 Saint Mary's24-3211	18	Saint Mary's	24-3	211
19 Virginia18-8196	19	Virginia	18-8	196
20 Florida State21-6195	20	Florida State	21-6	195
21 SMU24-4186	21	SMU	24-4	186
22 Butler21-6153	22	Butler	21-6	153
23 Creighton22-5111	23	Creighton	22-5	111
24 Maryland95	24	Maryland	22-5	95
25 Wichita State52	25	Wichita State	25-4	52

Others receiving votes: South Carolina 37, USC 26, Northwestern 19, Iowa State 15, Miami 11, Xavier 11, Middle Tennessee 10, Dayton 6, California 4, Kansas State 1, VCU 1

### **A&M'S RANKING WEEK-BY-WEEK**

DATE	<u>AP</u>	<b>USAT</b>	DATE	<u>AP</u>	<u>USAT</u>
Preseason	RV	RV	Jan. 16	/	/
Nov. 14	RV	RV	Jan. 23	/	/
Nov. 21	/	RV	Jan. 30	/	/
Nov. 28	/	RV	Feb. 6	/	/
Dec. 5	/	RV	Feb. 13	/	/
Dec. 12	/	RV	Feb. 20	/	/
Dec. 19	/	/			
Dec. 26	/	/			
lan 2	/	/			

### Williams Named Co-SEC Freshman of the Week (Jan. 14)

For the second time this season, Texas A&M forward Robert Williams was named SEC Freshman of the Week, sharing the honor with Tennessee's Grant Williams on Feb. 13.

The 6-foot-9, 237-pound rookie produced a pair of double-doubles during contests against Missouri and Florida, averaging 18 points and 14 rebounds per contest. Williams shot 53.6 percent from the field while notching a team-high seven blocked shots to go along with four assists and four steals.

Against Missouri on Wednesday, the Vivian, La., native set a personal best with 16 boards while making 8-of-13 field goals to tie his career high in points at 18, a figure he also hit Saturday at Florida. Additionally, Williams extended his school-record blocked shot streak to 24 games with a total of seven swats between the two games.

### Williams Emerging as One of the SEC's Best During League Play

After coming off the bench during the first 13 games of his college career, freshman Robert Williams made his first career start on Jan. 7 at South Carolina and notched his third career double-double.

Since joining the starting lineup, Williams has stood out as one of the SEC's best players during league play, ranking first in blocked shots (2.8 per game) and while checking in at second in both field goal percentage (.540) and rebounding (9.2 boards per game).

Below is a look at Williams' number since joining the starting lineup.

WILLIAMS' SEASON BY THE NUMBERS				
Category	Reserve (13 Gms)	Starter (13 Gms)		
Games Started	0	13		
Minutes per game	19.9	29.2		
Points per game	10.3	13.1		
Rebounds per game	5.1	10.3		
Double-Doubles	2	6		

### **Gilder Taking the Lead**

After coming off the bench to play in just 17 minutes at Mississippi State on Jan. 14, sophomore Admon Gilder has become the iron man of the Aggies, playing in all but five minute of the team's last 10 games.

The increased minutes and role has been no problem for the Dallas native as he's hit the 20-point mark four times during the last 10 games and is averaging 16.9 points per game while shooting an impressive 49.2 percent from beyond the 3-point arc.

GILDER'S SEASON BY THE NUMBERS				
Category	First 16 Games	Last 10 Games		
Minutes per game	30.6	39.5		
Points per game	11.8	16.9		
3-Point shooting %	33.9%	49.2%		
Free Throw shooting %	72.7%	73.8%		

### Williams Sets Longest Block Streak in A&M History; National Leader

With a pair of swats on Jan. 31 vs. Vanderbilt, rookie Robert Williams set a new Texas A&M record for consecutive games with a block surpassing the record of 20 set by David Harris from during 1989-90 season

His active streak of 26 straight games with a blocked shot ranks also ranks first nationally after Nicholls State Liam Thomas of Nicholls State saw a 46-game streak snapped last weekend.

Rk Player	Dates	Games
1. ROBERT WILLI	AMS 11/11/16 - Present .	26
2. David Harris	12/21/89 - 3/9/90	20
3. Bryan Davis	11/29/09 - 2/3/10	17

	•	
Rk Player	School	Games
1. ROBERT WILLIAMS	TEXAS A&M	24
2. Zach Collins	Gonzaga	21
3 Brandon Gilbeck	Western Illinois	10

### Up Next After the Arkansas Game

Texas A&M returns home to Reed Arena where it will host Alabama Saturday ... The game will be televised on SEC Network at 7:30 p.m. (CT).



Saturday (Feb. 25) Reed Arena College Station, TX 7 PM • ESPN2

### STATISTICAL LEADERS



TYLER DAVIS
61.9 FG Percentage
(1" in the SEC)
6.9 Rebounds Per Game
(8" in the SEC)



ROBERT WILLIAMS
69 Blocks (2.7 per game)
(2nd in the SEC)
7.7 Rebounds Per Game
(2nd in the SEC)



ADMON GILDER

55 Steals (2.1 per game)
(2<sup>nd</sup> in the SEC)

103 Assists (4.0 per game)
(8<sup>th</sup> in the SEC)

### **Williams Reviving Aggies' Block Party**

Billed as one of the SEC's most athletic rookies, Robert Williams has wasted little time making his presence felt on the court for the Maroon & White and one of his biggest statistical impacts has come in the blocked shots column.

- As a team last season, the Aggies collected 133 blocks in 37 games for an average of 3.59 blocks per game ... This season in just 26 games, A&M has already eclipsed that mark with 149 blocks for an average of 5.7 per game.
- Williams has 69 blocks in 26 games (2.7 per game) to rank 9<sup>th</sup> nationally in block percentage [11.9] on kenpom.com (through Feb. 19 games). The metric is the percentage of opponents' two-point shots that are blocked by the player while he is on the court.
- The rookie from Vivan, La., notched five swats against Northwestern St. during his first collegiate game to become the first Aggie to notch five blocks in a game since Keith Davis vs. Sam Houston St. on Dec. 7, 2011 ... Williams has 20 multi-block games this season as well as eight games with four or more blocks.

### Davis Named SEC Player of the Week (Dec. 12)

Sophomore Tyler Davis was named SEC Player of the Week on Dec. 12. A 6-foot-10, 270-pound, Davis sophomore averaging 18 points and eight rebounds while shooting 73.1 percent from the field in wins over A8M-Corpus Christi, Denver and South Carolina State.

Davis scored a career-high 25 points during a victory over A&M-Corpus Christi, converting 9-of-12 field goal attempts and 7-of-9 chances at the free throw line. The Aggie big man hit the 20-point plateau for the second time during the week and his career with 22 points during the win over South Carolina State as he converted 8-of-9 shots from the field and notched his third consecutive game with eight boards.

### **Come-From-Behind Victory Highlights Aggies' Run at Wooden Legacy**

During their runner-up showing at the 2016 Wooden Legacy the Aggies received national praise for an impressive come-from-behind effort over a solid Virginia Tech squad.

Texas A&M trailed by 17 during the second half (53-36) before it outscored the Hokies 32-12 during the game's final 14:04 to complete the comeback, which stands out as the biggest come-from-behind win of the Billy Kennedy era at A&M.



Against the Hokies, the Aggies dominated the paint during, owning a 44-18 edge for points in the paint and a 49-30 advantage in the rebounding column.

### Kennedy Hits 100 Wins at A&M

Aggie head coach Billy Kennedy has enjoyed successful coaching stops at Centenary (1997-99), Southeastern Louisiana (1999-05), Murray State (2006-11) and now Texas A&M (2011-).

The sixth-year Aggie coach eclipsed another coaching milestone as the season-opening win over Northwestern State gave him 100 victories for his tenure at Texas A&M. Only Shelby Metcalf, who guided the Aggies to 438 wins from 1963 to 1990, has claimed more victories while guiding the Texas A&M men's basketball program than Kennedy.

On Jan. 30 of last season, when the Aggies earned a 72-62 victory over No. 14 lowa State, Kennedy hit another career milestone as he captured his 300th victory as a collegiate head coach.

TEXAS A&M ALL-TIME COACHING WINS			
Rk Coache	Years	Wins at A&M	
1. Shelby Metcalf	1963-1990	438	
2. BILLY KENNEDY	2011-Present	113	
3. Mark Turgeon	2007-2011	97	
4. Bob Rogers	1957-63	90	
5. D.X. Bible	1920-27	90	

### **A&M QUICK FACTS**

Founded	1872 (opened 1876)
Enrollment	66,426 (fall 2016)
Nickname	Aggies
Colors Marc	oon (Pantone 505) and White
Conference	Southeastern
National Affiliation	NCAA Division I
	Reed Arena (12,989)
	235-81 (18 <sup>th</sup> season)
All-Time Record	1,386-1,241 (104 <sup>th</sup> season)
	Michael K. Young (BYU `73)
	Scott Woodward (LSU `85)
	David Batson
	ive Dr. Thomas Adair
	y Kennedy (SE Louisiana `86)
	113-82 (6 <sup>th</sup> season)
	324-261 (19 <sup>th</sup> season)
Assistant Coaches	
	(Southeastern Louisiana `04)
Isaa	c Chew (Avila University `99)
	Ulric Maligi (Howard `06)
	on Maestri (Southern Miss `68)
	Darby Rich (Alabama `92)
-	Dev. Barry Davis (A&M `76)
-	Peter Warden (Texas A&M `05)
	Alex Lloyd (Pamona `04)
	Matt Doles (New Mexico `99)
	aul Stoltzfus (Appalachian St. `07)
-	/Lost 8 / 7
	ost 1 / 4 NCAA (Sweet 16)
ZU 10 PUSISEASUN	NCAA (Sweet 16)

Location ...... College Station, Texas 77842

### POSTSEASON HISTORY

NCAA Appearances13
(1951, 64, 69, 75, 80, 87, 2006, 07, 08, 09, 10, 11, 16)
All-Time NCAA Tourney Record11-14
<b>Sweet 16 Appearances</b> 1951*, 69†, 80, 07, 16
* 16-team field † 25-team field
NIT Appearances 7 (1979, 82, 85, 86, 94, 05, 15)
All-Time NIT Record6-6
<b>CBI Appearances</b> 1 (2014)
All-Time CBI Record1-1

### MEDIA POLICIES

MID-WEEK INTERVIEWS: Players generally are available for short interviews before practice. All player interviews must be arranged with 24 hours advance notice through the SID Office (979-862-5451). Coach Kennedy is available on a weekly basis. Contact SID office for schedule.

**POSTGAME INTERVIEWS:** For home games, players will be brought to the interview room. Coach Kennedy will enter the room after the player interviews are completed. Additional players may be available outside the locker room. For road games, A&M will use whatever space is available. THE LOCKER ROOM IS CLOSED AT ALL TIMES.

**CREDENTIALS:** Please request credentials for A&M home games at least one week prior to the game via www.sportssystems.com/seccredentials. If time permits, credentials will be mailed. Otherwise, credentials will be delivered to local hotels or will be available at the SID Office or the loading dock entrance of Reed Arena.

**PREGAME MEALS:** Pregame meals as well as water and coffee are available in the media hospitality room near the loading dock are available throughout all games.

### STATISTICAL TRENDS

2016-17 Record When					
		Home			
Leading at Halftime					
Trailing at Halftime Tied at Halftime					
Lead w/5:00 Left					
Trail w/5:00 Left	12-2 2-10	9-2 1-2	3-0 1-8		
Bench Outscores Opp					
Bench Outscored					
Same Bench Points	0-1	0-0	0-1		
Shooting 50%+ FG					
Shooting Under 50%					
Shooting 45%+ FGShooting Under 45%					
Shooting 40%+FG					
Shooting Under 40% FG	1-6	1-4	0-2		
Opp. Shoots 50%+ FG	0-1	0-0	0-1		
Opp. Under 50% FG					
Opp. Shoots 45%+ FG Opp. Under 45% FG					
Opp. Shooting 40%+ FG					
Opp. Under 40% FG					
Att. 20+ 3-Pt. FG	7-4	6-2	1-2		
Att. Under 20 3-Pt. FG	7-8	4-2	3-6		
More FTA than Opp	13-3	10-2	3-1		
Fewer/Same FTA than Opp					
Outrebounding/Same Opp.					
Outrebounded by Opp					
15+ Offensive Rebounds					
15+ Second Chance Pts 15+ Assists					
More/Same TO than Opp					
Fewer TO than Opp					
15 or Fewer Turnovers	13-7	9-3	4-4		
Opp. 12+ Turnovers	9-4	6-0	3-4		
More Pt. off TO than Opp					
More than 30 Points in Paint 10+ Fast Break Points					
Scoring 80+ Points Scoring 70-79 Points					
Scoring 60-69 Points					
Scoring 50-59 Points					
Scoring 49 or Less					
Opp. Scores 80+ Points					
Opp. Scores 70-79 Points Opp. Scores 60-69 Points	5-6 5-4	2-1 4-3	3-5		
Opp. Scores 59 or Less	3-4 4-0	4-3 4-0	0-0		
Overtime Games					
vs. Ranked Teams					
vs. RPI Top 50 (NCAA.com 2/13)					
Day Games					
Night Games	4-5 10-7	2-1 8-3	2-4 2-1		
Sunday Games					
Monday Games	2-0	2-0	0-0		
Tuesday Games	0-3	0-2	0-1		
Wednesday Games	5-0	4-0	1-0		
Thursday Games	1-2	0-1	1-1		
Friday Games	2-1 4-5	1-1	1-U 1-5		
After a Loss					
AITEI a LUSS	/-5	5-2	2-3		

### Games Decided by...

0-5 Points or OT	4-3	2-1	2-2
6-10 Points	1-5	1-1	0-4
11-15 Points	1-1	0-0	1-1
16-19 Points	2-0	2-0	0-0
20+ Points	6-1	5-0	1-1

### Williams Named SEC Freshman of the Week (Nov. 28)

Rookie Robert Williams was named SEC Men's Basketball Freshman of the Week on Nov. 28 after an impressive three-game showing at the Wooden Legacy.

The 6-foot-9, 237-pound forward from Vivan, La., averaged 12 points, 6.7 rebounds and 2.7 blocks while leading the Aggies to victories over CSUN and Virginia Tech before a near upset of No. 14 UCLA during the Wooden Legacy title game. Williams shot an impressive 56 percent from the field during the tournament as well as 88.9 percent from the free throw line while averaging 19.7 minutes on the court.

Additionally, Williams led the entire tournament field with eight blocked shots while adding five assists and four steals. He hit double-digit scoring during all three games in Southern California and collected his first career double-double by setting career highs in both points (13) and rebounds (10) in the Aggies' come-frombehind victory over the Hokies during the Wooden semifinals.

### Texas A&M Germany-Bound for 2017 State Farm Armed Forces Classic

In a move that honors Texas A&M University's strong traditions and connection with the United States military, the Aggie men's basketball team has been selected to take part in the 2017 State Farm Armed Forces Classic, facing West Virginia on Nov. 10, 2017, at Ramstein Air Base in Germany.



The Armed Forces Classic - a series of Division I men's college basketball games that are televised from United States military bases around Veteran's Day as a morale event for service members - is scheduled to continue for the foreseeable future. The Armed Forces Classic is owned and operated by ESPN Events, a division of ESPN.

UPCOMING ARMED FORCES CLASSICS						
Date	Venue					
Nov 10, 2017	Ramstein Air Base, Germany					
Nov 9, 2018	Fort Bliss, Texas					
Nov 8, 2019	Joint Base Elmendorf-Richardson, Alaska					
Nov 13 2020	Marine Corns Base Camp Leieune N.C.					

### Reed Arena Success

- The Aggies are 10-4 this season on their home court this year (17-1 last year) and 235-81 (.744) all-time in 18 seasons at Reed Arena ... the Aggies were 41-41 in the first six years at Reed and are 194-40 since.
- In the last four seasons, Texas A&M is 58-12 (.829) on its home floor.
- A&M has won 104 of its last 124 home games against unranked opponents (42 of last 57 in league play).
- Texas A&M is 6-1 in non-conference games at Reed Arena this season and 142-14 (.910) all-time in nonconference games inside the facility, which hosted its first basketball game in the fall of 1998 ... a loss to Rice on Dec. 22, 2011, snapped A&M's 67-game non-conference home win streak at Reed Arena (which dated back to the start of the 2005-06 season) and 80-game regular-season, non-conference home win streak (which dated back to 2003), both school records.

HOME IMPROVEMENTS UNDER KENNEDY							
Season	Home Record	Winning %					
2011-12	11-7	.611					
2012-13	12-6	.667					
2013-14	17-3	.850					
2014-15	14-4	.778					
2015-16	17-1	.944					
2016-17	10-4	.714					
Totals	81-25	.779					

### Rebuilding the Roster Means Youthful Aggies

· Among all schools in high-major conferences, Texas A&M is only one of four schools nationally to lose three all-conference players from last season (excludes honorable mention selections).

Arizona [Pac-12] - Ryan Anderson (1st Team), Kaleb Tarczewski (2<sup>nd</sup> Team) & Gabe York (2<sup>nd</sup> Team)

Michigan State [Big 10] - Denzel Valentine (1st Team), Bryn Forbes (2<sup>nd</sup> Team), Matt Costello (3<sup>rd</sup> Team)

Oklahoma [Big 12] - Buddy Hield (1st Team), Isaiah Cousins (3rd Team), Ryan Spangler (3rd Team)

Texas A&M [SEC] - Jalen Jones (1st Team), Alex Caruso (2nd Team) &

#### **BREAKDOWN BY CLASS** Class **Points** Pct. Seniors 255 13.6 **Juniors** 215 11.4 **Sophomores** 1.041 55.4

368

19.6

Freshmen

**A&M SCORING** 

Danuel House (2<sup>nd</sup> Team)

teams), according to kenpom.com.

• By comparison, the 2015-16 Aggies ranked 143rd at 1.82 years' experience per player.

• Texas A&M averages 1.30 years of experience per player, the 294th most in all of college basketball (351

### Career Stats - Texas A&M vs. Arkansas

Nine Aggies have faced off vs. the Razorback during their collegiate career, led by Tavario Miller who have each played five games against Arkansas.

							Chris Collins											
			Total		3-Point		F-Throws		Rebou	ınds	-						1	Scoring
Season 2016-17	gp-gs 1-1	min/avg 18/18.0	fg-fga 0-2	.000	fg-fga 0-2	.000	ft-fta pc	off 0	def 2	tot 2	avg 2.0	pf 5	fo 1	ast 3	to 1	blk 0	stl	pts avg 0 0.0
TOTAL	1-1	18/18.0	0-2	.000	0-2	.000	0-0 .000		2	2	2.0	5	1	3	1	0	2	0 0.0
							Tyler Davis											
			Total	1	3-Point	ī	F-Throws		Rebou	inds	1						- 1	Scoring
Season	gp-gs	min/avg	fg-fga	pct	fg-fga	pct	ft-fta pc	off	def	tot	avg	pf	fo	ast	to	blk	stl	pts avg
2015-16 2016-17	2-2 1-1	45/22.5 28/28.0	3-9 4-5	.333	0-0 0-0	.000	12-19 .632 6-6 1.000		7 6	14 7	7.0 7.0	7	0	2	3 2	2	2	18 9.0 14 14.0
TOTAL	3-3	73/24.3	7-14	.500	0-0	.000	18-25 .720		13	21	7.0	10	0	5	5	2	2	32 10.7
							Admon Gilde	ſ										
			Total	- 1	3-Point		F-Throws		Rebou	ınds							- 1	Scoring
Season 2015-16	gp-gs <b>2-0</b>	min/avg 40/20.0	fg-fga 4-7	pct .571	fg-fga 3-5	pct .600	ft-fta pc	off 0	def 5	tot 5	avg 2.5	pf 6	fo 0	ast 2	to 3	blk 0	stl 0	pts avg 13 6.5
2016-17	1-1	39/39.0	5-9	.556	4-6	.667	2-2 1.000	0	Ō	0	0.0	3	0	3	3	Ö	2	16 16.0
TOTAL	3-1	79/26.3	9-16	.563	7-11	.636	4-4 1.000	0	5	5	1.7	9	0	5	6	0	2	29 9.7
							JC Hampton											
		. ,	Total		3-Point		F-Throws		Rebou				,					Scoring
Season 2016-17	gp-gs 1-0	min/avg 21/21.0	fg-fga 2-7	.286	fg-fga 1-4	.250	ft-fta pc 1-1 1.000	off 0	def 2	tot 2	2.0	pf 1	fo 0	ast 1	to 0	blk 0	2	pts avg 6 6.0
TOTAL	1-0	21/21.0	2-7	.286	1-4	.250	1-1 1.000		2	2	2.0	1	0	1	0	0	2	6 6.0
							DJ Hogg											
			Total	- 1	3-Point		F-Throws		Rebou	ınds								Scoring
Season 2015-16	gp-gs <b>2-0</b>	min/avg 32/16.0	fg-fga 4-14	pct .286	fg-fga 1-8	pct .125	ft-fta pc 1-2 .500	off 2	def 2	tot 4	avg 2.0	pf 2	fo 0	ast 1	to 0	blk 0	stl 2	pts avg 10 5.0
2016-17	1-1	38/38.0	2-12	.167	1-6	.167	5-6 .833	2	3	5	5.0	0	0	3	0	0	0	10 10.0
TOTAL	3-1	70/23.3	6-26	.231	2-14	.143	6-8 .750	'	5	9	3.0	2	0	4	0	0	2	20 6.7
							Tavario Mille											
6			Total		3-Point		F-Throws	- 66	Rebou			-6	-			EII.	-41	Scoring
Season 2013-14	gp-gs 1-0	min/avg 2/2.0	fg-fga 0-0	.000	fg-fga 0-0	.000	ft-fta pc 0-0 .000	off 1	def 0	tot 1	avg 1.0	pf 0	fo 0	ast 0	to 0	blk 0	0	pts avg 0 0.0
2014-15 2015-16	1-0 2-0	5/5.0 20/10.0	0-0 2-5	.000 .400	0-0 0-0	.000	0-0 .000 2-2 1.000		0 6	0 8	0.0 4.0	2 8	0	0	2	0	0	0 0.0 6 3.0
2016-17	1-0	3/3.0	0-0	.000	0-0	.000	0-0 .000	0	0	0	0.0	1	0	0	0	0	0	0 0.0
TOTAL	5-0	30/6.0	2-5	.400	0-0	.000	2-2 1.000	ر ا ——	6		1.8	11		U	4	'	1	6 1.2
							Caleb Smith	1										
Season	ap-as	min/ava	Total fg-fga	pct	3-Point fg-fga	pct	F-Throws ft-fta pc	off	Rebou def	inds tot	avo	nf	fo	ast	to	blk	stl	Scoring pts avq
2016-17	1-0	3/3.0	0-1	.000	0-0	.000	0-0 .000	0	0	0	0.0	0	0	0	0	0	0	0 0.0
TOTAL	1-0	3/3.0	0-1	.000	0-0	.000	0-0 .000	0	0	0	0.0	0	0	0	0	0	0	0 0.0
						Tor	nny Trocha-Mo	relos										
			Total		3-Point		F-Throws		Rebou									Scoring
Season 2014-15	gp-gs 1-0	min/avg 10/10.0	fg-fga 0-2	.000	fg-fga 0-0	.000	ft-fta pc 0-0 .000	off 1	def 1	tot 2	avg 2.0	pf 2	fo 0	ast 0	to 0	blk 0	stl 0	pts avg 0 0.0
2015-16	2-0	37/18.5	5-12	.417	0-1	.000	1-2 .500	5	7	12	6.0	4	0	1	0	1	1	11 5.5
2016-17 TOTAL	1-0 4-0	22/22.0 69/17.3	2-5 7-19	.400 .368	0-1 0-2	.000	1-2 .500 2-4 .500		3 11	4 18	4.0 4.5	3 9	0	0 1	3	2	1	5 5.0 16 4.0
							Robert William	is										
		1	Total		3-Point	ī	F-Throws		Rebou	inds	1						1	Scoring
Season	gp-gs	min/avg	fg-fga	pct	fg-fga	pct	ft-fta pc	off	def	tot	avg	pf	fo	ast	to	blk	stl	pts avg
2016-17 TOTAL	1-1 1-1	28/28.0 28/28.0	4-9 4-9	.444 .444	0-1 0-1	.000	1-2 .500 1-2 .500		7 7	10 10	10.0 10.0	3	0	1	3	2	1	9 9.0 9 9.0
TOTAL	1-1	28/28.0	4-9	.444	0-1	.000	1-2 .500	3	7	10	10.0	3	0	1	3	2	1	9 9.0

### REED ARENA ATTENDANCE RECORDS

1.	13,888	vs. LSU	1/9/16
2.	13,717	vs. Texas	2/27/10
3.	13,657	vs. Kansas	2/15/10
4.	13,648	vs. Texas Tech	1/30/10
5.	13,584	vs. Oklahoma State	2/16/08
6.	13,555	vs. Texas	1/30/08
7.	13,300	vs. Texas	1/31/11
8.	13,203	vs. Missouri	3/3/07
9.	13,196	vs. Texas	2/5/07
10.	13,187	vs. Oklahoma State	1/20/07
11.	13,176	vs. Texas	3/1/06
12.	13,158	vs. Oklahoma	2/2/08
13.	13,151	vs. St. Joseph's (NIT)	
14.	13,136	vs. Texas Tech	
15.	13,051	vs. Baylor	
16.	13,048	vs. Oklahoma	
17.	13,021	vs. Baylor	2/6/10
18.	13,016	vs. Oklahoma State	
19.	13,007	vs. Missouri	3/7/09

### **Top 10 Season Average Records**

_			_	
	Average	Year	Games	Record
1.	10,343	2007-08	20	16-4
2.	9,889	2009-10	16	15-1
3.	9,812	2006-07	19	18-1
4.	9,438	2008-09	18	16-2
5.	9,000	2010-11	17	15-2
6.	8,956	2015-16	18	17-1
7.	8,148	2004-05	20	17-3
8.	7,962	2005-06	18	16-2
	7,957	2016-17	14	10-4
9.	7,383	2011-12	18	11-7
10.	7,107	2014-15	17	14-4

### **Record by Year**

TOTAL	005 04 (744)
2016-17	10-4
2015-16	
2014-15	14-4
2013-14	17-3
2012-13	12-6
2011-12	11-7
2010-11	
2009-10	
2008-09	
2007-08	16-4
2006-07	18-1
2005-06	16-2
2004-05	17-3
2003-04	5-9
2002-03	10-4
2001-02	5-9
2000-01	7-7
1999-00	5-7
1998-99	9-5

### **CAREER DOUBLE-DOUBLES**

### **TYLER DAVIS**

#### Season (4) / Career (6)

- 11/11/16 vs NW State (16 points / 10 rebounds)
- 11/25/16 vs Virginia Tech (12 points / 10 rebounds)
- 12/17/16 vs Arizona (21 points / 10 rebounds)
- 1/28/17 at West Virginia (19 points / 18 rebounds)
- 1/16/16 vs SE Louisiana (18 points / 12 rebounds)
- 1/20/16 vs Kentucky (15 points / 12 rebounds)

#### D.J. HOGG

### Season (1) / Career (1)

• 11/25/16 vs Virginia Tech (17 points / 10 rebounds)

#### **TONNY TROCHA-MORELOS**

### Season (0) / Career (1)

• 1/2/16 vs Arkansas (10 points / 10 rebounds)

### **ROBERT WILLIAMS**

#### Season (8) / Career (8)

- 11/25/16 vs Virginia Tech (13 points / 10 rebounds)
- 12/21/16 vs Saint Francis (10 points / 10 rebounds)
- 1/7/17 at South Carolina (12 points / 14 rebounds)
- 1/21/17 vs Georgia (18 points / 12 rebounds)
- 1/25/17 at Ole Miss (15 points / 14 rebounds)
- 2/8/17 vs Missouri (18 points / 16 rebounds)
- 2/11/17 at Florida (18 points / 12 rebounds)
- 2/16/17 at Vanderbilt (13 points / 13 rebounds)

### **HONORS & AWARDS THIS SEASON**



TYLER DAVIS

- SEC Player of the Week (12/12)
- 1st Preseason All-SEC (Media & Coaches)
- Naismith Trophy Preseason Watch List
- Kareem Abdul-Jabbar Center of the Year Award Watch List



**ROBERT WILLIAMS** 

- SEC Freshman of the Week (11/28)
- Co-SEC Freshman of the Week (2/13)
- SEC Freshman of the Week (2/20)

### **Texas A&M Announces Nationally-Ranked Signing Class**

The Texas A&M men's basketball program continues to draw some of the top talent from the Lone Star State to Aggieland as head coach Billy Kennedy has announced the signing of four outstanding student-athletes to National Letters of Intent.

The Aggies' 2017 class is ranked as high as 14th nationally by 247Sports and Scout.com

2017 TEXA	S A&M	I RECRU	JITING (	CLASS (AS OF 11/16)
<u>Name</u>	Pos.	Ht.	Wt.	<u>Hometown</u>
Jay Jay Chandler	G	6-4	175	Katy, Texas
Savion Flagg	G/F	6-7	200	Alvin, Texas
Isiah Jasey	С	6-9	220	Killeen, Texas
T.J. Starks	G	6-2	185	Lancaster, Texas

### **JAY JAY CHANDLER**

G • Katy, Texas (Cinco Ranch HS)

4-Star Prospect (247 Sports, ESPN, Rivals, Scout)

ESPN - No. 8 Prospect in TX

A consensus four-star prospect, Chandler is regarded as the eighth-best recruit in the state of Texas by ESPN. The 6-foot-4 guard was named Class 6A All-State by the Texas Association of Basketball Coaches after leading the Cougars in scoring at 19.4 points per contest as a junior. He also averaged 7.2 rebounds, 3.5 assists and 2.5 steals per game while shooting 49 percent from the field last season.

#### **SAVION FLAGG**

G/F • 6-7 • Alvin, Texas (Alvin HS)

4-Star Prospect (247 Sports, ESPN, Rivals, Scout)

ESPN - No. 3 Prospect in TX (73rd overall)

A member of ESPN's elite Top 100 list, Flagg is regarded as a consensus four-start prospect who is rated as the fourth best prospect in the state of Texas by ESPN as well as the 73<sup>rd</sup> overall prospect nationally. Additionally, he is regarded as the 55<sup>th</sup> recruit nationally by Scout and No. 57 by Rivals.

#### T.J. STARKS

G • 6-2 • Lancaster, Texas (Lancaster HS)

4-Star Prospect (247 Sports, Rivals, Scout)

247 Sports - No. 8 Prospect in TX (97th overall)

Described as an attacking, offensive-minded point guard, Starks is regarded as a four-star prospect by 247 Sports, Rivals and Scout with Scout regarding him as the top point guard prospect in the state of Texas.

#### **ISIAH JASEY**

F/C • 6-9 Killeen, Texas (Sunrise Christian [Wichita, Kan.])

4-Star Prospect (ESPN)

3-Star Prospect (247 Sports, Rivals, Scout)

ESPN - No. 7 Prospect in TX

Jasey is regarded as a four-star recruit by ESPN, which slots him as the eighth-best prospect in the Lone Star State. The 6-foot-9 center is considered an immediate impact player on the defensive end with his ability to rebound and block shots.

### THE LAST TIME

Texas A&M	
	100 vs Southeastern Louisiana, 11/16/15
	68.9% vs Auburn, 2/18/17
	d25.9% at Florida, 2/1/14
Shot 50 Percent From 3-Point Range	(more than 10 attempts)64.3% vs Auburn, 2/18/17
	0-for-13 vs Hartford, 1/3/15
	50 vs UNI, 3/20/16
	11 vs LSU, 1/11/17
	gures5 vs Auburn, 2/18/17
	tures
	Admon Gilder (22) & Tyler Davis (20) at Ole Miss, 1/25/17
	77 (OT) On a put-back by Tyler Davis vs Kentucky, 2/20/16
a Texas A&M Player	
Had a Double Double	Robert Williams at Vanderbilt, 2/16/17
	Bernard King (20 pts/10 reb/10 ast) vs Texas Tech, 1/9/02
	32, Danuel House vs Kentucky, 3/13/16
	6, Admon Gilder vs Missouri, 2/8/17
	21, Vernon Smith and Rynn Wright vs UNLV, 12/15/78
	23, Danuel House at Kentucky, 3/13/16
•	13, Danuel House vs Mississippi State, 1/13/13
an Opposing Team	100 (100-58) by Kentucky, 1/3/17
	d
	47 by Baylor, 1/23/08
Had 10 Blocked Shots	12 by Arkansas, 2/24/15
	37 by Alcorn State, 11/12/10
an Opposing Player	Royce White of Iowa State (10 pts./18 reb./10 ast.), 1/7/12
Soared 40 Doints	
	5, Terence Davis of Ole Miss, 1/25/17
	20, Eric Chenowith of Kansas, 1/14/98
	10, Janien Stokes of Tennessee, 2/23/13
	5, Keith Hornsby of LSU, 2/13/16
5 270010	

### **OVERTIME GAMES**

Overall Overtime Record	35-49 (0-0 This Season)
Home Overtime Record	13-18
Reed Arena Overtime Record	5-8
Road Overtime Record	21-30
Double Overtime Record	7-12
Triple Overtime Record	0-2
Triple Overtime Record	0-1
Five-Overtime Record	0-1
Postseason Overtime Record	1-3
Last OT Played (1 OT)vs UNI @NCAA 1st Rd [Oklahoma	a City] (W, 92-88, 5/20/16)
Last Double OT (2 OT) vs UNI @NCAA 1st Rd [Oklahoma	a City] (W, 92-88, 5/20/16)
Last Triple OT (4 OT)vs Tenne	ssee (L, 85-93, 2/23/13)

### **FREE-THROW PROFICIENCY**

Player	1+1	3-Pt.	Crunch (8 gms)
Byers	0-0	0-0	0-0
Carlton	0-1	0-0	0-0
Collins	0-1	0-0	0-0
Davis	9-15	12-20	10-12
Eubanks	0-0	0-1	0-0
French	0-0	0-0	0-0
Gilder	2-5	4-7	4-7
Hampton	2-3	3-4	1-3
Hogg	2-6	3-4	4-5
Miller	3-3	1-5	0-0
Nugent	0-0	0-0	0-0
Smith	0-1	0-0	0-0
Trocha-Morelos	2-3	3-4	1-1
Vila	0-3	0-0	0-0
Williams	2-3	6-13	4-9
A&M	24-45 (.533)	32-58 (.552)	26-38 (.684)
Opponent	22-33 (.667)	30-34 (.882)	28-40 (.700)

KEY: 1+1, first free throw of one-and-one; 3-Pt., free throw to complete 3-point (or 4-point) play; Crunch, free throws in final two minutes of games within 10 points and in overtime.

### TEXAS A&M MISCELLANEOUS STATISTICS (SEASON / CAREER)

											vidual Game Lea	
Player	10+ Points	20+ Points	30+ Points	10+ Reb.	15+ Reb.	10+ Assists	Dunks	3-Pt. Plays	Double-Doubles	Points	Rebounds	Assists
Byers	-/-	- / -	-/-	- / -	-/-	-/-	-/-	- / -	- / -	- / -	-/-	-/-
Carlton	- / -	- / -	- / -	- / -	- / -	- / -	- / -	- / -	- / -	- / -	- / -	- / -
Collins	1 / 1	- / -	- / -	- / -	- / -	- / -	- / -	- / -	- / -	- / -	- / -	2/2
Davis	20 / 41	5 / 5	- / -	4 / 6	1 / 1	- / -	11 / 23	12 / 30	4 / 6	9 / 13	10 / 21	2/2
Eubanks	- / -	- / -	- / -	- / -	- / -	- / -	- / -	- / -	- / -	- / -	- / 1	- / -
French	- / -	- / -	- / -	- / -	- / -	- / -	- / -	- / -	- / -	- / -	- / -	- / -
Gilder	20 / 32	4 / 4	- / -	- / -	- / -	- / -	7 / 10	4 / 9	- / -	9 / 9	2 / 2	16 / 19
Hampton	6 / 67	2 / 19	- / 1	- / -	- / -	- / 1	- / -	3 / 3	- / 1	1 / 1	- / -	2/2
Hogg	14 / 21	3 / 4	- / -	1 / 1	- / -	- / -	7 / 13	3 / 4	1 / 1	6/8	4 / 8	9 / 9
Miller	- / 2	- / -	- / -	- / 1	- / -	- / -	7 / 23	1 / 2	- / -	- / 1	2 / 5	- / -
Nugent	- / -	- / -	- / -	- / -	- / -	- / -	- / -	- / -	- / -	- / -	- / -	- / -
Smith	- / -	- / -	- / -	- / -	- / -	- / -	- / -	- / -	- / -	- / -	- / -	- / -
Trocha-Morelos	9 / 19	- / -	- / -	2 / 3	- / -	- / -	10 / 28	3 / 9	- / 1	2 / 4	5 / 8	4 / 7
Vila	- / -	- / -	- / -	- / -	- / -	- / -	- / -	- / -	- / -	- / -	- / -	- / -
Williams	18 / 18	- / -	- / -	9 / 9	1 / 1	- / -	48 / 48	6/6	7 / 7	2 / 2	12 / 12	1 / 1

### **RESULTS AND LEADERS**

RECORD	<u>OVERALL</u>	<b>HOME</b>	<u>AWAY</u>	<b>NEUTRAL</b>
ALL GAMES	14-12	10-4	2-6	2-2
CONFERENCE	6-8	4-3	2-5	0-0
NON-CONFERENCE	8-4	6-1	0-1	2-2

DATE	<u>OPPONENT</u>	RESULT	SCORE	ATT.	HIGH POINTS	HIGH REBOUNDS	HIGH ASSISTS
NOV. 11	NORTHWESTERN STATE	W	72-44	7,539	Davis-16	Davis-10	Gilder-5
NOV. 14	AMERICAN	W	76-53	6,043	Davis-17	Hogg-9	Gilder-5
NOV. 18	SOUTHERN CALIFORNIA	L	65-63	8,749	Hogg-17	Davis-8	Gilder, Hampton-4
Nov. 24 †	vs. CSUN	W	95-73	3,816	Hogg-17	Gilder, Miller, Williams-7	Gilder-5
Nov. 25 †	vs. Virginia Tech	W	68-65	5,163	Hogg-17	Davis, Hogg, Williams-10	Gilder-7
Nov. 27 †	vs. #14 UCLA	L	74-67	4,221	Gilder-17	Trocha-Morelos-9	Hogg, Williams-4
DEC. 5	TAMU-CORPUS CHRISTI	W	86-69	6,275	Davis-25	Davis-8	Hogg-9
DEC. 7	DENVER	W	80-58	6,306	Hampton-21	Davis-8	Gilder-5
DEC. 10	SOUTH CAROLINA STATE	W	83-76	6,934	Davis-22	Davis-8	Gilder, Hogg-4
Dec. 17	vs. #19 Arizona	L	67-63	8,777	Davis-23	Davis, Trocha-Morelos-10	Trocha-Morelos-6
DEC. 21	ST. FRANCIS	W	81-58	9,207	Hogg-15	Williams-10	Hogg-5
DEC. 29 *	TENNESSEE	L	73-63	9,199	Hogg-21	Trocha-Morelos-12	Gilder, Hampton-3
Jan. 3 *	at #4 Kentucky	L	100-58	23,455	Davis, Gilder-13	Gilder-6	Five players-2
Jan. 7 *	at South Carolina	L	79-68	14,249	Hogg-25	Williams-14	Gilder-4
JAN. 11 *	LSU	W	92-62	8,033	Gilder, Trocha-Mirelos-14	Hogg, Miller-7	Collins-8
Jan. 14 *	at Mississippi State	L	67-59	8,588	Davis-16	Hogg, Trocha-Morelos-8	Trocha-Morelos-4
JAN. 17 *	ARKANSAS	L	62-60	9,474	Gilder-16	Williams-10	Four players-3
JAN. 21 *	GEORGIA	W	63-62	8,117	Williams-18	Williams-12	Gilder-4
Jan. 25 *	at Ole Miss	W	80-76	7,055	Gilder-22	Williams-14	Gilder-7
Jan. 28 !	at #18 West Virginia	L	81-77	12,836	Golder-24	Davis-18	Gilder-7
JAN. 31 *	VANDERBILT	L	68-54	7,508	Davis-18	Davis, Trocha-Morelos, Williams-6	Gilder-4
Feb. 4 *	at LSU	W	85-73	7,059	Gilder-20	Davis-7	Gilder, Hogg-5
FEB. 8 *	MISSOURI	W	76-73	8,632	Gilder-22	Williams-16	Hogg-6
Feb. 11 *	at #17 Florida	L	71-62	10,732	Williams-18	Williams-12	Hogg-4
Feb. 16 *	at Vanderbilt	L	72-67	8,976	Davis-25	Williams-13	Gilder-5
FEB. 18 *	AUBURN	W	81-62	9,377	Gilder-17	Williams-9	Gilder-5
Feb 22 *	at Arkansas						

Feb. 22 \* at Arkansas

Feb. 25 \* ALABAMA Feb. 28 \* at Missouri

MAR 4 \* KENTUCKY

† - Wooden Legacy (Fullerton/Anaheim, Calif.); \* - SEC Conference Game; ! - SEC Tournament (Nashville, Tenn.)

ATTENDANCE	GAME	TOTALS	AVG/GAME
HOME	14	111,393	7,957
SEC HOME	7	60,340	8,620
AWAY	8	92,950	11,619
NEUTRAL	4	21,977	5,494
OVERALL	26	226,330	8,705

Margin	1	2	3	4	5	6	7	8	9	10	11	12	13	14	15	16	17	18	19	20	21	22	23	24	25	25+	30+	35+
Victory	1	1	1	1	-	-	1	-	-	-	-	1	-	-	-	-	1	-	1	-	-	2	2	-	-	1	1	-
Defeat	-	2	-	2	1	-	1	1	1	1	1	-	-	1	-	-	-	-	-	-	-	-	-	-	-	-	-	1

Largest Home Win:

30 (Texas A&M 92, LSU 62)

**Largest Home Loss:** 

14 (Vanderbilt 68, Texas A&M 54)

Largest Road/Neutral Win:

22 (Texas A&M 95, CSUN 73)

Largest Road/Neutral Loss:

42 (UK 100, Texas A&M 58)

### **2016-17 SEASON STATISTICS - ALL GAMES**

RECORD:	OVERALL	HOME	AWAY	NEUTRAL
ALL GAMES	14-12	10-4	2-6	2-2
CONFERENCE	6-8	4-3	2-5	0-0
NON-CONFERENCE	8-4	6-1	0-1	2-2

					Total		3-Poir	nt	F-Thro	W		Rebou	ınds									
##	Player	gp-gs	min	avg	fg-fga	fg%	3fg-fga	3fg%	ft-fta	ft%	off	def	tot	avg	pf	dq	а	to	blk	stl	pts	avg
34	Tyler Davis	26-26	658	25.3	140-226	.619	0-1	.000	87-128	.680	79	101	180	6.9	71	1	39	72	24	13	367	14.1
03	Admon Gilder	26-25	884	34.0	122-270	.452	51-121	.421	63-86	.733	26	77	103	4.0	57	1	103	69	9	55	358	13.8
01	DJ Hogg	22-18	652	29.6	97-244	.398	44-120	.367	25-44	.568	29	83	112	5.1	46	1	75	59	21	21	263	12.0
44	Robert Williams	26-13	639	24.6	128-228	.561	0-13	.000	48-78	.615	77	123	200	7.7	48	1	36	46	69	17	304	11.7
10	Tonny Trocha-Morelos	26-22	673	25.9	84-203	.414	18-72	.250	29-44	.659	43	87	130	5.0	49	1	49	33	20	22	215	8.3
05	JC Hampton	26-17	626	24.1	51-121	.421	36-82	.439	34-44	.773	3	47	50	1.9	49	0	50	29	0	12	172	6.6
42	Tavario Miller	26-1	275	10.6	32-67	.478	0-1	.000	19-37	.514	29	44	73	2.8	38	0	6	15	3	4	83	3.2
02	Eric Vila	17-0	194	11.4	12-43	.279	4-19	.211	9-15	.600	3	30	33	1.9	12	0	16	11	0	9	37	2.2
23	Caleb Smith	13-0	99	7.6	9-21	.429	2-7	.286	3-5	.600	1	11	12	0.9	7	0	7	3	0	3	23	1.8
12	Chris Collins	23-8	347	15.1	13-41	.317	8-31	.258	3-7	.429	2	25	27	1.2	35	1	37	21	2	6	37	1.6
11	Mark French	3-0	4	1.3	1-3	.333	1-2	.500	1-2	.500	0	0	0	0.0	1	0	0	1	0	0	4	1.3
00	Kobie Eubanks	12-0	88	7.3	6-21	.286	2-17	.118	0-3	.000	4	7	11	0.9	5	0	2	4	1	0	14	1.2
33	Chase Carlton	8-0	56	7.0	1-4	.250	0-2	.000	0-1	.000	0	4	4	0.5	12	0	6	3	0	1	2	0.3
22	Frank Byers	3-0	3	1.0	0-0	.000	0-0	.000	0-0	.000	0	1	1	0.3	0	0	1	1	0	0	0	0.0
20	Kyle Nugent	2-0	2	1.0	0-0	.000	0-0	.000	0-0	.000	0	0	0	0.0	0	0	0	0	0	0	0	0.0
	Team										43	27	70					5				
	Total	26	5200		696-1492	.466	166-488	.340	321-494	.650	339	667	1006	38.7	430	6	427	372	149	163	1879	72.3
	Opponents	26	5200		626-1533	.408	214-588	.364	317-433	.732	296	562	858	33.0	456	12	367	317	86	172	1783	68.6

### **2016-17 SEASON STATISTICS - SEC GAMES ONLY**

					Total		3-Poir	nt	F-Thro	W		Rebou	ınds									
##	Player	gp-gs	min	avg	fg-fga	fg%	3fg-fga	3fg%	ft-fta	ft%	off	def	tot	avg	pf	dq	а	to	blk	stl	pts	avg
03	Admon Gilder	14-13	495	35.4	64-148	.432	31-68	.456	39-53	.736	15	40	55	3.9	27	1	46	37	3	31	198	14.1
34	Tyler Davis	14-14	364	26.0	72-119	.605	0-0	.000	38-50	.760	27	51	78	5.6	42	1	21	45	6	6	182	13.0
44	Robert Williams	14-12	379	27.1	75-139	.540	0-9	.000	26-50	.520	50	79	129	9.2	31	1	18	32	39	10	176	12.6
01	DJ Hogg	11-7	332	30.2	44-121	.364	18-53	.340	19-30	.633	14	44	58	5.3	23	1	33	37	8	11	125	11.4
10	Tonny Trocha-Morelos	14-10	383	27.4	45-116	.388	9-43	.209	14-21	.667	22	48	70	5.0	32	0	28	24	15	17	113	8.1
05	JC Hampton	14-6	328	23.4	24-61	.393	18-42	.429	20-27	.741	1	25	26	1.9	24	0	26	16	0	9	86	6.1
11	Mark French	1-0	1	1.0	1-1	1.000	1-1	1.000	1-2	.500	0	0	0	0.0	0	0	0	0	0	0	4	4.0
42	Tavario Miller	14-1	128	9.1	12-27	.444	0-1	.000	8-14	.571	13	23	36	2.6	22	0	2	8	2	2	32	2.3
12	Chris Collins	13-7	250	19.2	10-28	.357	7-21	.333	2-4	.500	1	18	19	1.5	26	1	28	11	1	4	29	2.2
00	Kobie Eubanks	5-0	56	11.2	4-8	.500	2-6	.333	0-0	.000	2	5	7	1.4	3	0	1	3	0	0	10	2.0
23	Caleb Smith	6-0	30	5.0	3-7	.429	1-3	.333	0-0	.000	0	2	2	0.3	1	0	3	1	0	1	7	1.2
33	Chase Carlton	3-0	11	3.7	1-2	.500	0-1	.000	0-0	.000	0	1	1	0.3	2	0	1	0	0	0	2	0.7
02	Eric Vila	6-0	42	7.0	1-7	.143	0-3	.000	2-2	1.000	1	7	8	1.3	2	0	3	3	0	0	4	0.7
22	Frank Byers	1-0	1	1.0	0-0	.000	0-0	.000	0-0	.000	0	0	0	0.0	0	0	1	1	0	0	0	0.0
	Team										22	14	36					5				
	Total	14	2800		356-784	.454	87-251	.347	169-253	.668	168	357	525	37.5	235	5	211	223	74	91	968	69.1
	Opponents	14	2800		348-819	.425	115-314	.366	189-248	.762	140	306	446	31.9	245	4	204	165	49	100	1000	71.4

### **TEXAS A&M / OPPONENT GAME-BY-GAME STATS**

		_ TOT/	.,	3-РТ	nc			REBOUN	ne							
Date	Texas A&M/Opponent	FG-FGA	Pct	3FG-FGA	Pct	FT-FTA	Pct	Off-Def-Tot	Avg	PF	A	TO	Blk	Stl	Pts	Avg
N 11	Texas A&M	28-61	.459	5-24	.208	11-22	.500	19-27-46	46.0	19	19	12	9	7	72	72.0
14 11	Northwestern State	12-43	.279	5-13	.385	15-24	.625	9-20-29	29.0	21	8	18	1	7	44	44.0
N 14	Texas A&M	30-56	.536	6-14	.429	10-13	.769	9-26-35	40.5	15	<u></u>	14	6	5	76	74.0
	Northwestern State	21-60	.350	7-25	.280	4-7	.571	14-19-33	31.0	15	12	16	1	5	53	48.5
N 18	Texas A&M	24-63	.381	6-23	.261	9-16	.563	15-29-44	41.7	16	13	12	6	7	63	70.3
	USC	24-67	.358	5-26	.192	12-15	.800	17-30-47	36.3	15	10	11	5	6	65	54.0
N 24	Texas A&M	34-64	.531	8-19	.421	19-27	.704	17-29-46	42.8	21	21	12	8	9	95	76.5
	CSUN	24-64	.375	8-21	.381	17-24	.708	14-17-31	35.0	21	15	13	4	7	73	58.8
N 25	Texas A&M	30-65	.462	5-19	.263	3-8	.375	15-34-49	44.0	13	17	13	5	4	68	74.8
	Virginia Tech	22-60	.367	11-28	.393	10-13	.769	6-24-30	34.0	13	12	7	2	4	65	60.0
N 27	Texas A&M	26-65	.400	7-22	.318	8-15	.533	13-23-36	42.7	12	15	12	3	9	67	73.5
	#14 UCLA	28-59	.475	12-26	.462	6-13	.462	11-31-42	35.3	14	19	15	8	6	74	62.3
D 5	Texas A&M	31-57	.544	8-20	.400	16-24	.667	10-21-31	41.0	15	21	10	7	7	86	75.3
	A&M-Corpus Christi	28-68	.412	7-20	.350	6-6	1.000	19-20-39	35.9	21	13	16	4	3	69	63.3
D 7	Texas A&M	28-56	.500	7-26	.269	17-24	.708	12-26-38	40.6	16	20	4	8	4	80	75.9
	Denver	19-54	.352	10-26	.385	10-15	.667	12-20-32	35.4	21	13	9	1	3	58	62.6
D 10	Texas A&M	28-51	.549	4-20	.200	23-37	.622	14-22-36	40.1	14	19	8	5	3	83	76.7
	South Carolina State	28-64	.438	12-23	.522	8-11	.727	14-18-32	35.0	26	16	8	3	6	76	64.1
D 17	Texas A&M	25-56	.446	3-10	.300	10-17	.588	15-22-37	39.8	20	18	14	3	5	63	75.3
	#19 Arizona	22-55	.400	3-15	.200	20-24	.833	13-22-35	35.0	16	14	9	4	10	67	64.4
D 21	Texas A&M	29-57	.509	10-19	.526	13-20	.650	17-25-42	40.0	14	21	15	8	6	81	75.8
	Saint Francis	21-55	.382	8-25	.320	8-10	.800	10-16-26	34.2	15	12	16	0	4	58	63.8
D 29	Texas A&M	21-61	.344	5-17	.294	16-24	.667	18-26-44	40.3	18	10	16	2	3	63	74.8
	Tennessee	23-58	.397	7-26	.269	20-25	.800	9-28-37	34.4	23	16	10	9	5	73	64.6
J 3	Texas A&M	21-47	.447	6-13	.462	10-17	.588	9-19-28	39.4	23	12	25	7	2	58	73.5
	#4 Kentucky	33-63	.524	13-25	.520	21-26	.808	13-17-30	34.1	16	16	9	3	10	100	67.3
J7	Texas A&M	27-51	.529	11-19	.579	3-5	.600	12-25-37	39.2	15	16	25	4	3	68	73.1
	South Carolina	28-70	.400	9-25	.360	14-17	.824	17-13-30	33.8	10	14	6	2	11	79	68.1
J 11	Texas A&M	34-60	.567	6-21	.286	18-24	.750	10-37-47	39.7	17	24	15	11	8	92	74.3
1 1 1	LSU Texas A&M	25-68 23-52	.368	3-14	.214	9-18 12-20	.500	12-20-32	33.7	22	14 10	12 22	<u>0</u> 3	7 5	62 59	67.7 73.4
J 14		23-52 19-44	.442	1-14	.071		.600	15-23-38	39.6	19		13	5			
J 17	Mississippi State Texas A&M	19-44	.432	5-18 6-20	.278	24-30 16-19	.800 .842	4-19-23 7-25-32	33.0 39.2	21 19	11 14	12	4	11 8	67 60	67.7 72.6
J 17	Arkansas	21-52	.404	7-16	.438	13-19	.619	11-25-36	33.2=	19	12	13	6	8	62	67.4
J 21	Texas A&M	21-52	.362	7-10	.368	14-27	.519	17-21-38	39.1	18	14	11	4	11	63	72.1
, 21	Georgia	22-52	.423	6-11	.545	12-14	.857	10-28-38	33.4	24	15	17	3	5	62	67.1
J 25	Texas A&M	29-57	.509	7-18	.389	15-22	.682	16-23-39	39.1	15	19	15	4	10	80	72.5
, _0	Ole Miss	27-55	.491	11-25	.440	11-17	.647	7-16-23	32.9	18	17	13	2	5	76	67.5
J 28	Texas A&M	27-57	.474	10-21	.476	13-18	.722	15-26-41	39.2	20	15	23	7	6	77	72.7
,	#18 West Virginia	29-65	.446	11-26	.423	12-23	.522	17-19-36	33.0	13	19	14	4	11	81	68.2
J 31	Texas A&M	21-53	.396	5-18	.278	7-11	.636	8-22-30	38.8	8	12	12	3	3	54	71.8
•	Vanderbilt	28-59	.475	9-27	.333	3-3	1.000	9-26-35	33.1	9	16	11	2	3	68	68.2
F 4	Texas A&M	29-63	.460	8-21	.381	19-26	.731	13-21-34	38.5	13	18	8	6	9	85	72.4
	LSU	26-57	.456	8-18	.444	13-13	1.000	10-26-36	33.3	21	12	17	4	2	73	68.4
F 8	Texas A&M	29-59	.492	9-23	.391	9-14	.643	11-29-40	38.6	16	22	14	8	5	76	72.6
	Missouri	29-62	.468	8-22	.364	7-10	.700	7-21-28	33.0	15	20	9	3	8	73	68.6
F 11	Texas A&M	24-61	.393	4-18	.222	10-11	.909	13-27-40	38.7	21	9	20	6	11	62	72.1
	#17 Florida	22-56	.393	8-27	.296	19-25	.760	10-24-34	33.1	12	15	14	2	10	71	68.7
F 16	Texas A&M	27-67	.403	3-16	.188	10-15	.667	15-26-41	38.8	20	13	9	4	3	67	71.9
	Vanderbilt	22-56	.393	10-26	.385	18-22	.818	9-27-36	33.2	15	11	9	6	3	72	68.8
F 18	Texas A&M	31-45	.689	9-14	.643	10-18	.556	4-33-37	37.5	13	18	19	8	10	81	69.1
	Auburn	23-67	.343	11-34	.324	5-7	.714	12-16-28	31.9	20	15	12	2	12	62	71.4
TEXAS	A&M	696-1492	.466	166-488	.340	321-494	.650	339-667-1006	38.7	430	427	372	149	163	1879	72.3
OPPO	NENTS	626-1533	.408	214-588	.364	317-433	.732	296-562-858	33.0	456	367	317	86	172	1783	68.6

### **POINTS - REBOUNDS - ASSISTS**

				00	01	02	03	05	10	12
Opponent	Date	Score		EUBANKS,KO	HOGG,DJ	VILA,ERIC	GILDER,ADM	HAMPTON,JC	TROCHA-MOR	COLLINS,CH
NORTHWESTERN STATE	11/11/16	72-44	W	2-1-0	7-4-3	5-5-3	8-4-5	6-1-2	11-4-1	0-1-0
AMERICAN	11/14/16	76-53	W	0-2-0	12-9-4	8-3-2	9-5-5	7-2-1	0-1-0	DNP
USC	11/18/16	63-65	L	DNP	17-5-1	0-3-0	8-4-4	2-3-4	15-7-1	DNP
vs CSUN	11/24/16	95-73	W	0-0-0	25-3-3	6-4-2	17-7-5	9-2-1	9-2-2	2-1-0
vs Virginia Tech	11/25/16	68-65	W	DNP	17-10-4	3-0-1	14-3-7	0-4-1	7-5-0	0-1-0
vs UCLA A&M CORPUS CHRISTI	11/27/16 12/05/16	67-74 86-69	L	DNP DNP	8-6-4 7-3-9	0-0-0 4-0-0	17-5-3 17-2-6	3-1-2	11-9-1 13-1-2	0-0-0 6-2-0
DENVER	12/03/16	80-58	W	2-0-1	7-3-9 5-3-4	5-4-1	7-4-5	2-2-1 21-2-2	15-5-3	0-2-0
SOUTH CAROLINA STATE		83-76	W	0-0-0	15-6-4	0-4-0	16-6-4	3-2-3	9-5-2	0-1-1
vs Arizona	12/17/16	63-67	L	DNP	10-0-1	0-1-3	13-5-3	2-3-3	0-10-6	0-0-0
SAINT FRANCIS	12/21/16	81-58	w	0-1-0	15-5-5	2-1-1	10-1-4	10-1-3	9-6-2	0-1-2
TENNESSEE	12/29/16	63-73	L	DNP	21-5-2	DNP	14-5-3	11-3-3	3-12-1	DNP
at Kentucky	01/03/17	58-100	L	DNP	3-4-2	2-1-1	13-6-2	3-0-0	6-4-2	5-3-1
at South Carolina	01/07/17	68-79	L	0-1-1	25-6-3	DNP	6-7-4	5-0-3	6-0-1	3-0-2
LSU	01/11/17	92-62	W	2-0-0	10-7-2	0-3-2	14-2-3	9-3-3	14-6-1	12-4-8
at Mississippi State	01/14/17	59-67	L	0-0-0	13-8-3	0-1-0	6-1-0	0-1-0	9-8-4	0-2-3
ARKANSAS	01/17/17	60-62 63-62	L	DNP DNP	10-5-3 16-6-2	DNP 0-0-0	16-0-3 11-2-4	6-2-1 3-1-0	5-4-0 1-1-2	0-2-3 6-1-2
GEORGIA at Ole Miss	01/21/17 01/25/17	80-76	W	DNP	DNP	0-0-0	22-7-7	5-1-0 6-0-4	9-5-2	3-2-3
at West Virginia	01/28/17	77-81	L	0-0-0	DNP	DNP	24-2-6	21-1-1	3-5-1	0-1-4
VANDERBILT	01/31/17	54-68	L	0-0-0	2-3-1	DNP	11-3-2	5-2-1	9-6-4	0-0-0
at LSU	02/04/17	85-73	W	DNP	11-5-5	DNP	20-6-5	15-3-2	6-6-3	0-0-1
MISSOURI	02/08/17	76-73	W	DNP	8-4-6	DNP	22-3-3	2-1-5	16-3-1	0-0-1
at Florida	02/11/17	62-71	L	DNP	6-5-4	DNP	12-2-0	6-4-1	8-4-3	0-1-0
at Vanderbilt	02/16/17	67-72	L	DNP	DNP	DNP	14-8-5	3-2-1	10-5-2	0-2-1
AUBURN	02/18/17	81-62	W	8-6-0	DNP	2-3-0	17-3-5	12-4-2	11-6-2	0-2-3
				23	33	34	42	44		
Opponent	Date	Score		23 SMITH,CALE	33 CARLTON,CH	34 DAVIS,TYLE	42 MILLER,TAV	44 WILLIAMS,R	_	
NORTHWESTERN STATE	11/11/16	72-44	W	SMITH,CALE 6-1-0	CARLTON,CH 0-0-2	DAVIS,TYLE 16-10-2	MILLER,TAV 5-7-0	WILLIAMS,R 6-7-1	-	
NORTHWESTERN STATE AMERICAN	11/11/16 11/14/16	72-44 76-53	W	SMITH,CALE 6-1-0 6-1-1	0-0-2 0-1-0	DAVIS,TYLE 16-10-2 17-4-1	MILLER,TAV 5-7-0 7-3-1	WILLIAMS,R 6-7-1 10-2-2	<u>.</u>	
NORTHWESTERN STATE AMERICAN USC	11/11/16 11/14/16 11/18/16	72-44 76-53 63-65	W	6-1-0 6-1-1 0-1-0	0-0-2 0-1-0 DNP	16-10-2 17-4-1 8-8-3	5-7-0 7-3-1 2-0-0	6-7-1 10-2-2 11-7-0		
NORTHWESTERN STATE AMERICAN USC vs CSUN	11/11/16 11/14/16 11/18/16 11/24/16	72-44 76-53 63-65 95-73	W L W	6-1-0 6-1-1 0-1-0 0-5-2	0-0-2 0-1-0 DNP 0-1-3	16-10-2 17-4-1 8-8-3 8-4-3	5-7-0 7-3-1 2-0-0 8-7-0	WILLIAMS,R 6-7-1 10-2-2 11-7-0 11-7-0	- 	
NORTHWESTERN STATE AMERICAN USC vs CSUN vs Virginia Tech	11/11/16 11/14/16 11/18/16 11/24/16 11/25/16	72-44 76-53 63-65 95-73 68-65	W L W	6-1-0 6-1-1 0-1-0 0-5-2 0-1-0	0-0-2 0-1-0 DNP 0-1-3 DNP	16-10-2 17-4-1 8-8-3 8-4-3 12-10-3	5-7-0 7-3-1 2-0-0 8-7-0 2-3-0	WILLIAMS,R 6-7-1 10-2-2 11-7-0 11-7-0 13-10-1	-	
NORTHWESTERN STATE AMERICAN USC vs CSUN vs Virginia Tech vs UCLA	11/11/16 11/14/16 11/18/16 11/24/16 11/25/16 11/27/16	72-44 76-53 63-65 95-73 68-65 67-74	W L W W	6-1-0 6-1-1 0-1-0 0-5-2 0-1-0 DNP	0-0-2 0-1-0 DNP 0-1-3 DNP DNP	16-10-2 17-4-1 8-8-3 8-4-3 12-10-3 16-8-1	5-7-0 7-3-1 2-0-0 8-7-0 2-3-0 0-0-0	WILLIAMS,R 6-7-1 10-2-2 11-7-0 11-7-0 13-10-1 12-3-4	-   	
NORTHWESTERN STATE AMERICAN USC vs CSUN vs Virginia Tech	11/11/16 11/14/16 11/18/16 11/24/16 11/25/16 11/27/16 12/05/16	72-44 76-53 63-65 95-73 68-65 67-74 86-69	W L W	6-1-0 6-1-1 0-1-0 0-5-2 0-1-0 DNP DNP	CARLTON,CH  0-0-2  0-1-0  DNP  0-1-3  DNP  DNP  DNP  DNP  DNP	16-10-2 17-4-1 8-8-3 8-4-3 12-10-3 16-8-1 25-8-0	5-7-0 7-3-1 2-0-0 8-7-0 2-3-0 0-0-0 4-4-1	WILLIAMS,R 6-7-1 10-2-2 11-7-0 11-7-0 13-10-1 12-3-4 8-5-2	-     	
NORTHWESTERN STATE AMERICAN USC vs CSUN vs Virginia Tech vs UCLA A&M CORPUS CHRISTI DENVER	11/11/16 11/14/16 11/18/16 11/24/16 11/25/16 11/27/16 12/05/16 12/07/16 12/10/16	72-44 76-53 63-65 95-73 68-65 67-74 86-69 80-58 83-76	W L W W L	6-1-0 6-1-1 0-1-0 0-5-2 0-1-0 DNP DNP 2-1-0 DNP	CARLTON,CH  0-0-2  0-1-0  DNP  0-1-3  DNP  DNP  DNP  DNP  DNP  DNP  DNP  DN	DAVIS,TYLE  16-10-2 17-4-1 8-8-3 8-4-3 12-10-3 16-8-1 25-8-0 7-8-0 22-8-2	5-7-0 7-3-1 2-0-0 8-7-0 2-3-0 0-0-0 4-4-1 9-3-0 3-1-2	WILLIAMS,R 6-7-1 10-2-2 11-7-0 11-7-0 13-10-1 12-3-4 8-5-2 7-5-2 15-2-1	-     	
NORTHWESTERN STATE AMERICAN USC vs CSUN vs Virginia Tech vs UCLA A&M CORPUS CHRISTI DENVER SOUTH CAROLINA STATE vs Arizona	11/11/16 11/14/16 11/18/16 11/24/16 11/25/16 11/27/16 12/05/16 12/07/16 12/10/16 12/17/16	72-44 76-53 63-65 95-73 68-65 67-74 86-69 80-58 83-76 63-67	W L W W L W	6-1-0 6-1-1 0-1-0 0-5-2 0-1-0 DNP DNP 2-1-0 DNP DNP	CARLTON,CH  0-0-2  0-1-0  DNP  0-1-3  DNP  DNP  DNP  DNP  DNP  DNP  DNP  DN	DAVIS, TYLE  16-10-2  17-4-1  8-8-3  8-4-3  12-10-3  16-8-1  25-8-0  7-8-0  22-8-2  21-10-2	5-7-0 7-3-1 2-0-0 8-7-0 2-3-0 0-0-0 4-4-1 9-3-0 3-1-2 0-2-0	WILLIAMS,R 6-7-1 10-2-2 11-7-0 11-7-0 13-10-1 12-3-4 8-5-2 7-5-2 15-2-1 17-3-0	-     	
NORTHWESTERN STATE AMERICAN USC vs CSUN vs Virginia Tech vs UCLA A&M CORPUS CHRISTI DENVER SOUTH CAROLINA STATE vs Arizona SAINT FRANCIS	11/11/16 11/14/16 11/18/16 11/18/16 11/24/16 11/25/16 11/27/16 12/05/16 12/07/16 12/17/16 12/17/16	72-44 76-53 63-65 95-73 68-65 67-74 86-69 80-58 83-76 63-67 81-58	W L W W L W	SMITH,CALE 6-1-0 6-1-1 0-1-0 0-5-2 0-1-0 DNP DNP 2-1-0 DNP DNP DNP 2-1-0 DNP DNP 2-0-1	CARLTON,CH  0-0-2  0-1-0  DNP  0-1-3  DNP  DNP  DNP  DNP  DNP  DNP  DNP  DN	DAVIS, TYLE  16-10-2  17-4-1  8-8-3  8-4-3  12-10-3  16-8-1  25-8-0  7-8-0  22-8-2  21-10-2  14-6-0	5-7-0 7-3-1 2-0-0 8-7-0 2-3-0 0-0-0 4-4-1 9-3-0 3-1-2 0-2-0 9-5-0	WILLIAMS,R 6-7-1 10-2-2 11-7-0 11-7-0 13-10-1 12-3-4 8-5-2 7-5-2 15-2-1 17-3-0 10-10-3		
NORTHWESTERN STATE AMERICAN USC vs CSUN vs Virginia Tech vs UCLA A&M CORPUS CHRISTI DENVER SOUTH CAROLINA STATE vs Arizona SAINT FRANCIS TENNESSEE	11/11/16 11/14/16 11/18/16 11/24/16 11/25/16 11/27/16 12/05/16 12/07/16 12/17/16 12/17/16 12/21/16 12/29/16	72-44 76-53 63-65 95-73 68-65 67-74 86-69 80-58 83-76 63-67 81-58 63-73	W L W W L W W L	SMITH,CALE 6-1-0 6-1-1 0-1-0 0-5-2 0-1-0 DNP DNP 2-1-0 DNP DNP DNP 2-1-0 DNP DNP 2-0-1	CARLTON,CH  0-0-2  0-1-0  DNP  0-1-3  DNP  DNP  DNP  DNP  DNP  DNP  DNP  DN	DAVIS, TYLE  16-10-2  17-4-1  8-8-3  8-4-3  12-10-3  16-8-1  25-8-0  7-8-0  22-8-2  21-10-2  14-6-0  6-9-1	5-7-0 7-3-1 2-0-0 8-7-0 2-3-0 0-0-0 4-4-1 9-3-0 3-1-2 0-2-0 9-5-0 2-3-0	WILLIAMS,R 6-7-1 10-2-2 11-7-0 11-7-0 13-10-1 12-3-4 8-5-2 7-5-2 15-2-1 17-3-0 10-10-3 6-3-0		
NORTHWESTERN STATE AMERICAN USC vs CSUN vs Virginia Tech vs UCLA A&M CORPUS CHRISTI DENVER SOUTH CAROLINA STATE vs Arizona SAINT FRANCIS TENNESSEE at Kentucky	11/11/16 11/14/16 11/18/16 11/18/16 11/25/16 11/25/16 12/05/16 12/07/16 12/17/16 12/17/16 12/21/16 12/29/16 01/03/17	72-44 76-53 63-65 95-73 68-65 67-74 86-69 80-58 83-76 63-67 81-58 63-73 58-100	W L W W L W U L L L	SMITH,CALE 6-1-0 6-1-1 0-1-0 0-5-2 0-1-0 DNP DNP 2-1-0 DNP DNP 2-1-0 DNP 2-0-1 0-0-0 2-0-0	CARLTON,CH  0-0-2 0-1-0 DNP 0-1-3 DNP	DAVIS, TYLE  16-10-2  17-4-1  8-8-3  8-4-3  12-10-3  16-8-1  25-8-0  7-8-0  22-8-2  21-10-2  14-6-0  6-9-1  13-2-2	5-7-0 5-7-0 7-3-1 2-0-0 8-7-0 2-3-0 0-0-0 4-4-1 9-3-0 3-1-2 0-2-0 9-5-0 2-3-0 3-3-1	WILLIAMS,R 6-7-1 10-2-2 11-7-0 11-7-0 13-10-1 12-3-4 8-5-2 7-5-2 15-2-1 17-3-0 10-10-3 6-3-0 8-2-0		
NORTHWESTERN STATE AMERICAN USC vs CSUN vs Virginia Tech vs UCLA A&M CORPUS CHRISTI DENVER SOUTH CAROLINA STATE vs Arizona SAINT FRANCIS TENNESSEE at Kentucky at South Carolina	11/11/16 11/14/16 11/18/16 11/18/16 11/25/16 11/25/16 12/05/16 12/07/16 12/17/16 12/17/16 12/29/16 01/03/17 01/07/17	72-44 76-53 63-65 95-73 68-65 67-74 86-69 80-58 83-76 63-67 81-58 63-73 58-100 68-79	W L W W W W L W L	6-1-0 6-1-1 0-1-0 0-5-2 0-1-0 DNP DNP 2-1-0 DNP DNP DNP 2-0-1 0-0-0 2-0-0 DNP	CARLTON,CH  0-0-2 0-1-0 DNP 0-1-3 DNP	DAVIS, TYLE  16-10-2  17-4-1  8-8-3  8-4-3  12-10-3  16-8-1  25-8-0  7-8-0  22-8-2  21-10-2  14-6-0  6-9-1  13-2-2  10-5-1	5-7-0 7-3-1 2-0-0 8-7-0 2-3-0 0-0-0 4-4-1 9-3-0 3-1-2 0-2-0 9-5-0 2-3-0 3-3-1 1-2-0	WILLIAMS,R 6-7-1 10-2-2 11-7-0 11-7-0 13-10-1 12-3-4 8-5-2 7-5-2 15-2-1 17-3-0 10-10-3 6-3-0 8-2-0 12-14-1		
NORTHWESTERN STATE AMERICAN USC vs CSUN vs Virginia Tech vs UCLA A&M CORPUS CHRISTI DENVER SOUTH CAROLINA STATE vs Arizona SAINT FRANCIS TENNESSEE at Kentucky at South Carolina LSU	11/11/16 11/14/16 11/18/16 11/18/16 11/25/16 11/25/16 11/27/16 12/05/16 12/10/16 12/17/16 12/21/16 12/29/16 01/03/17 01/07/17	72-44 76-53 63-65 95-73 68-65 67-74 86-69 80-58 83-76 63-67 81-58 63-73 58-100 68-79 92-62	W L W W L L L L W	6-1-0 6-1-1 0-1-0 0-5-2 0-1-0 DNP DNP 2-1-0 DNP DNP 2-0-1 0-0-0 2-0-0 DNP	CARLTON,CH  0-0-2 0-1-0 DNP 0-1-3 DNP	16-10-2 17-4-1 8-8-3 8-4-3 12-10-3 16-8-1 25-8-0 7-8-0 22-8-2 21-10-2 14-6-0 6-9-1 13-2-2 10-5-1 8-5-1	5-7-0 7-3-1 2-0-0 8-7-0 2-3-0 0-0-0 4-4-1 9-3-0 3-1-2 0-2-0 9-5-0 2-3-0 3-3-1 1-2-0 9-7-1	WILLIAMS,R 6-7-1 10-2-2 11-7-0 11-7-0 13-10-1 12-3-4 8-5-2 7-5-2 15-2-1 17-3-0 10-10-3 6-3-0 8-2-0 12-14-1 12-6-1		
NORTHWESTERN STATE AMERICAN USC vs CSUN vs Virginia Tech vs UCLA A&M CORPUS CHRISTI DENVER SOUTH CAROLINA STATE vs Arizona SAINT FRANCIS TENNESSEE at Kentucky at South Carolina LSU at Mississippi State	11/11/16 11/14/16 11/14/16 11/18/16 11/24/16 11/25/16 11/27/16 12/05/16 12/10/16 12/10/16 12/11/16 12/29/16 01/03/17 01/07/17 01/11/17	72-44 76-53 63-65 95-73 68-65 67-74 86-69 80-58 83-76 63-67 81-58 63-73 58-100 68-79 92-62 59-67	W L W W L L L L W L L	6-1-0 6-1-1 0-1-0 0-5-2 0-1-0 DNP DNP 2-1-0 DNP DNP 2-0-1 0-0-0 2-0-0 DNP 0-1-2 DNP	CARLTON,CH  0-0-2 0-1-0 DNP 0-1-3 DNP DNP DNP DNP DNP DNP DNP DNP DNP 0-0-0 DNP 0-1-1 DNP 2-0-0 DNP	16-10-2 17-4-1 8-8-3 8-4-3 12-10-3 16-8-1 25-8-0 7-8-0 22-8-2 21-10-2 14-6-0 6-9-1 13-2-2 10-5-1 8-5-1 16-5-0	5-7-0 7-3-1 2-0-0 8-7-0 2-3-0 0-0-0 4-4-1 9-3-0 3-1-2 0-2-0 9-5-0 2-3-0 3-3-1 1-2-0 9-7-1 3-3-0	MILLIAMS,R 6-7-1 10-2-2 11-7-0 11-7-0 13-10-1 12-3-4 8-5-2 7-5-2 15-2-1 17-3-0 10-10-3 6-3-0 8-2-0 12-14-1 12-6-1 12-6-0		
NORTHWESTERN STATE AMERICAN USC vs CSUN vs Virginia Tech vs UCLA A&M CORPUS CHRISTI DENVER SOUTH CAROLINA STATE vs Arizona SAINT FRANCIS TENNESSEE at Kentucky at South Carolina LSU	11/11/16 11/14/16 11/18/16 11/18/16 11/25/16 11/25/16 12/05/16 12/07/16 12/17/16 12/17/16 12/21/16 12/29/16 01/03/17 01/07/17 01/07/17 01/11/17	72-44 76-53 63-65 95-73 68-65 67-74 86-69 80-58 83-76 63-67 81-58 63-73 58-100 68-79 92-62 59-67 60-62	W L W W L L L L W	SMITH,CALE 6-1-0 6-1-1 0-1-0 0-5-2 0-1-0 DNP DNP 2-1-0 DNP DNP 2-0-1 0-0-0 2-0-0 DNP 0-1-2 DNP 0-0-0 DNP	CARLTON,CH  0-0-2 0-1-0 DNP 0-1-3 DNP	16-10-2 17-4-1 8-8-3 8-4-3 12-10-3 16-8-1 25-8-0 7-8-0 22-8-2 21-10-2 14-6-0 6-9-1 13-2-2 10-5-1 8-5-1 16-5-0 14-7-3	5-7-0 7-3-1 2-0-0 8-7-0 2-3-0 0-0-0 4-4-1 9-3-0 3-1-2 0-2-0 9-5-0 2-3-0 3-3-1 1-2-0 9-7-1 3-3-0 0-0-0 0-3-0	WILLIAMS,R 6-7-1 10-2-2 11-7-0 11-7-0 13-10-1 12-3-4 8-5-2 7-5-2 15-2-1 17-3-0 10-10-3 6-3-0 8-2-0 12-14-1 12-6-1 12-6-0 9-10-1		
NORTHWESTERN STATE AMERICAN USC vs CSUN vs Virginia Tech vs UCLA A&M CORPUS CHRISTI DENVER SOUTH CAROLINA STATE vs Arizona SAINT FRANCIS TENNESSEE at Kentucky at South Carolina LSU at Mississippi State ARKANSAS	11/11/16 11/14/16 11/18/16 11/18/16 11/24/16 11/25/16 11/27/16 12/07/16 12/07/16 12/17/16 12/17/16 12/29/16 01/03/17 01/07/17 01/11/17 01/11/17 01/17/17	72-44 76-53 63-65 95-73 68-65 67-74 86-69 80-58 83-76 63-67 81-58 63-73 58-100 68-79 92-62 59-67 60-62 63-62 80-76	W L W W L L L L L L	SMITH,CALE 6-1-0 6-1-1 0-1-0 0-5-2 0-1-0 DNP DNP 2-1-0 DNP DNP 2-0-1 0-0-0 2-0-0 DNP 0-1-2 DNP DNP DNP DNP DNP	CARLTON,CH  0-0-2 0-1-0 DNP 0-1-3 DNP DNP DNP DNP DNP DNP DNP DNP DNP 0-0-0 DNP 0-1-1 DNP 2-0-0 DNP DNP DNP DNP DNP DNP DNP	DAVIS, TYLE  16-10-2 17-4-1 8-8-3 8-4-3 12-10-3 16-8-1 25-8-0 7-8-0 22-8-2 21-10-2 14-6-0 6-9-1 13-2-2 10-5-1 8-5-1 16-5-0 14-7-3 8-8-3 20-5-1	5-7-0 7-3-1 2-0-0 8-7-0 2-3-0 0-0-0 4-4-1 9-3-0 3-1-2 0-2-0 9-5-0 2-3-0 3-3-1 1-2-0 9-7-1 3-3-0 0-0-0 0-3-0 5-3-0	WILLIAMS,R 6-7-1 10-2-2 11-7-0 11-7-0 13-10-1 12-3-4 8-5-2 7-5-2 15-2-1 17-3-0 10-10-3 6-3-0 8-2-0 12-14-1 12-6-1 12-6-0 9-10-1 18-12-1 15-14-2		
NORTHWESTERN STATE AMERICAN USC vs CSUN vs Virginia Tech vs UCLA A&M CORPUS CHRISTI DENVER SOUTH CAROLINA STATE vs Arizona SAINT FRANCIS TENNESSEE at Kentucky at South Carolina LSU at Mississippi State ARKANSAS GEORGIA at Ole Miss at West Virginia	11/11/16 11/14/16 11/18/16 11/18/16 11/24/16 11/25/16 11/27/16 12/07/16 12/07/16 12/17/16 12/17/16 12/29/16 01/03/17 01/07/17 01/11/17 01/14/17 01/14/17 01/12/17/17 01/12/17/17	72-44 76-53 63-65 95-73 68-65 67-74 86-69 80-58 83-76 63-67 81-58 63-73 58-100 68-79 92-62 59-67 60-62 63-62 80-76 77-81	W L W W L L L L W W	6-1-0 6-1-1 0-1-0 0-5-2 0-1-0 DNP DNP 2-1-0 DNP DNP 2-0-1 0-0-0 2-0-0 DNP 0-1-2 DNP DNP DNP DNP	CARLTON,CH  0-0-2 0-1-0 DNP 0-1-3 DNP DNP DNP DNP DNP DNP DNP DNP DNP 0-0-0 DNP 0-1-1 DNP 2-0-0 DNP	DAVIS, TYLE  16-10-2  17-4-1  8-8-3  8-4-3  12-10-3  16-8-1  25-8-0  7-8-0  22-8-2  21-10-2  14-6-0  6-9-1  13-2-2  10-5-1  8-5-1  16-5-0  14-7-3  8-8-3  20-5-1  19-18-1	5-7-0 7-3-1 2-0-0 8-7-0 2-3-0 0-0-0 4-4-1 9-3-0 3-1-2 0-2-0 9-5-0 2-3-0 3-3-1 1-2-0 9-7-1 3-3-0 0-0-0 0-3-0 5-3-0 2-2-0	WILLIAMS,R 6-7-1 10-2-2 11-7-0 11-7-0 13-10-1 12-3-4 8-5-2 7-5-2 15-2-1 17-3-0 10-10-3 6-3-0 8-2-0 12-14-1 12-6-1 12-6-0 9-10-1 18-12-1 15-14-2 8-10-2		
NORTHWESTERN STATE AMERICAN USC vs CSUN vs Virginia Tech vs UCLA A&M CORPUS CHRISTI DENVER SOUTH CAROLINA STATE vs Arizona SAINT FRANCIS TENNESSEE at Kentucky at South Carolina LSU at Mississippi State ARKANSAS GEORGIA at Ole Miss at West Virginia VANDERBILT	11/11/16 11/14/16 11/18/16 11/18/16 11/24/16 11/25/16 11/27/16 12/05/16 12/07/16 12/17/16 12/17/16 12/21/16 12/29/16 01/03/17 01/07/17 01/11/17 01/11/17 01/12/17 01/25/17 01/28/17 01/31/17	72-44 76-53 63-65 95-73 68-65 67-74 86-69 80-58 83-76 63-67 81-58 63-73 58-100 68-79 92-62 59-67 60-62 63-62 80-76 77-81 54-68	W L W W L L L W W L L L L L L L L L L L	6-1-0 6-1-1 0-1-0 0-5-2 0-1-0 DNP DNP 2-1-0 DNP 2-0-1 0-0-0 2-0-0 DNP 0-1-2 DNP 0-1-2 DNP 0-1-2 DNP 0-1-2	CARLTON,CH  0-0-2 0-1-0 DNP 0-1-3 DNP DNP DNP DNP DNP DNP DNP DNP 0-0-0 DNP 0-1-1 DNP 2-0-0 DNP	DAVIS, TYLE  16-10-2 17-4-1 8-8-3 8-4-3 12-10-3 16-8-1 25-8-0 7-8-0 22-8-2 21-10-2 14-6-0 6-9-1 13-2-2 10-5-1 8-5-1 16-5-0 14-7-3 8-8-3 20-5-1 19-18-1 18-6-0	5-7-0 7-3-1 2-0-0 8-7-0 2-3-0 0-0-0 4-4-1 9-3-0 3-1-2 0-2-0 9-5-0 2-3-0 3-3-1 1-2-0 9-7-1 3-3-0 0-0-0 0-3-0 5-3-0 2-2-0 0-2-0	WILLIAMS,R 6-7-1 10-2-2 11-7-0 11-7-0 13-10-1 12-3-4 8-5-2 7-5-2 15-2-1 17-3-0 10-10-3 6-3-0 8-2-0 12-14-1 12-6-1 12-6-0 9-10-1 18-12-1 15-14-2 8-10-2 4-6-3		
NORTHWESTERN STATE AMERICAN USC vs CSUN vs Virginia Tech vs UCLA A&M CORPUS CHRISTI DENVER SOUTH CAROLINA STATE vs Arizona SAINT FRANCIS TENNESSEE at Kentucky at South Carolina LSU at Mississippi State ARKANSAS GEORGIA at Ole Miss at West Virginia VANDERBILT at LSU	11/11/16 11/14/16 11/18/16 11/18/16 11/24/16 11/25/16 11/27/16 12/05/16 12/07/16 12/17/16 12/17/16 12/21/16 12/21/16 01/03/17 01/07/17 01/11/17 01/11/17 01/17/17 01/12/17 01/12/17 01/28/17 01/31/17	72-44 76-53 63-65 95-73 68-65 67-74 86-69 80-58 83-76 63-67 81-58 63-73 58-100 68-79 92-62 59-67 60-62 63-62 80-78 77-81 54-68 85-73	W L W W L L W W L L W W L L W W W L L W W W L L W W W L L W W W M M M M	6-1-0 6-1-1 0-1-0 0-5-2 0-1-0 DNP DNP 2-1-0 DNP DNP 2-1-0 DNP 2-0-1 0-0-0 2-0-0 DNP 0-1-2 DNP	CARLTON,CH  0-0-2 0-1-0 DNP 0-1-3 DNP DNP DNP DNP DNP DNP DNP DNP 0-0-0 DNP 0-1-1 DNP 2-0-0 DNP	DAVIS, TYLE  16-10-2 17-4-1 8-8-3 8-4-3 12-10-3 16-8-1 25-8-0 7-8-0 22-8-2 21-10-2 14-6-0 6-9-1 13-2-2 10-5-1 8-5-1 16-5-0 14-7-3 8-8-3 20-5-1 19-18-1 18-6-0 10-7-2	5-7-0 7-3-1 2-0-0 8-7-0 2-3-0 0-0-0 4-4-1 9-3-0 3-1-2 0-2-0 9-5-0 2-3-0 3-3-1 1-2-0 9-7-1 3-3-0 0-0-0 0-3-0 5-3-0 2-2-0 0-2-0 5-1-0	WILLIAMS,R 6-7-1 10-2-2 11-7-0 11-7-0 13-10-1 12-3-4 8-5-2 7-5-2 15-2-1 17-3-0 10-10-3 6-3-0 8-2-0 12-14-1 12-6-1 12-6-0 9-10-1 18-12-1 15-14-2 8-10-2 4-6-3 18-6-0		
NORTHWESTERN STATE AMERICAN USC vs CSUN vs Virginia Tech vs UCLA A&M CORPUS CHRISTI DENVER SOUTH CAROLINA STATE vs Arizona SAINT FRANCIS TENNESSEE at Kentucky at South Carolina LSU at Mississippi State ARKANSAS GEORGIA at Ole Miss at West Virginia VANDERBILT at LSU MISSOURI	11/11/16 11/14/16 11/14/16 11/18/16 11/24/16 11/25/16 11/25/16 12/05/16 12/07/16 12/10/16 12/17/16 12/21/16 12/21/16 01/03/17 01/07/17 01/11/17 01/11/17 01/11/17 01/125/17 01/25/17 01/28/17 02/04/17	72-44 76-53 63-65 95-73 68-65 67-74 86-69 80-58 83-76 63-67 81-58 63-73 58-100 68-79 92-62 59-67 60-62 63-62 80-76 77-81 54-68 85-73 76-73	W L W W L L W W L L W W W L L W W W L L W W W L L W W W M M M M	6-1-0 6-1-1 0-1-0 0-5-2 0-1-0 DNP DNP 2-1-0 DNP DNP 2-0-1 0-0-0 2-0-0 DNP 0-1-2 DNP	CARLTON,CH  0-0-2 0-1-0 DNP 0-1-3 DNP DNP DNP DNP DNP DNP O-0-0 DNP 0-1-1 DNP 2-0-0 DNP	16-10-2 17-4-1 8-8-3 8-4-3 12-10-3 16-8-1 25-8-0 7-8-0 22-8-2 21-10-2 14-6-0 6-9-1 13-2-2 10-5-1 8-5-1 16-5-0 14-7-3 8-8-3 20-5-1 19-18-1 18-6-0 10-7-2 10-4-3	5-7-0 7-3-1 2-0-0 8-7-0 2-3-0 0-0-0 4-4-1 9-3-0 3-1-2 0-2-0 9-5-0 2-3-0 3-3-1 1-2-0 9-7-1 3-3-0 0-0-0 0-3-0 5-3-0 2-2-0 0-2-0 0-2-0	WILLIAMS,R 6-7-1 10-2-2 11-7-0 11-7-0 13-10-1 12-3-4 8-5-2 7-5-2 15-2-1 17-3-0 10-10-3 6-3-0 8-2-0 12-14-1 12-6-1 12-6-0 9-10-1 18-12-1 15-14-2 8-10-2 4-6-3 18-6-0 18-16-3		
NORTHWESTERN STATE AMERICAN USC vs CSUN vs Virginia Tech vs UCLA A&M CORPUS CHRISTI DENVER SOUTH CAROLINA STATE vs Arizona SAINT FRANCIS TENNESSEE at Kentucky at South Carolina LSU at Mississispi State ARKANSAS GEORGIA at Ole Miss at West Virginia VANDERBILT at LSU MISSOURI at Florida	11/11/16 11/14/16 11/14/16 11/18/16 11/25/16 11/25/16 11/25/16 12/05/16 12/07/16 12/17/16 12/17/16 12/21/16 01/03/17 01/07/17 01/07/17 01/11/17 01/14/17 01/12/17 01/25/17 01/28/17 01/28/17 02/04/17 02/08/17	72-44 76-53 63-65 95-73 68-65 67-74 86-69 80-58 83-76 63-67 81-58 63-73 58-100 68-79 92-62 59-67 60-62 63-62 80-76 77-81 54-68 85-73 76-73 62-71	W L W W L L W W W L L W W L L L W W L L L W W L L L W W W L L L W W W L L W W W L L W W W L L W W W L L W W W L L W W W L L W W W L L W W W L L W W W L L W W W L L W W W L L W W W L L W W W L L W W W L L W W W L L W W W L L W W W L W W W L W W W L W W W L W W W L W W W W L W	6-1-0 6-1-1 0-1-0 0-5-2 0-1-0 DNP DNP 2-1-0 DNP DNP 2-0-1 0-0-0 2-0-0 DNP 0-1-2 DNP	CARLTON,CH  0-0-2 0-1-0 DNP 0-1-3 DNP DNP DNP DNP DNP O-0-0 DNP 0-1-1 DNP 2-0-0 DNP	16-10-2 17-4-1 8-8-3 8-4-3 12-10-3 16-8-1 25-8-0 7-8-0 22-8-2 21-10-2 14-6-0 6-9-1 13-2-2 10-5-1 8-5-1 16-5-0 14-7-3 8-8-3 20-5-1 19-18-1 18-6-0 10-7-2 10-4-3 12-8-0	5-7-0 7-3-1 2-0-0 8-7-0 2-3-0 0-0-0 4-4-1 9-3-0 3-1-2 0-2-0 9-5-0 2-3-0 3-3-1 1-2-0 9-7-1 3-3-0 0-0-0 0-3-0 5-3-0 2-2-0 0-2-0 0-1-0	MILLIAMS,R 6-7-1 10-2-2 11-7-0 13-10-1 12-3-4 8-5-2 7-5-2 15-2-1 17-3-0 10-10-3 6-3-0 8-2-0 12-14-1 12-6-1 12-6-0 9-10-1 18-12-1 15-14-2 8-10-2 4-6-3 18-6-0 18-16-3 18-16-3		
NORTHWESTERN STATE AMERICAN USC vs CSUN vs Virginia Tech vs UCLA A&M CORPUS CHRISTI DENVER SOUTH CAROLINA STATE vs Arizona SAINT FRANCIS TENNESSEE at Kentucky at South Carolina LSU at Mississippi State ARKANSAS GEORGIA at Ole Miss at West Virginia VANDERBILT at LSU MISSOURI	11/11/16 11/14/16 11/14/16 11/18/16 11/24/16 11/25/16 11/25/16 12/05/16 12/07/16 12/10/16 12/17/16 12/21/16 12/21/16 01/03/17 01/07/17 01/11/17 01/11/17 01/11/17 01/125/17 01/25/17 01/28/17 02/04/17	72-44 76-53 63-65 95-73 68-65 67-74 86-69 80-58 83-76 63-67 81-58 63-73 58-100 68-79 92-62 59-67 60-62 63-62 80-76 77-81 54-68 85-73 76-73	W L W W L L W W L L W W W L L W W W L L W W W L L W W W M M M M	6-1-0 6-1-1 0-1-0 0-5-2 0-1-0 DNP DNP 2-1-0 DNP DNP 2-0-1 0-0-0 2-0-0 DNP 0-1-2 DNP	CARLTON,CH  0-0-2 0-1-0 DNP 0-1-3 DNP DNP DNP DNP DNP DNP O-0-0 DNP 0-1-1 DNP 2-0-0 DNP	16-10-2 17-4-1 8-8-3 8-4-3 12-10-3 16-8-1 25-8-0 7-8-0 22-8-2 21-10-2 14-6-0 6-9-1 13-2-2 10-5-1 8-5-1 16-5-0 14-7-3 8-8-3 20-5-1 19-18-1 18-6-0 10-7-2 10-4-3	5-7-0 7-3-1 2-0-0 8-7-0 2-3-0 0-0-0 4-4-1 9-3-0 3-1-2 0-2-0 9-5-0 2-3-0 3-3-1 1-2-0 9-7-1 3-3-0 0-0-0 0-3-0 5-3-0 2-2-0 0-2-0 0-2-0	WILLIAMS,R 6-7-1 10-2-2 11-7-0 11-7-0 13-10-1 12-3-4 8-5-2 7-5-2 15-2-1 17-3-0 10-10-3 6-3-0 8-2-0 12-14-1 12-6-1 12-6-0 9-10-1 18-12-1 15-14-2 8-10-2 4-6-3 18-6-0 18-16-3		

### **STARTING LINEUPS**

Nov. 14         MORTHWESTERN STATE         Gilder         Hampton         Hogg         Trocha-Morelos         Davis         1-0         Williams (1* - 17:01)           Nov. 18         USC         Gilder         Hampton         Hogg         Trocha-Morelos         Davis         2-1         Williams (1* - 16:13)           Nov. 24         vs. CSUN         Gilder         Hampton         Hogg         Trocha-Morelos         Davis         3-1         SmithVila (1* - 14:19)           Nov. 25         vs. Virginia Tech         Gilder         Hampton         Hogg         Trocha-Morelos         Davis         4-1         Collins/Williams (1* - 14:19)           Nov. 27         vs. **Vi CLA         Gilder         Hampton         Hogg         Trocha-Morelos         Davis         4-2         Vila/Williams (1* - 14:23)           Dec. 5         A6M-CORPUS CHRISTI         Gilder         Hampton         Hogg         Trocha-Morelos         Davis         5-2         Williams (1* - 14:23)           Dec. 10         SOUTH CAROLINA STATE         Gilder         Hampton         Hogg         Trocha-Morelos         Davis         7-2         Vila/Williams (1* - 15:55)           Dec. 21         SAINT FRANCIS         Gilder         Hampton         Hogg         Trocha-Morelos         Davis	DATE	OPPONENT	1	2	3	4	5	W-L	FIRST OFF BENCH
Nov. 18         USC         Gilder         Hampton         Hogg         Trocha-Morelos         Davis         2-1         Vila/Williams (1* - 13-08)           Nov. 24         vs. CSUN         Gilder         Hampton         Hogg         Trocha-Morelos         Davis         3-1         SmithVila (1* - 14-19)           Nov. 25         vs. Virginia Tech         Gilder         Hampton         Hogg         Trocha-Morelos         Davis         4-1         Collins/Williams (1* - 14-07)           Nov. 27         vs. **V CLCA         Gilder         Hampton         Hogg         Trocha-Morelos         Davis         4-2         Vila/Williams (1* - 14-03)           Dec. 5         AGM-CORPUS CHRISTI         Gilder         Hampton         Hogg         Trocha-Morelos         Davis         5-2         Williams (1* - 14-05)           Dec. 7         DENVER         Gilder         Hampton         Hogg         Trocha-Morelos         Davis         5-2         Williams (1* - 15-51)           Dec. 10         SOUTH CARCILINA STATE         Gilder         Hampton         Hogg         Trocha-Morelos         Davis         7-2         Vila/Williams (1* - 15-51)           Dec. 21         SAINT FRANCIS         Gilder         Hampton         Hogg         Trocha-Morelos         Davis         <	Nov. 11	NORTHWESTERN STATE	Gilder	Hampton	Hogg	Trocha-Morelos	Davis	1-0	Williams (1 <sup>st</sup> - 17:01)
Nov. 24         vs. CSUN         Gilder         Hampton         Hogg         Trocha-Morelos         Davis         3-1         SmithVila [1² - 14:19]           Nov. 25         vs. Virginia Tech         Gilder         Hampton         Hogg         Trocha-Morelos         Davis         4-1         Collins/Williams [1² - 14:0]           Nov. 27         vs. *** UCLA         Gilder         Hampton         Hogg         Trocha-Morelos         Davis         4-2         Vila/Williams [1² - 14:05]           Dec. 5         ABM-CORPUS CHRISTI         Gilder         Hampton         Hogg         Trocha-Morelos         Davis         5-2         Williams [1² - 14:05]           Dec. 7         DENVER         Gilder         Hampton         Hogg         Trocha-Morelos         Davis         6-2         Williams [1² - 15:5]           Dec. 17         vs. **3 Arizona         Gilder         Hampton         Hogg         Trocha-Morelos         Davis         7-2         Vila/Williams [1² - 15:55]           Dec. 29         TENNESSEE         Gilder         Hampton         Hogg         Trocha-Morelos         Davis         8-3         Williams [1² - 15:55]           Jan. 3         xt **6 Kentucky         Gilder         Collins         Hogg         Miller         Davis         0-1	Nov. 14	AMERICAN	Gilder	Hampton	Hogg	Trocha-Morelos	Davis	2-0	Williams (1st - 16:13)
Nov. 25         vs. Virginia Tech         Gilder         Hampton         Hogg         Trocha-Morelos         Davis         4-1         Collins/Williams (1* - 14:01)           Nov. 27         vs. **I* UCLA         Gilder         Hampton         Hogg         Trocha-Morelos         Davis         4-2         Vila/Williams (1* - 12:35)           Dec. 5         A&M-CORPUS CHRISTI         Gilder         Hampton         Hogg         Trocha-Morelos         Davis         5-2         Williams (1* - 14:05)           Dec. 7         DENVER         Gilder         Hampton         Hogg         Trocha-Morelos         Davis         6-2         Williams (1* - 12:24)           Dec. 10         SOUTH CAROLINA STATE         Gilder         Hampton         Hogg         Trocha-Morelos         Davis         7-2         Vila/Williams (1* - 12:24)           Dec. 21         SAINT FRANCIS         Gilder         Hampton         Hogg         Trocha-Morelos         Davis         8-3         Williams (1* - 15:55)           Dec. 29         TENNESSEE         Gilder         Hampton         Hogg         Trocha-Morelos         Davis         8-4         Williams (1* - 15:55)           Jan. 3         ** Gentral Morelos         Gilder         Collins         Hogg         Williams         Davis	Nov. 18	USC	Gilder	Hampton	Hogg	Trocha-Morelos	Davis	2-1	Vila/Williams (1st - 13:08)
Nov. 27 vs. **** UCLA Gilder Hampton Hogg Trocha-Morelos Davis 4-2 Vila/Williams (1** - 12:35)  Dec. 5 A&M-CORPUS CHRISTI Gilder Hampton Hogg Trocha-Morelos Davis 5-2 Williams (1** - 14:05)  Dec. 7 DENVER Gilder Hampton Hogg Trocha-Morelos Davis 6-2 Williams (1** - 15:51)  Dec. 10 SOUTH CAROLINA STATE Gilder Hampton Hogg Trocha-Morelos Davis 7-2 Vila/Williams (1** - 12:24)  Dec. 17 vs. **** Arizona Gilder Hampton Hogg Trocha-Morelos Davis 7-3 Williams (1** - 14:16)  Dec. 21 SAINT FRANCIS Gilder Hampton Hogg Trocha-Morelos Davis 8-3 Williams (1** - 15:55)  Dec. 29 TENNESSEE Gilder Hampton Hogg Trocha-Morelos Davis 8-3 Williams (1** - 15:55)  Jan. 3 at *** Kentucky Gilder Collins Hogg Miller Davis 0-1 Hampton Trocha-Morelos (1** - 15:55)  Jan. 7 at South Carolina Gilder Collins Hogg Williams Davis 0-1 Trocha-Morelos (1** - 15:54)  Jan. 11 LSU Gilder Collins Hogg Williams Davis 0-1 Hampton (1** - 15:54)  Jan. 12 AKANSAS Gilder Hogg Trocha-Morelos Williams Davis 0-1 Hampton (1** - 15:54)  Jan. 13 GEORGIA Gilder Collins Trocha-Morelos Williams Davis 0-1 Hampton (1** - 15:54)  Jan. 25 at 0 le Miss Gilder Collins Trocha-Morelos Williams Davis 0-1 Collins, Miller (1** - 15:54)  Jan. 28 at *** West Virginia Gilder Collins Trocha-Morelos Williams Davis 0-1 Collins, Miller (1** - 15:54)  Jan. 31 VANDERBILT Gilder Collins Trocha-Morelos Williams Davis 0-1 Hogg (1** - 15:59)  Feb. 4 at LSU Gilder Hampton Trocha-Morelos Williams Davis 0-1 Hogg (1** - 15:59)  Feb. 5 MISSOURI Gilder Hampton Trocha-Morelos Williams Davis 0-1 Hogg (1** - 15:39)  Feb. 11 at **** Florida Gilder Hampton Trocha-Morelos Williams Davis 0-1 Hogg (1** - 15:39)  Feb. 11 at *** Vanderbilt Gilder Hampton Trocha-Morelos Williams Davis 0-2 Hogg (1** - 15:39)	Nov. 24	vs. CSUN	Gilder	Hampton	Hogg	Trocha-Morelos	Davis	3-1	SmithVila (1st - 14:19)
Dec. 5   A&M-CORPUS CHRISTI   Gilder   Hampton   Hogg   Trocha-Morelos   Davis   5-2   Williams   1 <sup>st</sup> - 14:05     Dec. 7   DENVER   Gilder   Hampton   Hogg   Trocha-Morelos   Davis   6-2   Williams   1 <sup>st</sup> - 15:51     Dec. 10   SOUTH CAROLINA STATE   Gilder   Hampton   Hogg   Trocha-Morelos   Davis   7-2   Vila/Williams   1 <sup>st</sup> - 12:24     Dec. 17   vs. **** Arizona   Gilder   Hampton   Hogg   Trocha-Morelos   Davis   7-3   Williams   1 <sup>st</sup> - 14:16     Dec. 21   SAINT FRANCIS   Gilder   Hampton   Hogg   Trocha-Morelos   Davis   8-3   Williams   1 <sup>st</sup> - 15:55     Dec. 22   TENNESSEE   Gilder   Hampton   Hogg   Trocha-Morelos   Davis   8-4   Williams   1 <sup>st</sup> - 15:53     Jan. 3   at *6   Kentucky   Gilder   Collins   Hogg   Williams   Davis   Davi	Nov. 25	vs. Virginia Tech	Gilder	Hampton	Hogg	Trocha-Morelos	Davis	4-1	Collins/Williams (1st - 14:01)
Dec. 7   DENVER   Gilder   Hampton   Hogg   Trocha-Morelos   Davis   G-2   Williams (1** - 15:51)	Nov. 27	vs. <sup>#14</sup> UCLA	Gilder	Hampton	Hogg	Trocha-Morelos	Davis	4-2	Vila/Williams (1st - 12:35)
Dec. 10 SOUTH CAROLINA STATE   Gilder   Hampton   Hogg   Trocha-Morelos   Davis   7-2   Vila/Williams (1st - 12:24)	Dec. 5	A&M-CORPUS CHRISTI	Gilder	Hampton	Hogg	Trocha-Morelos	Davis	5-2	Williams (1st - 14:05)
Dec. 17 vs. #19 Arizona   Gilder   Hampton   Hogg   Trocha-Morelos   Davis   7-3   Williams (1*-14:16)	Dec. 7	DENVER	Gilder	Hampton	Hogg	Trocha-Morelos	Davis	6-2	Williams (1st - 15:51)
Dec. 21 SAINT FRANCIS  Gilder Hampton Hogg Trocha-Morelos Davis 8-3 Williams [1st - 15:55]  Dec. 29 TENNESSEE  Gilder Hampton Hogg Trocha-Morelos Davis 8-4 Williams [1st - 15:53]  Jan. 3 at 1st Kentucky  Gilder Collins Hogg Miller Davis 0-1 Hampton, Trocha-Morelos [1st - 15:53]  Jan. 7 at South Carolina  Gilder Collins Hogg Williams Davis 0-1 Trocha-Morelos [1st - 14:54]  Jan. 11 LSU  Gilder Collins Hogg Williams Davis 1-1 Trocha-Morelos [1st - 15:14]  Jan. 14 at Mississippi State  Collins Hogg Trocha-Morelos Williams Davis 0-1 Hampton [1st - 15:54]  Jan. 17 ARKANSAS  Gilder Collins Hogg Williams Davis 1-2 Hampton, Trocha-Morelos [1st - 14:12]  Jan. 21 GEORGIA  Gilder Hogg Trocha-Morelos Williams Davis 1-0 Collins, Miller, Vila [1st - 13:21]  Jan. 25 at Ole Miss  Gilder Collins Trocha-Morelos Williams Davis 1-0 Collins, Miller [1st - 15:59]  Jan. 28 at 1st West Virginia  Gilder Collins Trocha-Morelos Williams Davis 1-1 Collins, Miller [1st - 14:17]  Jan. 31 VANDERBILT  Gilder Collins Trocha-Morelos Williams Davis 1-0 Hogg [1st - 14:18]  Feb. 4 at LSU  Gilder Hampton Trocha-Morelos Williams Davis 1-0 Hogg [1st - 14:58]  Feb. 4 at LSU  Gilder Hampton Trocha-Morelos Williams Davis 1-1 Hampton [1st - 14:58]  Feb. 4 at LSU  Gilder Hampton Trocha-Morelos Williams Davis 1-1 Hampton [1st - 14:58]  Feb. 4 at LSU  Gilder Hampton Trocha-Morelos Williams Davis 1-1 Hogg [1st - 15:39]  Feb. 11 at 1st Florida  Gilder Hampton Trocha-Morelos Williams Davis 2-1 Hogg [1st - 14:14]  Feb. 16 at Vanderbilt  Gilder Hampton Trocha-Morelos Williams Davis 2-2 Miller [1st - 15:38]	Dec. 10	SOUTH CAROLINA STATE	Gilder	Hampton	Hogg	Trocha-Morelos	Davis	7-2	Vila/Williams (1st - 12:24)
Dec. 29 TENNESSEE Gilder Hampton Hogg Trocha-Morelos Davis 8-4 Williams (1st - 15:53)  Jan. 3 at 1st Kentucky Gilder Collins Hogg Miller Davis 0-1 Hampton, Trocha-Morelos (1st - 15:57)  Jan. 7 at South Carolina Gilder Collins Hogg Williams Davis 0-1 Trocha-Morelos (1st - 14:54)  Jan. 11 LSU Gilder Collins Hogg Williams Davis 1-1 Trocha-Morelos (1st - 15:14)  Jan. 14 at Mississippi State Collins Hogg Trocha-Morelos Williams Davis 0-1 Hampton (1st - 15:54)  Jan. 17 ARKANSAS Gilder Collins Hogg Williams Davis 1-2 Hampton, Trocha-Morelos (1st - 14:12)  Jan. 21 GEORGIA Gilder Hogg Trocha-Morelos Williams Davis 1-0 Collins, Miller, Vila (1st - 13:21)  Jan. 25 at Ole Miss Gilder Collins Trocha-Morelos Williams Davis 1-0 Collins, Miller (1st - 14:17)  Jan. 28 at 1st West Virginia Gilder Collins Trocha-Morelos Williams Davis 1-1 Collins, Miller (1st - 14:17)  Jan. 31 VANDERBILT Gilder Collins Trocha-Morelos Williams Davis 1-2 Hampton (1st - 14:58)  Feb. 4 at LSU Gilder Hampton Trocha-Morelos Williams Davis 1-0 Hogg (1st - 15:05)  Feb. 8 MISSOURI Gilder Hampton Trocha-Morelos Williams Davis 2-0 Hogg (1st - 15:39)  Feb. 11 at 1st Florida Gilder Hampton Trocha-Morelos Williams Davis 2-1 Hogg (1st - 15:38)	Dec. 17	vs. <sup>#19</sup> Arizona	Gilder	Hampton	Hogg	Trocha-Morelos	Davis	7-3	Williams (1st - 14:16)
Jan. 3 at *6 Kentucky  Gilder Collins Hogg Miller Davis O-1 Hampton, Trocha-Morelos [1* - 15:55]  Jan. 7 at South Carolina  Gilder Collins Hogg Williams Davis O-1 Trocha-Morelos [1* - 14:54]  Jan. 11 LSU  Gilder Collins Hogg Williams Davis 1-1 Trocha-Morelos [1* - 14:54]  Jan. 14 at Mississippi State  Collins Hogg Trocha-Morelos Williams Davis O-1 Hampton, [1* - 15:14]  Jan. 17 ARKANSAS  Gilder Collins Hogg Williams Davis 1-2 Hampton, Trocha-Morelos [1* - 14:12]  Jan. 21 GEORGIA  Gilder Hogg Trocha-Morelos Williams Davis 1-0 Collins, Miller, Vila [1* - 13:21]  Jan. 25 at Ole Miss  Gilder Collins Trocha-Morelos Williams Davis 1-0 Collins, Miller [1* - 15:59]  Jan. 28 at *18 West Virginia  Gilder Collins Trocha-Morelos Williams Davis 1-1 Collins, Miller [1* - 14:17]  Jan. 31 VANDERBILT  Gilder Collins Trocha-Morelos Williams Davis 1-2 Hampton [1* - 14:58]  Feb. 4 at LSU  Gilder Hampton Trocha-Morelos Williams Davis 1-0 Hogg [1* - 15:05]  Feb. 8 MISSOURI  Gilder Hampton Trocha-Morelos Williams Davis 2-0 Hogg [1* - 15:39]  Feb. 11 at *17 Florida  Gilder Hampton Trocha-Morelos Williams Davis 2-1 Hogg [1* - 14:14]  Feb. 16 at Vanderbilt  Gilder Hampton Trocha-Morelos Williams Davis 2-2 Miller [1* - 15:38]	Dec. 21	SAINT FRANCIS	Gilder	Hampton	Hogg	Trocha-Morelos	Davis	8-3	Williams (1st - 15:55)
Jan. 7 at South Carolina  Gilder Collins Hogg Williams Davis 0-1 Trocha-Morelos (1st - 14:54)  Jan. 11 LSU Gilder Collins Hogg Williams Davis 1-1 Trocha-Morelos (1st - 15:14)  Jan. 14 at Mississippi State  Collins Hogg Trocha-Morelos Williams Davis 0-1 Hampton (1st - 15:54)  Jan. 17 ARKANSAS  Gilder Collins Hogg Williams Davis 1-2 Hampton, Trocha-Morelos (1st - 14:12)  Jan. 21 GEORGIA  Gilder Hogg Trocha-Morelos Williams Davis 1-0 Collins, Miller, Vila (1st - 13:21)  Jan. 25 at Ole Miss  Gilder Collins Trocha-Morelos Williams Davis 1-0 Collins, Miller (1st - 15:59)  Jan. 28 at *18 West Virginia  Gilder Collins Trocha-Morelos Williams Davis 1-1 Collins, Miller (1st - 14:17)  Jan. 31 VANDERBILT  Gilder Collins Trocha-Morelos Williams Davis 1-2 Hampton (1st - 14:58)  Feb. 4 at LSU  Gilder Hampton Trocha-Morelos Williams Davis 1-0 Hogg (1st - 15:05)  Feb. 8 MISSOURI  Gilder Hampton Trocha-Morelos Williams Davis 2-0 Hogg (1st - 15:39)  Feb. 11 at *17 Florida  Gilder Hampton Trocha-Morelos Williams Davis 2-1 Hogg (1st - 14:14)  Feb. 16 at Vanderbilt  Gilder Hampton Trocha-Morelos Williams Davis 2-2 Miller (1st - 13:38)	Dec. 29	TENNESSEE	Gilder	Hampton	Hogg	Trocha-Morelos	Davis	8-4	Williams (1st - 15:53)
Jan. 11 LSU  Gilder  Collins  Hogg  Williams  Davis  1-1  Trocha-Morelos (1st - 15:14)  Jan. 14 at Mississippi State  Collins  Hogg  Trocha-Morelos  Williams  Davis  O-1  Hampton (1st - 15:54)  Jan. 17  ARKANSAS  Gilder  Collins  Hogg  Williams  Davis  1-2  Hampton, Trocha-Morelos (1st - 14:12)  Jan. 21  GEORGIA  Gilder  Hogg  Trocha-Morelos  Williams  Davis  1-0  Collins, Miller, Vila (1st - 13:21)  Jan. 25 at Ole Miss  Gilder  Collins  Trocha-Morelos  Williams  Davis  1-0  Collins, Miller (1st - 15:59)  Jan. 28 at st 8 West Virginia  Gilder  Collins  Trocha-Morelos  Williams  Davis  1-1  Collins, Miller (1st - 14:17)  Jan. 31  VANDERBILT  Gilder  Collins  Trocha-Morelos  Williams  Davis  1-2  Hampton (1st - 14:58)  Feb. 4 at LSU  Gilder  Hampton  Trocha-Morelos  Williams  Davis  1-0  Hogg (1st - 15:05)  Feb. 8  MISSOURI  Gilder  Hampton  Trocha-Morelos  Williams  Davis  2-0  Hogg (1st - 14:14)  Feb. 16  at Vanderbilt  Gilder  Hampton  Trocha-Morelos  Williams  Davis  2-1  Hogg (1st - 14:14)  Hogg (1st - 14:14)  Feb. 16  At Vanderbilt  Gilder  Hampton  Trocha-Morelos  Williams  Davis  Ovis  Ovis  Ovis  Hogg (1st - 14:14)  Hogg (1st - 14:14)  Feb. 16  At Vanderbilt  Gilder  Hampton  Trocha-Morelos  Williams  Davis  Ovis  O	Jan. 3	at #6 Kentucky	Gilder	Collins	Hogg	Miller	Davis	0-1	Hampton, Trocha-Morelos (1st - 15:57)
Jan. 14 at Mississippi State  Collins  Hogg  Trocha-Morelos  Williams  Davis  0-1  Hampton (1st - 15:54)  Jan. 21  ARKANSAS  Gilder  Collins  Hogg  Williams  Davis  1-2  Hampton, Trocha-Morelos (1st - 14:12)  Jan. 21  GEORGIA  Gilder  Gilder  Collins  Trocha-Morelos  Williams  Davis  1-0  Collins, Miller, Vila (1st - 13:21)  Jan. 25  at Ole Miss  Gilder  Collins  Trocha-Morelos  Williams  Davis  1-0  Collins, Miller (1st - 15:59)  Jan. 28  at *18 West Virginia  Gilder  Collins  Trocha-Morelos  Williams  Davis  1-1  Collins, Miller (1st - 14:17)  Jan. 31  VANDERBILT  Gilder  Collins  Trocha-Morelos  Williams  Davis  1-2  Hampton (1st - 14:58)  Feb. 4  at LSU  Gilder  Hampton  Trocha-Morelos  Williams  Davis  1-0  Hogg (1st - 15:59)  Hogg (1st - 15:59)  Feb. 11  at *17 Florida  Gilder  Gilder  Hampton  Trocha-Morelos  Williams  Davis  2-0  Hogg (1st - 15:39)  Feb. 11  at *17 Florida  Gilder  Hampton  Trocha-Morelos  Williams  Davis  2-1  Hogg (1st - 14:14)  Feb. 16  at Vanderbilt  Gilder  Hampton  Trocha-Morelos  Williams  Davis  2-2  Miller (1st - 15:38)	Jan. 7	at South Carolina	Gilder	Collins	Hogg	Williams	Davis	0-1	Trocha-Morelos (1st - 14:54)
Jan. 17 ARKANSAS  Gilder Collins Hogg Williams Davis 1-2 Hampton, Trocha-Morelos [1st-14:12]  Jan. 21 GEORGIA  Gilder Hogg Trocha-Morelos Williams Davis 1-0 Collins, Miller, Vila [1st-13:21]  Jan. 25 at Ole Miss  Gilder Collins Trocha-Morelos Williams Davis 1-0 Collins, Miller (1st-15:59)  Jan. 28 at #18 West Virginia  Gilder Collins Trocha-Morelos Williams Davis 1-1 Collins, Miller (1st-14:17)  Jan. 31 VANDERBILT  Gilder Collins Trocha-Morelos Williams Davis 1-2 Hampton (1st-14:58)  Feb. 4 at LSU  Gilder Hampton Trocha-Morelos Williams Davis 1-0 Hogg (1st-15:05)  Feb. 8 MISSOURI  Gilder Hampton Trocha-Morelos Williams Davis 2-0 Hogg (1st-15:39)  Feb. 11 at #17 Florida  Gilder Hampton Trocha-Morelos Williams Davis 2-1 Hogg (1st-14:14)  Feb. 16 at Vanderbilt  Gilder Hampton Trocha-Morelos Williams Davis 2-2 Miller (1st-15:38)	<u>Jan. 11</u>	LSU	Gilder	Collins	Hogg	Williams	Davis	1-1	Trocha-Morelos (1st - 15:14)
Jan. 21 GEORGIA  Gilder Hogg Trocha-Morelos Williams Davis 1-0 Collins, Miller, Vila (1st - 13:21)  Jan. 25 at Ole Miss  Gilder Collins Trocha-Morelos Williams Davis 1-0 Collins, Miller (1st - 15:59)  Jan. 28 at #18 West Virginia  Gilder Collins Trocha-Morelos Williams Davis 1-1 Collins, Miller (1st - 14:17)  Jan. 31 VANDERBILT  Gilder Collins Trocha-Morelos Williams Davis 1-2 Hampton (1st - 14:58)  Feb. 4 at LSU  Gilder Hampton Trocha-Morelos Williams Davis 1-0 Hogg (1st - 15:05)  Feb. 8 MISSOURI  Gilder Hampton Trocha-Morelos Williams Davis 2-0 Hogg (1st - 15:39)  Feb. 11 at #17 Florida  Gilder Hampton Trocha-Morelos Williams Davis 2-1 Hogg (1st - 14:14)  Feb. 16 at Vanderbilt  Gilder Hampton Trocha-Morelos Williams Davis 2-2 Miller (1st - 15:38)	Jan. 14	at Mississippi State	Collins	Hogg	Trocha-Morelos	Williams	Davis	0-1	Hampton (1st - 15:54)
Jan. 25 at Ole Miss  Gilder  Collins  Trocha-Morelos  Williams  Davis  1-0  Collins, Miller (1st - 15:59)  Jan. 28 at #18 West Virginia  Gilder  Collins  Trocha-Morelos  Williams  Davis  1-1  Collins, Miller (1st - 14:17)  Jan. 31  VANDERBILT  Gilder  Collins  Trocha-Morelos  Williams  Davis  1-2  Hampton (1st - 14:58)  Feb. 4  at LSU  Gilder  Hampton  Trocha-Morelos  Williams  Davis  1-0  Hogg (1st - 15:05)  Hogg (1st - 15:39)  Feb. 11  at #17 Florida  Gilder  Hampton  Trocha-Morelos  Williams  Davis  2-0  Hogg (1st - 15:39)  Feb. 11  at #17 Florida  Gilder  Hampton  Trocha-Morelos  Williams  Davis  2-1  Hogg (1st - 14:14)  Feb. 16  at Vanderbilt  Gilder  Hampton  Trocha-Morelos  Williams  Davis  2-2  Miller (1st - 15:38)	Jan. 17	ARKANSAS	Gilder	Collins	Hogg	Williams	Davis	1-2	Hampton, Trocha-Morelos (1st - 14:12)
Jan. 28 at #18 West Virginia  Gilder  Collins  Trocha-Morelos  Williams  Davis  1-1  Collins, Miller (1st - 14:17)  Jan. 31  VANDERBILT  Gilder  Collins  Trocha-Morelos  Williams  Davis  1-2  Hampton (1st - 14:58)  Feb. 4  at LSU  Gilder  Hampton  Trocha-Morelos  Williams  Davis  1-0  Hogg (1st - 15:05)  Feb. 8  MISSOURI  Gilder  Hampton  Trocha-Morelos  Williams  Davis  2-0  Hogg (1st - 15:39)  Feb. 11  at #17 Florida  Gilder  Hampton  Trocha-Morelos  Williams  Davis  2-1  Hogg (1st - 14:14)  Feb. 16  at Vanderbilt  Gilder  Hampton  Trocha-Morelos  Williams  Davis  2-2  Miller (1st - 14:17)  At #17 Florida  Gilder  Hampton  Trocha-Morelos  Williams  Davis  2-2  Miller (1st - 15:38)	Jan. 21	GEORGIA	Gilder	Hogg	Trocha-Morelos	Williams	Davis	1-0	Collins, Miller, Vila (1st - 13:21)
Jan. 31VANDERBILTGilderCollinsTrocha-MorelosWilliamsDavis1-2Hampton (1st - 14:58)Feb. 4at LSUGilderHamptonTrocha-MorelosWilliamsDavis1-0Hogg (1st - 15:05)Feb. 8MISSOURIGilderHamptonTrocha-MorelosWilliamsDavis2-0Hogg (1st - 15:39)Feb. 11at **17 FloridaGilderHamptonTrocha-MorelosWilliamsDavis2-1Hogg (1st - 14:14)Feb. 16at VanderbiltGilderHamptonTrocha-MorelosWilliamsDavis2-2Miller (1st - 15:38)	Jan. 25	at Ole Miss	Gilder	Collins	Trocha-Morelos	Williams	Davis	1-0	Collins, Miller (1st - 15:59)
Feb. 4 at LSU Gilder Hampton Trocha-Morelos Williams Davis 1-0 Hogg (1st - 15:05) Feb. 8 MISSOURI Gilder Hampton Trocha-Morelos Williams Davis 2-0 Hogg (1st - 15:39) Feb. 11 at #17 Florida Gilder Hampton Trocha-Morelos Williams Davis 2-1 Hogg (1st - 14:14) Feb. 16 at Vanderbilt Gilder Hampton Trocha-Morelos Williams Davis 2-2 Miller (1st - 15:38)	Jan. 28	at <sup>#18</sup> West Virginia	Gilder	Collins	Trocha-Morelos	Williams	Davis	1-1	Collins, Miller (1st - 14:17)
Feb. 8     MISSOURI     Gilder     Hampton     Trocha-Morelos     Williams     Davis     2-0     Hogg (1st - 15:39)       Feb. 11     at **17 Florida     Gilder     Hampton     Trocha-Morelos     Williams     Davis     2-1     Hogg (1st - 14:14)       Feb. 16     at Vanderbilt     Gilder     Hampton     Trocha-Morelos     Williams     Davis     2-2     Miller (1st - 15:38)	Jan. 31	VANDERBILT	Gilder	Collins	Trocha-Morelos	Williams	Davis	1-2	Hampton (1st - 14:58)
Feb. 11 at #17 Florida Gilder Hampton Trocha-Morelos Williams Davis 2-1 Hogg (1st - 14:14)  Feb. 16 at Vanderbilt Gilder Hampton Trocha-Morelos Williams Davis 2-2 Miller (1st - 15:38)	Feb. 4	at LSU	Gilder	Hampton	Trocha-Morelos	Williams	Davis	1-0	Hogg (1 <sup>st</sup> - 15:05)
Feb. 16 at Vanderbilt Gilder Hampton Trocha-Morelos Williams Davis 2-2 Miller (1st - 15:38)	Feb. 8	MISSOURI	Gilder	Hampton	Trocha-Morelos	Williams	Davis	2-0	Hogg (1st - 15:39)
	Feb. 11	at <sup>#17</sup> Florida	Gilder	Hampton	Trocha-Morelos	Williams	Davis	2-1	Hogg (1st - 14:14)
Feb. 18 AUBURN Gilder Hampton Trocha-Morelos Williams Davis 3-2 Eubanks (1st - 15:41)	Feb. 16	at Vanderbilt	Gilder	Hampton	Trocha-Morelos	Williams	Davis	2-2	Miller (1st - 15:38)
	Feb. 18	AUBURN	Gilder	Hampton	Trocha-Morelos	Williams	Davis	3-2	Eubanks (1st - 15:41)

Starting Combinations: 7

1st Off Bench Leader: Williams (11), Hampton (5), Vila (5), Trocha-Morelos (4), Collins (3), Hogg (3), Miller (3), Smith (2), Eubanks (1)

(i) - indicates injury substitution

# **TECHNICALS / FOUL OUTS**

DATE	OPPONENT	RESULT	A&M TECH (2)	OPP TECH (0)	A&M DQ (6)	OPP DQ (9)
Nov. 11	NW STATE	W, 72-44	_	_	_	Joseph (2 <sup>nd</sup> , 5:10)
Nov. 14	AMERICAN	W, 76-53	_	_	_	
Nov. 18	USC	L, 65-63	_	_	_	_
Nov. 24	vs CSUN	W, 95-73	_	_	_	Johns (2 <sup>nd</sup> , 12:28)
Nov. 25	vs Virginia Tech	W, 68-65	_	_	_	_
Nov. 27	vs #14 UCLA	L, 74-67	Williams (2 <sup>nd</sup> , 13:20)	_	_	
Dec. 5	A&M-CORPUS CHRISTI	W, 86-69	_	_	_	Thomas (2 <sup>nd</sup> , 2:46)
Dec. 7	DENVER	W, 80-58	_	_	_	Amigo (2 <sup>nd</sup> , 9:23); Mackey (2 <sup>nd</sup> , 6:40)
Dec. 10	SOUTH CAROLINA ST	W, 83-76	_	_	_	Riley (2 <sup>nd</sup> , 1:56)
Dec. 17	vs <sup>#19</sup> Arizona	L, 67-63	_	_	_	
Dec. 21	SAINT FRANCIS	W, 81-58	_	_	_	
Dec. 29	TENNESSEE	L, 73-63	_	_	_	
Jan. 3	at #6 Kentucky	L, 100-58	_	_	Gilder (2 <sup>nd</sup> , 9:42)	
<u>Jan.</u> 7	at South Carolina	L, 79-68	_	_	_	_
Jan. 11	LSU	W, 92-62	_	_	_	
Jan. 14	at Mississippi State	L, 67-59	_	_	Williams (2 <sup>nd</sup> , 0:34)	
Jan. 17	ARKANSAS	L, 62-60	_	_	Collins (2 <sup>nd</sup> , 2:26)	<del>-</del>
Jan. 21	GEORGIA	W, 63-62	_	_	Collins (2 <sup>nd</sup> , 2:26)	Ogbeide (2 <sup>nd</sup> , 3:26); Edwards (2 <sup>nd</sup> , 2:33)
						Parker (2 <sup>nd</sup> , 1:03);
<u>Jan. 25</u>	at Ole Miss	W, 80-76	Davis (2 <sup>nd</sup> , 15:59)	_	_	<del>-</del>
Jan. 28	at #18 West Virginia	L, 81-77	_	_	Trocha-Morelos (2 <sup>nd</sup> , 0:05)	
Jan. 31	VANDERBILT	L, 68-54	_		_	_
Feb. 4	at LSU	W, 85-73	_	_	_	<del>-</del>
Feb. 8	MISSOURI	W, 76-73	_	_	_	
Feb. 11	at <sup>#17</sup> Florida	L, 71-62	_	_	Hogg (2 <sup>nd</sup> , 0:14)	_
Feb. 16	at Vanderbilt	L, 72-67	_	_	_	
Feb. 18	AUBURN	W, 81-62	_	_	Davis (2 <sup>nd</sup> , 2:06)	_

### **SEASON SUPERLATIVES**

### **TEXAS A&M**

### **TEAM GAME HIGHS**

Points	95	vs CSUN (11/24/16)
Field Goals Made	34	vs LSU (1/11/17)
		vs CSUN (11/24/16)
Field Goal Att.	67	at Vanderbilt (2/16/17)
Field Goal Pct	.689 (31-45)	vs Auburn (2/18/17)
3-Point FG Made	11	vs South Carolina (1/7/17)
3-Point FG Att.	26	vs Denver (12/7/16)
3-Pt FG Pct	.643 (9-14)	vs Auburn (2/18/17)
Free Throws Made	23	vs SC State (12/10/16)
Free Throw Att.	37	vs SC State (12/10/16)
Free Throw Pct	.909 (10-11)	at Florida (2/11/17)
Rebounds	49	vs Virginia Tech (11/25/16)
Assists	24	vs LSU (1/11/17)
Steals	11	at Florida (2/11/17)
		vs Georgia (1/21/17)
Blocked Shots	11	vs LSU (1/11/17)
Turnovers	25	vs South Carolina (1/7/17)
		vs Kentucky (1/3/17)
Fouls	23	vs Kentucky (1/3/17)

### **TEAM GAME LOWS**

Points	54	vs Vanderbilt (1/31/17)
Field Goals Made	19	vs Arkansas (1/17/17)
Field Goal Att.	45	vs Auburn (2/18/17)
Field Goal Pct	.344 (21-61)	vs Tennessee (12/29/16)
3-Point FG Made	1	vs Mississippi State (1/14/17)
3-Point FG Att.	10	vs Arizona (12/17/16)
3-Pt FG Pct	.071 (1-14)	vs Mississippi State (1/14/17)
Free Throws Made	3	vs South Carolina (1/7/17)
		vs Virginia Tech (11/25/16)
Free Throw Att.	5	at South Carolina (1/7/17)
Free Throw Pct	.375 (3-8)	vs Virginia Tech (11/25/16)
Rebounds	28	vs Kentucky (1/3/17)
Assists	9	at Florida (2/11/17)
Steals	2	vs Kentucky (1/3/17)
Blocked Shots	2	vs Tennessee (12/29/16)
Turnovers	4	vs Denver (12/7/16)
Fouls	8	vs Vanderbilt (1/31/17)

### **PLAYER GAME HIGHS**

Points	25	Tyler Davis at Vanderbilt (2/16/17)
		DJ Hogg vs South Carolina (1/7/17)
	Ty	vler Davis vs A&M Corpus Christi (12/5/16)
		DJ Hogg vs CSUN (11/24/16)
Field Goals Made	11	Tyler Davis at Vanderbilt (2/16/17)
Field Goal Att.	19	DJ Hogg vs Georgia (1/21/17)
FG Pct (min 5 made)	1.000 (6-6)	Tonny Trocha-Morelos vs Denver (12/7/16)
	(5-5) R	obert Williams vs South Carolina State (12/10/16)
3-Point FG Made	7	DJ Hogg vs South Carolina (1/7/17)
3-Point FG Att.	11	DJ Hogg vs USC (11/18/16)
3-Pt FG Pct (min 5 made)	0.833 (5-6)	JC Hampton at West Virginia (1/28/17)
Free Throws Made	7	Admon Gilder vs LSU (1/11/17)
		Tyler Davis vs A&M Corpus Christi (12/5/16)
Free Throw Att.	13	Tyler Davis vs SC State (12/10/16)
FT Pct (min 5 made)	1.000 (6-6)	Admon Gilder vs Ole Miss (1/25/17)
	(6-6)	Tyler Davis vs Arkansas (1/17/17)
	(6-6)	JC Hampton vs LSU (1/11/17)
Rebounds	18	Tyler Davis at West Virginia (1/28/17)
Assists	9	DJ Hogg vs A&M Corpus Christi (12/5/16)
Steals	5	Gilder at Florida (2/11/17)
Blocked Shots	6	Robert Williams vs Auburn (2/18/17)

### **OPPONENTS**

### **TEAM GAME HIGHS**

Points	100	Kentucky (1/3/17)
Field Goals Made	33	Kentucky (1/3/17)
Field Goal Att.	70	South Carolina (1/7/17)
Field Goal Pct	.524 (33-63)	UCLA (11/27/16)
3-Point FG Made	13	Kentucky (1/3/17)
3-Point FG Att.	28	Virginia Tech (11/25/16)
3-Pt FG Pct	.545 (6-11)	SC State (12/10/16)
Free Throws Made	24	Mississippi State (1/14/17)
Free Throw Att.	30	Mississippi State (1/14/17)
Free Throw Pct	1.000 (13-13)	LSU (2/4/17)
	(6-6)	A&M Corpus Christi (12/5/16)
Rebounds	47	USC (11/18/16)
Assists	20	Missouri (2/8/16)
Steals	12	Auburn (2/18/17)
Blocked Shots	9	Tennessee (12/29/16)
Turnovers	18	Northwestern State (11/11/16)
Fouls	26	SC State (12/10/16)

### **TEAM GAME LOWS**

Points	44	Northwestern State (11/11/16)
Field Goals Made	12	Northwestern State (11/11/16)
Field Goal Att.	43	Northwestern State (11/11/16)
Field Goal Pct	.279 (12-43)	Northwestern State (11/11/16)
3-Point FG Made	3	LSU (1/11/17)
		Arizona (12/17/16)
3-Point FG Att.	11	Georgia (1/21/17)
3-Pt FG Pct	.192 (5-26)	USC (11/18/16)
Free Throws Made	3	Vanderbilt (1/31/17)
Free Throw Att.	3	Vanderbilt (1/31/17)
Free Throw Pct	.462 (6-13)	UCLA (11/27/16)
Rebounds	23	Ole Miss (1/25/17)
		Mississippi State (1/14/17)
Assists	8	Northwestern State (11/11/16)
Steals	2	LSU (2/4/17)
Blocked Shots	0	LSU (1/11/17)
		Saint Francis (12/21/16)
Turnovers	6	South Carolina (1/7/17)
Fouls	9	Vanderbilt (1/31/17)

### **PLAYER GAME HIGHS**

26	Malik Monk of Kentucky (1/3/17)
10	Mustapha Heron of Auburn (2/18/17)
17	Mustapha Heron of Auburn (2/18/17)
.750 (6-8)	Rakym Felder of South Carolina (1/7/17)
6	twice, last by Edward Stephens vs SC State (12/10/16)
11	twice, last by Edward Stephens vs SC State (12/10/16)
1.000 (3-3)	three times, last by Manuale Watkins of Arkansas (1/17/17)
11	Lamar Peters of Mississippi State (1/14/17)
12	Esa Ahmad of West Virginia (1/28/17)
	Daryl Macon of Arkansas (1/17/17)
1.000 (11-11	Lamar Peters of Mississippi State (1/14/17)
(9-9)	Brandon Sampson (2/4/17)
(8-8)	Lamonte Turner of Tennessee (12/29/16)
(6-6)	Rawle Alkins of Arizona (12/17/16)
16	Duop Reath of LSU (2/4/17)
10	Lonzo Ball of UCLA (11/27/16)
5 three	times, last by Lamar Peters of Mississippi State (1/14/17)
6	Grant Williams of Tennessee (12/29/16)
	10 17 .750 (6-8) 6 11 1.000 (3-3) 11 12 1.000 (11-11 (9-9) (8-8) (6-6) 16 10 5 three

### **BOX SCORES**

11/11

### **Game #1:** A&M 72, Northwestern St. 44 (College Station)

Northwestern State 44 ● 0-1															
			Total	3-Ptr		Rel	ooun	ds							
##	Player		FG-FGA	FG-FGA	FT-FTA	Off	Def	Tot	PF	TP	Α	TO	Blk	Stl	Min
00	Tra'von Joseph	*	1-2	0-0	0-0	0	1	1	5	2	2	0	0	1	16
01	Iziahiah Sweeney	*	1-3	0-0	0-0	2	2	4	2	2	0	1	0	0	21
03	Devonte Hall	*	0-3	0-1	1-2	0	1	1	1	1	2	1	0	2	23
20	Ishmael Lane	*	3-10	0-0	2-4	2	2	4	1	8	1	5	1	0	24
23	Zeek Woodley	*	2-9	2-5	4-6	0	1	1	1	10	1	0	0	1	24
02	Josh Boyd		1-5	1-2	4-6	0	1	1	4	7	1	6	0	0	17
10	Reginald Kissoonlal		2-2	2-2	0-0	1	1	2	1	6	0	1	0	1	12
15	Malik Metoyer		0-2	0-0	2-2	0	2	2	2	2	0	1	0	0	15
21	Sabri Thompson		0-3	0-1	2-4	1	3	4	0	2	1	0	0	2	17
34	Jordan Bell		0-1	0-1	0-0	0	3	3	0	0	0	1	0	0	10
40	Tanner Hamilton		2-3	0-1	0-0	1	1	2	2	4	0	1	0	0	12
44	Bailey Walker		0-0	0-0	0-0	0	0	0	2	0	0	1	0	0	9
	Team					2	2	4							
	Totals		12-43	5-13	15-24	9	20	29	21	44	8	18	1	7	200

FG % 1st Half: 5-23 21.7% 2nd half: 7-20 35.0% Game: 12-43 27.9% 3FG % 1st Half: 4-10 40.0% 2nd half: 1-3 33.3% Game: 5-13 38.5% FT % 1st Half: 7-8 87.5% 2nd half: 8-16 50.0% Game: 15-24 62.5%

#### Texas A&M 72 ● 1-0

			Total	3-Ptr		Rei	ooun	ids į							
##	Player		FG-FGA	FG-FGA	FT-FTA	Off	Def	Tot	PF	TP	Α	TO	Blk	Stl	Min
01	DJ Hogg	*	3-8	1-5	0-0	2	2	4	2	7	3	1	1	2	25
03	Admon Gilder	*	3-7	2-4	0-0	2	2	4	2	8	5	3	0	0	24
05	JC Hampton	*	2-3	0-1	2-2	0	1	1	1	6	2	3	0	0	22
10	Tonny Trocha-Morelos	*	5-6	0-1	1-2	1	3	4	1	11	1	1	1	1	19
34	Tyler Davis	*	5-11	0-1	6-10	7	3	10	1	16	2	1	1	0	21
00	Kobie Eubanks		1-4	0-3	0-1	1	0	1	0	2	0	0	0	0	4
02	Eric Vila		2-7	1-5	0-1	1	4	5	2	5	3	0	0	1	21
12	Chris Collins		0-2	0-2	0-0	0	1	1	3	0	0	2	0	0	8
23	Caleb Smith		2-4	1-2	1-2	0	1	1	2	6	0	0	0	1	13
33	Chase Carlton		0-0	0-0	0-1	0	0	0	1	0	2	0	0	1	10
42	Tavario Miller		2-4	0-0	1-3	3	4	7	3	5	0	0	1	1	13
44	Robert Williams		3-5	0-0	0-0	1	6	7	1	6	1	1	5	0	20
	Team					1	0	1							
	Totals		28-61	5-24	11-22	19	27	46	19	72	19	12	9	7	200

Officials: Doug Shows, Byron Jarrett, Nathan Bemis Technical fouls: Northwestern State-None. Texas A&M-None. Attendance: 7539

Score by periods	1st	2nd	Total
Northwestern State	21	23	44
Texas A&M	33	39	72

Points	In Paint	Off T/O	2nd Chance	Fast Break	Bench
			Chance		
NWST	8	16	7	0	21
TAMU	42	22	21	8	24

### Game #3: USC 65, A&M 63 (College Station)

11/18

### USC 65 • 3-0

				Total	3-Ptr		Rel	oour	ıds							
i	##	Player		FG-FGA	FG-FGA	FT-FTA	Off	Def	Tot	PF	TP	Α	TO	Blk	Stl	Min
-	00	Shaqquan Aaron *	k	2-7	0-3	0-0	0	0	0	2	4	1	2	1	1	19
	04	Chimezie Metu *	ĸ	5-9	0-0	4-5	4	5	9	2	14	1	2	1	0	29
	11	Jordan McLaughlin *	k	6-13	1-4	0-0	1	4	5	2	13	4	1	0	0	35
- 2	25	Bennie Boatwrighrt	k	3-13	1-8	2-2	3	3	6	1	9	0	3	0	1	31
	30	Elijah Stewart *	k	4-14	2-6	1-2	5	6	11	4	11	2	2	1	0	33
	01	Charles Buggs		0-0	0-0	0-0	0	1	1	2	0	0	1	0	0	5
(	)2	Jonah Mathews		0-1	0-1	0-0	0	1	1	0	0	0	0	0	1	11
	03	Harrison Henderson		0-0	0-0	0-0	0	0	0	0	0	0	0	0	0	1
- 2	22	De'Anthony Melton		3-7	1-4	1-2	2	4	6	0	8	2	0	1	3	23
	31	Nick Rakocevic		1-3	0-0	4-4	0	0	0	2	6	0	0	1	0	13
		Team					2	6	8							
		Totals	T	24-67	5-26	12-15	17	30	47	15	65	10	11	5	6	200

FG % 1st Half: 13-40 22.5% 2nd half: 11-27 40.7% Game: 24-67 35.8% 3FG % 1st Half: 4-16 25.0% 2nd half: 1-10 10.0% Game: 5-26 19.2% FT % 1st Half: 1-1 10.0.0 2nd half: 11-14 78.6% Game: 12-15 80.0%

### Texas A&M 63 • 2-1

			Total	3-Ptr		Rel	oour	ıds į							
##	Player		FG-FGA	FG-FGA	FT-FTA	Off	Def	Tot	PF	TP	Α	TO	Blk	Stl	Min
01	DJ Hogg	*	6-16	5-11	0-0	3	2	5	1	17	1	1	2	1	35
03	Admon Gilder	*	2-10	0-5	4-7	0	4	4	3	8	4	1	0	4	39
05	JC Hampton	*	1-6	0-3	0-1	0	3	3	2	2	4	1	0	0	30
10	Tonny Trocha-Morelos	*	6-14	1-2	2-4	3	4	7	0	15	1	0	1	1	30
34	Tyler Davis	*	3-5	0-0	2-3	2	6	8	4	8	3	4	2	1	24
02	Eric Vila		0-1	0-0	0-0	0	3	3	1	0	0	3	0	0	8
23	Caleb Smith		0-1	0-0	0-0	0	1	1	0	0	0	0	0	0	7
42	Tavario Miller		1-1	0-0	0-0	0	0	0	1	2	0	0	0	0	10
44	Robert Williams		5-9	0-2	1-1	2	5	7	4	11	0	2	1	0	17
	Team					5	1	6							
	Totals		24-63	6-23	9-16	15	29	44	16	63	13	12	6	7	200

FG % 1st Half: 10-29 34.5% 2nd half: 14-34 41.2% Game: 24-63 38.1% 3FG % 1st Half: 2-8 25.0% 2nd half: 4-15 26.7% Game: 6-23 26.1% FT% 1st Half: 7-10 70.0% 2nd half: 2-6 33.3% Game: 9-16 56.1%

Deadball Rebounds

Officials: Mike Reed, Mike Scypher, Randy McCall Technical fouls: USC-None. Texas A&M-None.

Attendance: 8749

Score by periods	1st	2nd	Total
USC	31	34	65
Texas A&M	29	34	63

	In	Off	2nd	Fast	
Points	Paint	T/O	Chance	Break	Bench
USC	32	16	12	11	14
TAMU	30	8	21	6	13
	USC	Points Paint USC 32	Points Paint T/O USC 32 16	Points Paint T/O Chance USC 32 16 12	Points Paint T/O Chance Break USC 32 16 12 11

### Game #2: A&M 76, American 53 (College Station)

Total 3-Dtr

11/14

#### American 53 • 0-2

		TOLAI	3-PLF		Rei	Jour	ius ,							
##	Player	FG-FGA	FG-FGA	FT-FTA	Off	Def	Tot	PF	TP	Α	TO	Blk	Stl	Min
00	Sa'eed Nelson *	4-8	0-2	4-7	1	1	2	3	12	5	2	0	2	31
02	Delante Jones *	8-16	2-5	0-0	3	4	7	0	18	1	7	0	0	32
03	James Washington *	3-11	2-6	0-0	1	1	2	0	8	0	0	0	1	24
13	Leon Tolksdorf *	1-5	1-5	0-0	2	2	4	2	3	0	1	1	1	26
23	Mark Gasperini *	3-11	0-1	0-0	1	1	2	4	6	1	2	0	1	22
04	Alex Paquin	0-0	0-0	0-0	0	0	0	0	0	1	0	0	0	5
20	Charlie Jones	1-2	1-1	0-0	1	5	6	1	3	3	0	0	0	23
21	Jalen Rhea	1-5	1-5	0-0	1	0	1	1	3	0	2	0	0	17
22	Matt Cimino	0-1	0-0	0-0	0	2	2	4	0	1	1	0	0	9
35	Andrija Matic	0-1	0-0	0-0	2	2	4	0	0	0	1	0	0	11
	Team				2	1	3							
	Totals	21-60	7-25	4-7	14	19	33	15	53	12	16	1	5	200

Dohounda

FG % 1st Half: 8-27 29.6% 2nd half: 13-33 39.4% 3FG % 1st Half: 2-11 18.2% 2nd half: 5-14 35.7% FT % 1st Half: 2-4 50.0% 2nd half: 2-3 66.7% Game: 21-60 35.0% Game: 7-25 28.0% Game: 4-7 57.1%

#### Texas A&M 76 • 2-0

			Total	3-Ptr		Rel	ooun	ds							
##	Player		FG-FGA	FG-FGA	FT-FTA	Off	Def	Tot	PF	TP	Α	TO	Blk	Stl	Min
01	DJ Hogg	*	5-11	2-3	0-1	2	7	9	1	12	4	4	1	2	31
03	Admon Gilder	*	4-7	0-2	1-1	2	3	5	3	9	5	4	2	1	29
05	JC Hampton	*	2-5	2-5	1-2	0	2	2	2	7	1	0	0	0	27
10	Tonny Trocha-Morelos	*	0-4	0-2	0-0	0	1	1	2	0	0	0	1	0	18
34	Tyler Davis	*	6-7	0-0	5-6	2	2	4	2	17	1	2	0	1	20
00	Kobie Eubanks		0-0	0-0	0-0	0	2	2	0	0	0	0	0	0	1
02	Eric Vila		3-5	2-2	0-0	0	3	3	1	8	2	1	0	0	17
23	Caleb Smith		3-4	0-0	0-0	0	1	1	1	6	1	0	0	1	16
33	Chase Carlton		0-1	0-0	0-0	0	1	1	1	0	0	1	0	0	7
42	Tavario Miller		3-5	0-0	1-1	1	2	3	2	7	1	1	0	0	14
44	Robert Williams		4-7	0-0	2-2	0	2	2	0	10	2	1	2	0	20
	Team					2	0	2							
	Totals		30-56	6-14	10-13	9	26	35	15	76	17	14	6	5	200

FG % 1st Half: 17-30 56.7% 2nd half: 13-26 50.0% Game: 30-56 53.6% 3FG % 1st Half: 47 57.1% 2nd half: 2-7 28.6% Game: 6-14 42.9% FT% 1st Half: 3-5 60.0% 2nd half: 7-8 87.5% Game: 10-13 76.9%

Officials: Gerry Pollard, Darron George, Rusty Phillips Technical fouls: American-None. Texas A&M-None. Attendance: 6043

 
 1st
 2nd
 Total

 20
 33
 53

 41
 35
 76
 Score by periods American Texas A&M

	In	Off	2nd	Fast	
Points	Paint	T/O	Chance	Break	Bench
AMERIC	22	14	17	2	6
TAMII	44	21	12	٥	31

### Game #4: A&M 95, CSUN 73 (Fullerton, CA)

11/24

Deadball Rebounds 1

### Texas A&M 95 • 3-1

		lotai	3-Ptr		. Kei	Journ	us .							
##	Player	FG-FGA	FG-FGA	FT-FTA	Off	Def	Tot	PF	TP	Α	TO	Blk	Stl	Min
01	DJ Hogg f	9-12	3-4	4-5	2	1	3	2	25	3	1	0	2	18
10	Tonny Trocha-Morelos f	3-5	1-2	2-2	1	1	2	0	9	2	0	1	0	18
34	Tyler Davis c	2-3	0-0	4-6	1	3	4	1	8	3	3	2	0	19
03	Admon Gilder g	7-11	1-3	2-2	3	4	7	2	17	5	1	1	3	27
05	JC Hampton g	3-5	3-5	0-0	0	2	2	3	9	1	0	0	0	18
00	Kobie Eubanks	0-1	0-1	0-0	0	0	0	1	0	0	0	0	0	4
02	Eric Vila	2-6	0-1	2-2	1	3	4	1	6	2	1	0	2	22
11	Mark French	0-1	0-0	0-0	0	0	0	1	0	0	1	0	0	2
12	Chris Collins	1-2	0-1	0-0	0	1	1	1	2	0	0	0	0	8
20	Kyle Nugent	0-0	0-0	0-0	0	0	0	0	0	0	0	0	0	1
22	Frank Byers	0-0	0-0	0-0	0	0	0	0	0	0	0	0	0	1
23	Caleb Smith	0-2	0-1	0-1	0	5	5	1	0	2	1	0	0	19
33	Chase Carlton	0-1	0-1	0-0	0	1	1	4	0	3	0	0	0	12
42	Tavario Miller	3-9	0-0	2-6	5	2	7	3	8	0	3	0	0	16
44	Robert Williams	4-6	0-0	3-3	2	5	7	1	11	0	1	4	2	15
	Team				2	1	3							
	Totals	34-64	8-19	19-27	17	29	46	21	95	21	12	8	9	200

FG % 1st Half: 20-34 58.8% 2nd half: 14-30 46.7% Game: 34-64 53.1% 3FG % 1st Half: 6-12 50.0% 2nd half: 2-7 28.6% Game: 8-19 42.1% FT % 1st Half: 7-8 87.5% 2nd half: 12-19 63.2% Game: 19-27 70.4%

#### CSUN 73 • 2-3

			Total	3-Ptr		Ret	oun	ds							
##	Player		FG-FGA	FG-FGA	FT-FTA	Off	Def	Tot	PF	TP	Α	TO	Blk	Stl	Min
02	Rakim Lubin	f	2-5	0-0	0-0	1	0	1	4	4	0	1	0	0	12
45	Dylan Johns	С	2-4	0-0	0-0	1	0	1	5	4	2	1	2	0	12
00	Kendall Smith	g	3-9	1-5	0-2	1	2	3	0	7	4	4	0	2	27
03	Darin Johnson	g	1-6	1-2	2-2	2	4	6	1	5	1	3	0	1	22
22	Aaron Parks	g	1-6	0-2	6-7	1	2	3	1	8	0	1	0	0	19
01	Micheal Warren		5-8	4-6	5-5	1	2	3	1	19	1	2	2	1	23
04	Tavrion Dawson		6-11	1-2	1-2	3	0	3	2	14	1	1	0	1	28
05	Mahamad Kaba-Camara		1-1	0-0	0-0	0	1	1	3	2	0	0	0	0	14
10	Jason Richardson		1-2	0-0	1-2	0	0	0	1	3	0	0	0	1	8
23	Jerron Wilbut		2-7	1-3	2-2	0	3	3	2	7	3	0	0	1	17
24	Reggie Theus Jr.		0-4	0-1	0-2	0	1	1	1	0	3	0	0	0	16
42	Blair Orr		0-1	0-0	0-0	1	0	1	0	0	0	0	0	0	2
	Team					3	2	5							
	Totals		24-64	8-21	17-24	14	17	31	21	73	15	13	4	7	200

FG % 1st Half: 9-28 32.1% 2nd half: 15-36 41.7% Game: 24-64 37.5% 3FG % 1st Half: 2-6 33.3% 2nd half: 6-15 40.0% Game: 8-21 38.1% FT % 1st Half: 8-9 88.9% 2nd half: 9-15 60.0% Game: 17-24 70.8%

Deadball Rebounds

Officials: Ted Valentine, Eric Curry, Kevin Brill Technical fouls: Texas A&M-None. CSUN-None Attendance: 3816 Game 1 of the 2016 Wooden Legacy

ore by periods	1st	2nd	Total		In	Off	2nd	Fast
Texas A&M	53	42	95	Points	Paint	T/O	Chance	Break
CSUN	28	45	73	TAMU CSUN	40 26	21 12	24 11	4 6

### Game #5: A&M 68, Virginia Tech 65 (Fullerton, CA)

### 11/25

**Game #6:** #14 UCLA 74, A&M 67 (Anaheim, CA)

Total 3-Ptr

11/27

Deadball

Rebounds 2,1

#### Texas A&M 68 • 4-1

			Total	3-Ptr	1 1 1 1 1 1 1 1 1 1 1 1 1 1 1 1 1 1 1 1										
##	Player		FG-FGA	FG-FGA	FT-FTA	Off	Def	Tot	PF	TP	Α	TO	Blk	Stl	Min
01	DJ Hogg	f	7-13	3-5	0-1	2	8	10	2	17	4	2	1	0	34
10	Tonny Trocha-Morelos	f	3-10	0-3	1-2	2	3	5	1	7	0	2	0	0	21
34	Tyler Davis	С	6-10	0-0	0-2	3	7	10	2	12	3	1	3	0	29
03	Admon Gilder	g	6-12	1-4	1-2	1	2	3	4	14	7	3	0	1	37
05	JC Hampton	g	0-5	0-3	0-0	0	4	4	2	0	1	2	0	0	22
02	Eric Vila		1-1	1-1	0-0	0	0	0	0	3	1	1	0	1	7
12	Chris Collins		0-2	0-2	0-0	0	1	1	1	0	0	1	0	0	13
23	Caleb Smith		0-0	0-0	0-0	0	1	1	1	0	0	1	0	0	6
42	Tavario Miller		1-1	0-0	0-0	0	3	3	0	2	0	0	0	0	10
44	Robert Williams		6-11	0-1	1-1	5	5	10	0	13	1	0	1	2	21
	Team					2	0	2							
	Totals		30-65	5-19	3-8	15	34	49	13	68	17	13	5	4	200

FG % 1st Half: 11-31 35.5% 2nd half: 19-34 55.9% Game: 30-65 46.2% 3FG % 1st Half: 1-10 10.0% 2nd half: 4-9 44.4% Game: 5-19 26.3% FT % 1st Half: 2-4 50.0% 2nd half: 1-4 25.0% Game: 3-8 37.6%

#### Virginia Tech 65 • 4-1

			Total	3-Ptr		Rel	ooun	ds .							
##	Player		FG-FGA	FG-FGA	FT-FTA	Off	Def	Tot	PF	TP	Α	TO	Blk	Stl	Min
02	Khadim Sy	f	1-2	0-0	0-0	1	2	3	3	2	0	0	0	0	9
05	Justin Robinson	g	4-10	1-3	5-6	0	1	1	1	14	5	2	0	0	36
10	Justin Bibbs	g	0-4	0-2	2-2	0	1	1	1	2	2	0	0	1	28
13	Ahmed Hill	g	6-14	6-11	0-0	0	5	5	2	18	0	0	1	1	29
15	Chris Clarke	g	1-6	0-1	1-2	2	7	9	2	3	3	2	0	1	24
04	Seth Allen		4-10	2-6	0-1	0	2	2	0	10	2	2	0	0	28
32	Zach LeDay		4-11	0-2	0-0	2	3	5	3	8	0	1	1	1	35
42	Ty Outlaw		2-3	2-3	2-2	0	1	1	1	8	0	0	0	0	11
	Team					1	2	3							
	Totals		22-60	11-28	10-13	6	24	30	13	65	12	7	2	4	200

FG % 1st Half: 12-30 40.0% 2nd half: 10-30 33.3% Game: 22-60 36.7% 3FG % 1st Half: 7-15 46.7% 2nd half: 4-13 30.8% Game: 11-28 39.3% FT % 1st Half: 7-8 87.5% 2nd half: 3-5 60.0% Game: 10-13 76.9%

Officials: Tom Eades, Mike Greenstein, Earl Walton Technical fouls: Texas A&M-None. Virginia Tech-None. Attendance: 5163 Game 6 of the 2016 Wooden Legacy Semifinals

Score by periods	1st	2nd	Total
Texas A&M	25	43	68
Virginia Tech	38	27	65

			Total	J-F ti		1/61	Journ	ius .							
##	Player		FG-FGA	FG-FGA	FT-FTA	Off	Def	Tot	PF	TP	Α	TO	Blk	Stl	Min
01	DJ Hogg	f	4-18	0-8	0-0	2	4	6	3	8	4	2	0	1	36
34	Tyler Davis	f	7-13	0-0	2-5	5	3	8	2	16	1	3	0	3	27
10	Tonny Trocha-Morelos	С	4-8	3-6	0-0	4	5	9	1	11	1	1	0	0	30
03	Admon Gilder	g	6-12	3-6	2-3	0	5	5	2	17	3	4	0	3	37
05	JC Hampton	g	1-5	1-2	0-0	0	1	1	2	3	2	1	0	2	33
02	Eric Vila		0-1	0-0	0-2	0	0	0	0	0	0	0	0	0	9
12	Chris Collins		0-0	0-0	0-0	0	0	0	0	0	0	0	0	0	1
42	Tavario Miller		0-0	0-0	0-0	0	0	0	0	0	0	0	0	0	4
44	Robert Williams		4-8	0-0	4-5	2	1	3	2	12	4	1	3	0	23
	Team					0	4	4							
	Totals		26-65	7-22	8-15	13	23	36	12	67	15	12	3	9	200

Rehounds

Rebounds

FG % 1st Half: 13-31 41.9% 2nd half: 13-34 38.2% Game: 26-65 40.0% 3FG % 1st Half: 3-10 30.0% 2nd half: 4-12 33.3% Game: 7-22 31.8% FT% 1st Half: 5-7 71.4% 2nd half: 3-8 37.5% Game: 8-15 53.8%

Total 3-Ptr

#### UCLA 74 ● 7-0

Texas A&M 67 • 4-2

					resounds									
##	Player	FG-FGA	FG-FGA	FT-FTA	Off	Def	Tot	PF	TP	Α	TO	Blk	Stl	Min
22	TJ Leaf f	6-9	1-1	0-1	3	6	9	3	13	0	2	1	1	32
40	Thomas Welsh c	3-7	0-0	0-0	1	7	8	4	6	0	0	1	0	27
02	Lonzo Ball g	6-14	4-9	0-0	1	4	5	1	16	10	5	3	1	36
10	Isaac Hamilton g	7-15	3-8	0-0	1	6	7	2	17	2	3	1	1	30
20	Bryce Alford g	3-7	2-5	5-6	1	2	3	1	13	3	0	0	2	32
03	Aaron Holiday	2-3	2-3	1-4	0	2	2	0	7	3	4	0	1	23
13	Ike Anigbogu	1-3	0-0	0-0	1	1	2	3	2	0	1	2	0	12
14	Gyorgy Goloman	0-1	0-0	0-2	0	1	1	0	0	1	0	0	0	8
	Team				3	2	5							
	Totals	28-59	12-26	6-13	11	31	42	14	74	19	15	8	6	200

Officials: Tom Eades, Ted Valentine, Tony Padilla Technical fouls: Texas A&M-Robert Williams. UCLA-None. Attendance: 4221

Game 11 of the 2016 Wooden Legacy Championship Game Lonzo Ball named Wooden Legacy MVP

 
 1st
 2nd
 Total

 34
 33
 67

 35
 39
 74
 Score by periods Texas A&M

### Game #7: A&M 86, A&M-Corpus Christi 69 (College Station) 12/5

### A&M Corpus Christi 69 • 5-2

		Total	3-Ptr											
##	Player	FG-FGA	FG-FGA	FT-FTA	Off	Def	Tot	PF	TP	Α	TO	Blk	Stl	Min
02	Cole Martinez *	5-8	4-7	0-0	1	1	2	2	14	0	2	0	0	25
03	Joseph Kilgore *	2-11	0-3	4-4	3	3	6	0	8	2	2	0	0	31
04	Ehab Amin *	5-16	0-4	0-0	3	0	3	0	10	3	2	0	1	30
14	Elijah Schmidt *	3-4	1-1	0-0	2	2	4	3	7	0	1	1	1	15
25	Rashawn Thomas *	6-15	0-0	0-0	4	3	7	5	12	5	7	2	0	28
00	Kyle Brown	0-0	0-0	0-0	0	0	0	0	0	0	0	0	0	2
10	Perry Francois	0-0	0-0	0-0	0	2	2	1	0	1	0	0	0	14
11	Kareem South	4-8	1-2	2-2	1	2	3	2	11	1	0	0	0	24
12	Jake Kocher	2-5	1-3	0-0	0	2	2	3	5	1	2	0	0	17
42	Alex Holcombe	1-1	0-0	0-0	0	3	3	5	2	0	0	1	1	14
	Team				5	2	7							
	Totals	28-68	7-20	6-6	19	20	39	21	69	13	16	4	3	200

### Texas A&M 86 • 5-2

		TOLAI	3-Ptr											
##	Player	FG-FGA	FG-FGA	FT-FTA	Off	Def	Tot	PF	TP	Α	TO	Blk	Stl	Min
01	DJ Hogg *	2-10	1-7	2-3	0	3	3	4	7	9	2	3	1	33
03	Admon Gilder *	6-12	4-6	1-2	0	2	2	0	17	6	4	1	3	36
05	JC Hampton *	1-2	0-1	0-0	0	2	2	4	2	1	2	0	0	22
10	Tonny Trocha-Morelos *	5-11	2-4	1-4	1	0	1	0	13	2	1	0	0	28
34	Tyler Davis *	9-12	0-0	7-9	3	5	8	2	25	0	1	2	0	30
02	Eric Vila	1-2	0-1	2-2	0	0	0	2	4	0	0	0	1	10
12	Chris Collins	2-2	1-1	1-2	1	1	2	0	6	0	0	0	1	12
42	Tavario Miller	1-2	0-0	2-2	1	3	4	2	4	1	0	0	0	12
44	Robert Williams	4-4	0-0	0-0	1	4	5	1	8	2	0	1	1	17
	Team				3	1	4							
	Totals	31-57	8-20	16-24	10	21	31	15	86	21	10	7	7	200

FG % 1st Half: 16-31 51.6% 2nd half: 15-26 57.7% Game: 31-57 54.4% 3FG % 1st Half: 5-13 38.5% 2nd half: 3-7 42.9% Game: 8-20 40.0% FT % 1st Half: 8-10 80.0% 2nd half: 8-14 57.1% Game: 16-24 66.7%

Deadball Rebounds 3

Officials: Olandis Poole, Brian Shey, Terry Oglesby Technical fouls: A&M Corpus Christi-None. Texas A&M-None. Attendance: 6275

Score by periods	1st	2nd	Total
A&M Corpus Christi	33	36	69
Texas A&M	45	41	86

### Game #8: A&M 80, Denver 58 (College Station)

12/7

### Denver 58 • 3-5

		local	3-FU		. Rei	Journ	ius .							
##	Player	FG-FGA	FG-FGA	FT-FTA	Off	Def	Tot	PF	TP	Α	TO	Blk	Stl	Min
02	Joe Rosga *	7-11	4-7	6-7	1	3	4	0	24	3	1	0	2	33
05	Jake Pemberton *	2-9	1-6	0-0	0	1	1	1	5	4	2	0	1	27
13	C.J. Bobbitt *	2-8	1-3	0-0	2	1	3	2	5	2	0	0	0	28
15	Thomas Neff *	1-5	1-4	0-0	0	0	0	2	3	0	1	0	0	18
44	Daniel Amigo *	2-7	1-1	2-4	0	2	2	5	7	0	3	0	0	16
00	Ade Murkey	1-1	1-1	0-1	0	0	0	0	3	0	1	0	0	7
03	Bradley George	0-2	0-1	0-0	3	0	3	2	0	0	1	0	0	12
11	Jake Krafka	1-2	1-2	0-0	0	6	6	1	3	2	0	0	0	12
12	Luke Neff	0-1	0-1	0-0	0	0	0	0	0	0	0	0	0	3
14	Duke Douglas	2-4	0-0	2-3	2	0	2	2	6	2	0	1	0	19
22	Josiah Dunn	0-0	0-0	0-0	0	1	1	0	0	0	0	0	0	1
24	Christian Mackey	0-0	0-0	0-0	1	0	1	5	0	0	0	0	0	12
25	Emil Knighton	0-0	0-0	0-0	0	0	0	0	0	0	0	0	0	1
32	Abiola Akintola	1-4	0-0	0-0	1	1	2	1	2	0	0	0	0	11
	Team				2	5	7							
	Totals	19-54	10-26	10-15	12	20	32	21	58	13	9	1	3	200

Doboundo

FG % 1st Half: 8-29 27.6% 2nd half: 11-25 44.0% Game: 19-54 35.2% 3FG % 1st Half: 4-13 30.8% 2nd half: 6-13 46.2% Game: 10-26 38.5% FT % 1st Half: 3-5 60.0% 2nd half: 7-10 70.0% Game: 10-15 66.7%

### Texas A&M 80 • 6-2

10	X45 AQIN 00 9 0-2														
			Total	3-Ptr		Rel	ooun	ds							
##	Player		FG-FGA	FG-FGA	FT-FTA	Off	Def	Tot	PF	TP	Α	TO	Blk	Stl	Min
01	DJ Hogg	*	2-6	1-4	0-0	0	3	3	1	5	4	1	2	0	26
03	Admon Gilder	*	3-8	1-5	0-0	0	4	4	2	7	5	2	1	1	26
05	JC Hampton	*	7-10	5-7	2-2	0	2	2	2	21	2	0	0	1	25
10	Tonny Trocha-Morelos	*	6-6	0-0	3-4	1	4	5	1	15	3	0	0	0	19
34	Tyler Davis	*	2-5	0-0	3-3	6	2	8	3	7	0	0	0	0	12
00	Kobie Eubanks		1-5	0-4	0-0	0	0	0	1	2	1	0	1	0	12
02	Eric Vila		1-5	0-3	3-5	0	4	4	2	5	1	0	0	1	17
11	Mark French		0-1	0-1	0-0	0	0	0	0	0	0	0	0	0	1
12	Chris Collins		0-2	0-2	0-0	0	0	0	1	0	2	0	0	0	11
20	Kyle Nugent		0-0	0-0	0-0	0	0	0	0	0	0	0	0	0	1
22	Frank Byers		0-0	0-0	0-0	0	1	1	0	0	0	0	0	0	1
23	Caleb Smith		0-1	0-0	2-2	1	0	1	1	2	0	0	0	0	3
42	Tavario Miller		4-5	0-0	1-4	1	2	3	0	9	0	0	0	0	20
44	Robert Williams		2-2	0-0	3-4	2	3	5	2	7	2	1	4	1	26
	Team					1	1	2							
	Totals		28-56	7-26	17-24	12	26	38	16	80	20	4	8	4	200

FG % 1st Half: 12-25 48.0% 2nd half: 16-31 51.6% Game: 28-56 50.0% 3FG % 1st Half: 3-13 23.1% 2nd half: 4-13 30.8% Game: 7-26 26.9% FT % 1st Half: 7-9 77.8% 2nd half: 10-15 66.7% Game: 17-24 70.8%

Officials: Tony Greene, Byron Jarrett, Kerby Sitton Technical fouls: Denver-None. Texas A&M-None. Attendance: 6306

Score by periods	1st	2nd	Total
Denver	23	35	58
Texas A&M	34	46	80

### **BOX SCORES**

### Game #9: A&M 83, South Carolina State 76 (College Station) 12/10

### Court Courties State 70 - 2 7

50	uth Carolina State 76	• 2	-/												
			Total	3-Ptr		Rel	ooun	ds .							
##	Player		FG-FGA	FG-FGA	FT-FTA	Off	Def	Tot	PF	TP	Α	TO	Blk	Stl	Min
01	Edward Stephens	*	6-14	6-11	0-0	0	3	3	4	18	3	1	0	0	35
02	Tashombe Riley	*	5-12	0-2	0-0	1	0	1	5	10	0	0	0	1	22
03	Greg Mortimer	*	4-9	2-4	0-0	1	1	2	1	10	6	0	0	2	27
22	Eric Eaves	*	9-13	2-4	3-3	1	7	8	1	23	2	1	1	1	37
24	Ian Kinard	*	2-5	0-0	4-6	7	1	8	4	8	1	4	1	1	26
05	Ozante Fields		0-2	0-0	0-0	0	2	2	5	0	0	1	0	0	8
10	James Richardson		0-1	0-0	0-0	0	0	0	1	0	0	0	1	0	4
11	Janai Raynor Powell		2-4	2-2	1-2	1	1	2	0	7	4	1	0	1	19
21	David Bottenberg		0-2	0-0	0-0	0	1	1	1	0	0	0	0	0	10
35	Damani Applewhite		0-2	0-0	0-0	0	0	0	4	0	0	0	0	0	12
	Team					3	2	5							
	Totals		28-64	12-23	8-11	14	18	32	26	76	16	8	3	6	200

#### Texas A&M 83 • 7-2

			lotai	3-Ptr		Rei	ooun	ias .							
##	Player		FG-FGA	FG-FGA	FT-FTA	Off	Def	Tot	PF	TP	Α	TO	Blk	Stl	Min
01	DJ Hogg	*	6-11	3-8	0-2	2	4	6	3	15	4	0	0	0	33
03	Admon Gilder	*	6-11	1-5	3-4	1	5	6	4	16	4	1	1	2	30
05	JC Hampton	*	0-5	0-4	3-4	0	2	2	1	3	3	0	0	0	34
10	Tonny Trocha-Morelos	*	3-5	0-1	3-3	1	4	5	0	9	2	0	0	0	28
34	Tyler Davis	*	8-9	0-0	6-13	6	2	8	4	22	2	1	1	0	26
00	Kobie Eubanks		0-1	0-1	0-0	0	0	0	0	0	0	0	0	0	3
02	Eric Vila		0-2	0-1	0-0	0	4	4	0	0	0	2	0	1	9
12	Chris Collins		0-0	0-0	0-0	0	1	1	1	0	1	0	1	0	4
42	Tavario Miller		0-2	0-0	3-4	1	0	1	1	3	2	0	0	0	12
44	Robert Williams		5-5	0-0	5-7	2	0	2	0	15	1	4	2	0	21
	Team					1	0	1							
	Totals		28-51	4-20	23-37	14	22	36	14	83	19	8	5	3	200

FG % 1st Half: 19-29 65.5% 2nd half: 9-22 40.9% Game: 28-51 54.9% 3FG % 1st Half: 4-10 40.0% 2nd half: 0-10 0.0% Game: 4-20 20.0% FT % 1st Half: 6-11 54.5% 2nd half: 17-26 65.4% Game: 23-37 6.2% Deadball Rebounds

Officials: Joe Lindsay, Patrick Evans, Bart Lenox Technical fouls: South Carolina State-None. Texas A&M-None. Attendance: 6934

Score by periods South Carolina St

s	1st	2nd	Total		In	Off	2nd	Fast	
tate	31	45	76	Points	Paint	T/O	Chance	Break	Bench
tute		35		SCSUM TAMU	24 48	6 8	17 15	14 9	7 18

### Roboundo

### Arizona 67 • 10-2

**Game #10:** #19 Arizona 67, A&M 63 (Houston)

| FG-FGA | FG-FGA | FT-FTA | Off Def Tot | PF | 3-12 | 0-3 | 6-6 | 3 | 2 | 5 | 2 ## Player TO B...

3 0 2
2 0 0
3 0 5
0 0 0 2
0 0 1 1
0 0 0 0
1 3 0 Rawle Alkins 2 2 2 1 4 2 3 12 6 3 4 0 01 3 2 5 2 3 5 1 6 7 3 4 7 2 3 5 0 0 0 1 3 4 0-3 0-3 Kobi Simmons 4-10 14 0-6 Kadeem Allen 2 17 4-4 37 26 12 15 5-10 3-5 0-0 10 Lauri Markkanen 2-2 0 0 1 Dusan Ristic 8-12 18 21 Chance Comanche 1-3 0-0 Keanu Pinder Team Totals 22-55 3-15 20-24 13 22 35 16 4 10 200 67 14

FG % 1st Half: 14-29 48.3% 2nd half: 8-26 30.8% Game: 22-55 40.0% 3FG % 1st Half: 2-8 25.0% 2nd half: 1-7 14.3% Game: 3-15 20.0% FT % 1st Half: 11-12 91.7% 2nd half: 9-12 75.0% Game: 20-24 83.3%

#### Texas A&M 63 ● 7-3

			Total	3-Ptr Rebounds											
##	Player		FG-FGA	FG-FGA	FT-FTA	Off	Def	Tot	PF	TP	Α	TO	Blk	Stl	Min
01	DJ Hogg	*	4-10	2-5	0-0	0	0	0	3	10	1	5	0	1	26
03	Admon Gilder	*	5-10	1-2	2-2	2	3	5	3	13	3	1	0	2	39
05	JC Hampton	*	0-3	0-1	2-2	2	1	3	2	2	3	2	0	0	22
10	Tonny Trocha-Morelos	*	0-5	0-2	0-0	4	6	10	4	0	6	3	0	0	35
34	Tyler Davis	*	8-14	0-0	5-10	4	6	10	2	21	2	1	2	0	33
02	Eric Vila		0-1	0-0	0-1	0	1	1	1	0	3	0	0	2	17
12	Chris Collins		0-0	0-0	0-0	0	0	0	0	0	0	0	0	0	1
42	Tavario Miller		0-2	0-0	0-0	1	1	2	1	0	0	0	0	0	4
44	Robert Williams		8-11	0-0	1-2	1	2	3	4	17	0	2	1	0	23
	Team					1	2	3							
	Totals		25-56	3-10	10-17	15	22	37	20	63	18	14	3	5	200

FG % 1st Half: 10-28 35.7% 2nd half: 15-28 53.6% Game: 25-56 44.6% 3FG % 1st Half: 2-7 28.6% 2nd half: 1-3 33.3% Game: 3-10 30.0% FT % 1st Half: 6-9 66.7% 2nd half: 4-8 50.0% Game: 10-17 S8.8% Deadball

Officials: Tony Padilla, Mike Reed, Eric Curry Technical fouls: Arizona-None. Texas A&M-None. Attendance: 8777

Score by periods	1st	2nd	Total		In	Off	2nd	Fast	
Arizona	41	26	67	Points	Paint	T/O	Chance	Break	Bench
Texas A&M	28	35	63	ARIZ TAMU	32 38	18 16	15	4	4
				TAPIU	20	10	13		1/

### Game #11: A&M 81, Saint Francis 58 (College Station)

### Saint Francis 58 • 3-8

Texas A&M

		Total	3-Ptr											
##	Player	FG-FGA	FG-FGA	FT-FTA	Off	Def	Tot	PF	TP	Α	TO	Blk	Stl	Min
03	KING, Jamaal *	3-8	2-6	0-0	0	0	0	4	8	3	1	0	1	18
04	GASKINS, JR., Randall *	2-5	1-1	0-0	2	1	3	1	5	2	1	0	1	27
11	BLACKMON, Isaiah *	1-6	1-4	0-0	0	0	0	2	3	2	0	0	0	15
13	BRAXTON, Keith *	4-6	2-4	1-1	0	2	2	1	11	2	2	0	2	28
32	NEBO, Josh *	5-12	0-0	1-1	3	4	7	3	11	0	3	0	0	29
00	UMEZURIKE, Ifeanyi	0-0	0-0	0-0	0	0	0	1	0	1	2	0	0	11
02	MEREDITH, Scott	1-6	1-6	0-0	0	4	4	0	3	1	1	0	0	18
05	WALLACE, Daniel	0-0	0-0	2-2	0	2	2	0	2	0	0	0	0	6
14	WOLFORD, Andre	0-1	0-1	2-3	0	0	0	0	2	0	0	0	0	5
15	BAKER, Deon	1-1	0-0	1-1	0	0	0	0	3	0	0	0	0	3
21	MCKEITHEN, Tre	0-0	0-0	0-0	1	0	1	1	0	0	1	0	0	3
22	KLEBON, Michael	0-0	0-0	0-0	0	0	0	0	0	0	0	0	0	3
23	ANGELOU, Georgios	2-4	1-3	0-0	0	0	0	2	5	1	0	0	0	15
24	FOREHAND, Jordan	0-1	0-0	0-0	0	0	0	0	0	0	0	0	0	3
30	KUZAVAS, Deivydas	1-1	0-0	0-0	1	1	2	0	2	0	3	0	0	8
33	WRENCHER, Patrick	1-4	0-0	1-2	1	0	1	0	3	0	0	0	0	8
	Team				2	2	4				2			
	Totals	21-55	8-25	8-10	10	16	26	15	58	12	16	0	4	200

FG % 1st Half: 7-29 24.1% 2nd half: 14-26 53.8% Game: 21-55 38.2% 3FG % 1st Half: 2-13 15.4% 2nd half: 6-12 50.0% Game: 8-25 32.0% FT % 1st Half: 3-4 75.0% 2nd half: 5-6 83.3% Game: 8-10 80.0% Deadball

#### Texas A&M 81 • 8-3

			Total	3-Ptr		Rel	ooun	ds								
##	Player		FG-FGA	FG-FGA	FT-FTA	Off	Def	Tot	PF	TP	Α	TO	Blk	Stl	Min	
01	DJ Hogg	*	5-8	5-7	0-2	0	5	5	1	15	5	3	3	0	23	
03	Admon Gilder	*	3-6	2-2	2-2	0	1	1	1	10	4	2	0	2	25	
05	JC Hampton	*	2-2	2-2	4-4	0	1	1	1	10	3	1	0	0	16	
10	Tonny Trocha-Morelos	*	3-6	1-2	2-2	2	4	6	2	9	2	0	0	1	25	
34	Tyler Davis	*	5-8	0-0	4-5	4	2	6	3	14	0	4	1	0	17	
00	Kobie Eubanks		0-2	0-2	0-2	1	0	1	0	0	0	1	0	0	8	
02	Eric Vila		1-5	0-2	0-0	0	1	1	0	2	1	0	0	0	15	
12	Chris Collins		0-1	0-1	0-0	0	1	1	2	0	2	2	0	1	16	
23	Caleb Smith		1-2	0-1	0-0	0	0	0	0	2	1	0	0	0	5	
33	Chase Carlton		0-0	0-0	0-0	0	0	0	1	0	0	0	0	0	4	
42	Tavario Miller		4-8	0-0	1-3	2	3	5	3	9	0	1	0	1	21	
44	Robert Williams		5-9	0-0	0-0	5	5	10	0	10	3	1	4	1	25	
	Team					3	2	5								
	Totals		29-57	10-19	13-20	17	25	42	14	81	21	15	8	6	200	

FG % 1st Half: 13-27 48.1% 2nd half: 16-30 53.3% Game: 29-57 50.9% 3FG % 1st Half: 7-12 58.3% 2nd half: 3-7 42.9% Game: 10-19 52.6% FT % 1st Half: 13-16 81.3% 2nd half: 0-4 0.0% Game: 13-20 65.0%

Officials: Brian Shey, Tim Gattis, Marc Ellard Technical fouls: Saint Francis-None. Texas A&M-None. Attendance: 9207

Score by periods	1st	2nd	Total
Saint Francis	19	39	58
Texas A&M	46	35	81

Off 2nd Fast T/O Chance Break 16 10 7 15 14 4

### Game #12: Tennessee 73, A&M 63 (College Station)

12/29

12/17

### Tennessee 73 • 8-5; 1-0 SEC

12/21

		Total	3-Ptr											
##	Player	FG-FGA	FG-FGA	FT-FTA	Off	Def	Tot	PF	TP	Α	TO	Blk	Stl	Min
01	Lamonte Turner *	2-6	2-5	8-8	0	4	4	4	14	4	2	1	2	22
02	Grant Williams *	4-7	0-1	4-5	2	3	5	2	12	0	0	6	1	31
03	Robert Hubbs III *	3-10	0-2	0-0	2	1	3	0	6	2	1	0	1	29
11	Kyle Alexander *	1-1	0-0	3-4	0	5	5	1	5	0	0	1	0	15
23	Jordan Bowden *	2-4	2-4	0-0	0	0	0	2	6	1	1	0	0	13
00	Jordan Bone	0-3	0-1	0-0	0	0	0	0	0	1	0	0	0	8
05	Admiral Schofield	2-3	0-0	0-0	1	3	4	4	4	0	0	0	0	7
12	Kwe Parker	0-2	0-2	0-0	0	1	1	1	0	1	0	0	0	11
15	Detrick Mostella	5-14	3-9	0-0	1	3	4	1	13	4	2	0	1	31
21	Lew Evans	0-0	0-0	3-4	0	1	1	5	3	0	0	0	0	14
25	Shembari Phillips	4-8	0-2	2-4	1	5	6	3	10	3	4	1	0	19
	Team				2	2	4							
	Totals	23-58	7-26	20-25	9	28	37	23	73	16	10	9	5	200

FG % 1st Half: 11-32 34.4% 2nd half: 12-26 46.2% Game: 23-58 39.7% 3FG % 1st Half: 2-11 18.2% 2nd half: 5-15 33.3% Game: 7-26 26.9% FT % 1st Half: 5-8 62.5% 2nd half: 15-17 88.2% Game: 20-25 80.0% Deadhall

### Texas A&M 63 • 8-4; 0-1 SEC

			lotai	3-Ptr		Rebounds		ıds į							
##	Player		FG-FGA	FG-FGA	FT-FTA	Off	Def	Tot	PF	TP	Α	TO	Blk	Stl	Min
01	DJ Hogg	*	7-16	3-7	4-6	0	5	5	2	21	2	4	0	0	34
03	Admon Gilder	*	5-13	0-3	4-5	3	2	5	3	14	3	5	0	2	37
05	JC Hampton	*	2-5	2-3	5-6	1	2	3	2	11	3	0	0	0	30
10	Tonny Trocha-Morelos	*	1-9	0-4	1-3	4	8	12	4	3	1	1	1	0	34
34	Tyler Davis	*	3-9	0-0	0-2	4	5	9	3	6	1	4	0	1	31
23	Caleb Smith		0-0	0-0	0-0	0	0	0	0	0	0	0	0	0	6
42	Tavario Miller		1-3	0-0	0-0	1	2	3	1	2	0	0	0	0	14
44	Robert Williams		2-6	0-0	2-2	1	2	3	3	6	0	2	1	0	14
	Team					4	0	4							
	Totals		21-61	5-17	16-24	18	26	44	18	63	10	16	2	3	200

FG % 1st Half: 10-32 31.3% 2nd half: 11-29 37.9% Game: 21-61 34.4% 3FG % 1st Half: 3-8 37.5% 2nd half: 2-9 22.2% Game: 5-17 29.4% FT% 1st Half: 6-8 75.0% 2nd half: 10-16 62.5% Game: 16-24 66.7% Deadhall

Officials: Doug Shows, Joe DeRosa, Lee Cassell Technical fouls: Tennessee-None, Texas A&M-None, Attendance: 9199

Score by periods	1st	2nd	Total		In	Off	2nd	Fast
Tennessee	29	44	73	Points	Paint	T/O	Chance	Break
Texas A&M	29	34	63	UT TAMU	24 32	19 6	18	12

1/3

1/14

#### Texas A&M 58 • 8-5, 0-2

			Total	3-Ptr	Rebounds			ds .							
##	Player		FG-FGA	FG-FGA	FT-FTA	Off	Def	Tot	PF	TP	Α	TO	Blk	Stl	Min
01	DJ Hogg	f	1-7	1-3	0-0	1	3	4	0	3	2	7	0	0	28
42	Tavario Miller	f	1-2	0-0	1-2	1	2	3	3	3	1	2	0	0	15
34	Tyler Davis	С	4-6	0-0	5-6	1	1	2	3	13	2	7	1	0	24
03	Admon Gilder	g	5-13	2-3	1-3	2	4	6	5	13	2	1	0	2	29
12	Chris Collins	g	2-3	1-1	0-0	0	3	3	3	5	1	3	0	0	22
02	Eric Vila		0-0	0-0	2-2	1	0	1	1	2	1	0	0	0	10
05	JC Hampton		1-3	1-2	0-0	0	0	0	3	3	0	2	0	0	18
10	Tonny Trocha-Morelos		2-5	1-3	1-2	1	3	4	3	6	2	1	2	0	26
23	Caleb Smith		1-2	0-1	0-0	0	0	0	0	2	0	0	0	0	7
33	Chase Carlton		0-0	0-0	0-0	0	1	1	1	0	1	0	0	0	4
44	Robert Williams		4-6	0-0	0-2	0	2	2	1	8	0	0	4	0	17
	Team					2	0	2				2			
	Totals		21-47	6-13	10-17	9	19	28	23	58	12	25	7	2	200

FG % 1st Half: 10-26 38.5% 2nd half: 11-21 52.4% Game: 21-47 44.7% 3FG % 1st Half: 3-6 50.0% 2nd half: 3-7 42.9% Game: 6-13 46.2% FT% 1st Half: 4-8 50.0% 2nd half: 6-9 66.7% Game: 10-17 58.8%

Deadball Rebounds

#### Kentucky 100 • 12-2, 2-0

		Total	3-Ptr	Rebounds		ds								
##	Player	FG-FGA	FG-FGA	FT-FTA	Off	Def	Tot	PF	TP	Α	TO	Blk	Stl	Min
03	Edrice Adebayo f	4-6	0-0	2-2	1	2	3	0	10	1	2	3	3	23
32	Wenyen Gabriel f	1-4	1-2	2-2	2	2	4	3	5	0	0	0	0	23
00	De'Aaron Fox g	5-9	0-1	5-8	1	4	5	0	15	6	3	0	2	28
05	Malik Monk q	8-11	5-7	5-5	0	1	1	1	26	0	1	0	1	24
13	Isaiah Briscoe g	5-9	3-3	0-0	1	0	1	3	13	7	0	0	1	28
01	Sacha Killeya-Jones	1-3	0-0	0-0	2	0	2	1	2	0	1	0	0	6
10	Jonny David	1-1	1-1	2-2	0	0	0	0	5	0	0	0	0	2
11	Mychal Mulder	1-3	1-3	2-2	1	1	2	1	5	0	1	0	0	8
14	Tai Wynyard	0-0	0-0	0-0	0	0	0	2	0	0	0	0	0	4
15	Isaac Humphries	3-6	0-0	2-4	2	4	6	4	8	1	0	0	0	13
20	Brad Calipari	0-1	0-1	0-0	1	0	1	0	0	0	0	0	0	5
25	Dominique Hawkins	2-3	1-2	1-1	0	0	0	1	6	1	0	0	2	20
30	Dillon Pulliam	0-0	0-0	0-0	0	0	0	0	0	0	0	0	0	2
35	Derek Willis	2-7	1-5	0-0	1	2	3	0	5	0	1	0	1	14
	Team				1	1	2							
	Totals	33-63	13-25	21-26	13	17	30	16	100	16	q	٦	10	200

FG % 1st Half: 17-30 56.7% 2nd half: 16-33 48.5% Game: 33-63 52.4% 3F6 % 1st Half: 5-9 55.6% 2nd half: 8-16 50.0% Game: 13-25 52.0% FT% 1st Half: 11-11 10.00 2nd half: 10-15 66.7% Game: 21-26 80.8%

Deadball Rebounds 3,3

Officials: Anthony Jordan, Karl Hess, Bryon Jarrett Technical fouls: Texas A&M-None. Kentucky-None. Attendance: 23455

Score by periods	1st	2nd	Total
Texas A&M	27	31	58
Kentucky	50	50	100

	In	Off	2nd	Fast	
Points	Paint	T/O	Chance	Break	Bench
TAMU	28	2	3	2	21
UK	34	35	21	15	31

### Game #15: A&M 92, LSU 62 (College Station)

1/11

### LSU 62 • 9-6 (1-3 SEC)

		Total	3-Ptr		Rebounds									
##	Player	FG-FGA	FG-FGA	FT-FTA	Off	Def	Tot	PF	TP	Α	TO	Blk	Stl	Min
01	Duop Reath *	4-13	0-1	1-3	1	2	3	3	9	0	0	0	0	26
02	Antonio Blakeney *	7-15	2-4	1-3	1	6	7	3	17	2	2	0	0	34
10	Branden Jenkins *	0-4	0-2	0-0	1	1	2	1	0	0	2	0	0	11
11	Jalyn Patterson *	3-7	0-2	2-2	1	2	3	2	8	4	1	0	1	26
44	Wayde Sims *	3-7	0-0	2-2	1	2	3	4	8	0	2	0	3	28
00	Brandon Sampson	3-7	1-2	0-0	0	2	2	2	7	4	0	0	1	19
03	Elbert Robinson III	1-1	0-0	1-6	3	0	3	3	3	0	0	0	0	11
04	Skylar Mays	3-8	0-3	2-2	0	2	2	2	8	3	3	0	2	22
05	Kieran Hayward	0-0	0-0	0-0	0	0	0	0	0	0	0	0	0	6
12	Marshall Graves	0-1	0-0	0-0	0	0	0	1	0	0	0	0	0	2
20	Brian Bridgewater	0-0	0-0	0-0	0	0	0	1	0	0	1	0	0	2
21	Aaron Epps	1-5	0-0	0-0	3	3	6	0	2	1	1	0	0	13
	Team				1	0	1							
	Totals	25-68	3-14	9-18	12	20	32	22	62	14	12	0	7	200

FG % 1st Half: 9-30 30.0% 2nd half: 16-38 42.1% Game: 25-68 36.8% BFG % 1st Half: 2-6 33.3% 2nd half: 1-8 12.5% Game: 3-14 21.4% FT % 1st Half: 7-15 46.7% 2nd half: 2-3 66.7% Game: 9-18 50.0%

Deadball Rebound:

### Texas A&M 92 • 9-6 (1-3 SEC)

			Total	3-Ptr		Rebounds									
##	Player		FG-FGA	FG-FGA	FT-FTA	Off	Def	Tot	PF	TP	Α	TO	Blk	Stl	Min
01	DJ Hogg	*	5-10	0-3	0-0	2	5	7	3	10	2	3	3	2	22
03	Admon Gilder	*	3-6	1-3	7-8	0	2	2	2	14	3	1	0	1	24
12	Chris Collins	*	4-6	2-4	2-2	0	4	4	2	12	8	2	0	0	26
34	Tyler Davis	*	4-5	0-0	0-0	1	4	5	3	8	1	0	0	0	16
44	Robert Williams	*	5-6	0-1	2-6	2	4	6	1	12	1	2	4	0	22
00	Kobie Eubanks		1-2	0-1	0-0	0	0	0	1	2	0	1	0	0	9
02	Eric Vila		0-1	0-0	0-0	0	3	3	0	0	2	0	0	0	8
05	JC Hampton		1-3	1-3	6-6	0	3	3	0	9	3	2	0	2	21
10	Tonny Trocha-Morelos		6-14	2-6	0-0	2	4	6	1	14	1	0	3	2	25
23	Caleb Smith		0-1	0-0	0-0	0	1	1	0	0	2	1	0	0	4
33	Chase Carlton		1-1	0-0	0-0	0	0	0	0	2	0	0	0	0	4
42	Tavario Miller		4-5	0-0	1-2	2	5	7	4	9	1	2	1	1	19
	Team					1	2	3				1			
	Totals		34-60	6-21	18-24	10	37	47	17	92	24	15	11	8	200

FG % 1st Half: 14-31 45.2% 2nd half: 20-29 69.0% Game: 34-60 56.7% 3FG % 1st Half: 2-13 15.4% 2nd half: 4-8 50.0% Game: 6-21 28.6% FT % 1st Half: 13-18 72.2% 2nd half: 5-6 83.3% Game: 18-24 75.0%

Deadball Rebounds

Officials: Olandis Poole, Mike Nance, Tim Gattis Technical fouls: LSU-None. Texas A&M-None. Attendance: 8033

Score by periods	1st	2nd	Total
LSU	27	35	62
Texas A&M	43	49	92

### Texas A&M 68 • 8-6, 0-3 SEC

			Total	3-Ptr				ids į							
##	Player		FG-FGA	FG-FGA	FT-FTA	Off	Def	Tot	PF	TP	Α	TO	Blk	Stl	Min
01	DJ Hogg	f	9-13	7-9	0-0	1	5	6	2	25	3	6	1	1	36
44	Robert Williams	f	6-11	0-0	0-1	8	6	14	3	12	1	6	2	0	31
34	Tyler Davis	С	4-8	0-0	2-2	1	4	5	3	10	1	3	1	0	23
03	Admon Gilder	g	3-8	0-2	0-0	0	7	7	1	6	4	5	0	1	33
12	Chris Collins	g	1-2	1-2	0-0	0	0	0	2	3	2	1	0	0	29
00	Kobie Eubanks		0-0	0-0	0-0	1	0	1	0	0	1	0	0	0	12
05	JC Hampton		2-4	1-3	0-0	0	0	0	1	5	3	1	0	0	11
10	Tonny Trocha-Morelos		2-5	2-3	0-0	0	0	0	3	6	1	3	0	1	17
42	Tavario Miller		0-0	0-0	1-2	0	2	2	0	1	0	0	0	0	8
	Team					1	1	2							
	Totals		27-51	11-19	3-5	12	25	37	15	68	16	25	4	3	200

FG % 1st Half: 16-23 69.6% 2nd half: 11-28 39.3% Game: 27-51 52.9% Deadball 3FG % 1st Half: 5-7 71.4% 2nd half: 61-2 50.0% Game: 11-19 57.9% Rebounds FT % 1st Half: 1-2 50.0% 2nd half: 2-3 6.7% Game: 3-5 60.0% 1,1

#### South Carolina 79 • 12-3, 2-0 SEC

		Total	3-Ptr		Rel	oour	ıds							
##	Player	FG-FGA	FG-FGA	FT-FTA	Off	Def	Tot	PF	TP	Α	TO	Blk	Stl	Min
21	Maik Kotsar f	1-6	0-0	0-0	2	3	5	2	2	0	0	1	0	28
30	Chris Silva f	6-10	0-0	3-4	4	2	6	2	15	0	1	1	1	31
00	Sindarius Thornwell g	6-16	1-6	3-4	5	2	7	0	16	2	1	0	5	35
10	Duane Notice g	6-12	4-9	3-3	0	1	1	1	19	3	0	0	1	32
15	Pj Dozier g	3-12	1-5	1-2	2	2	4	4	8	4	1	0	2	26
02	Hassani Gravett	0-3	0-2	0-0	0	0	0	0	0	1	1	0	0	13
04	Rakym Felder	6-8	3-3	4-4	2	2	4	1	19	2	1	0	2	16
05	Temarcus Blanton	0-0	0-0	0-0	0	0	0	0	0	0	1	0	0	4
20	Justin Mckie	0-2	0-0	0-0	0	0	0	0	0	2	0	0	0	11
24	Sedee Keita	0-1	0-0	0-0	0	0	0	0	0	0	0	0	0	4
	Team				2	1	3							
	Totals	28-70	9-25	14-17	17	13	30	10	79	14	6	2	11	200

Officials: Tony Greene, Roger Ayers, John Hampton Technical fouls: Texas A&M-None. South Carolina-None.

Attendance: 14249

Score by periods	1st	2nd	Total		In	Off	2	nd
Texas A&M	38	30	68	Points	Paint	T/O	Ch	nance
Courtle Courtles	36	12	79	TAMU	26	12	8	
South Carolina	30	43	/9	SC	32	30	18	

### **Game #16:** Mississippi State 67, A&M 59 (Starkville, MS)

Texas A&M 59 • 9-7, 1-4

		Total 3-Ptr Rebounds													
##	Player		FG-FGA	FG-FGA	FT-FTA	Off	Def	Tot	PF	TP	Α	TO	Blk	Stl	Min
01	DJ Hogg	f	5-13	0-2	3-5	3	5	8	2	13	3	6	0	2	39
34	Tyler Davis	f	7-12	0-0	2-3	2	3	5	4	16	0	5	0	0	22
44	Robert Williams	f	6-11	0-1	0-3	2	4	6	5	12	0	3	2	1	27
10	Tonny Trocha-Morelos	С	2-7	1-6	4-4	4	4	8	1	9	4	1	1	0	32
12	Chris Collins	g	0-1	0-1	0-0	0	2	2	1	0	3	1	0	1	35
00	Kobie Eubanks		0-0	0-0	0-0	0	0	0	1	0	0	1	0	0	2
02	Eric Vila		0-2	0-2	0-0	0	1	1	1	0	0	0	0	0	7
03	Admon Gilder		2-3	0-1	2-3	1	0	1	1	6	0	1	0	1	17
05	JC Hampton		0-1	0-1	0-0	0	1	1	1	0	0	2	0	0	10
42	Tavario Miller		1-2	0-0	1-2	1	2	3	2	3	0	1	0	0	9
	Team					2	1	3				1			
	Totals		23-52	1-14	12-20	15	23	38	19	59	10	22	3	5	200

FG % 1st Half: 9-25 36.0% 2nd half: 14-27 51.9% Game: 23-52 44.2% Deadbal 3FG % 1st Half: 0-9 0.0% 2nd half: 1-5 20.0% Game: 1-14 7.1% Rebound FT % 1st Half: 6-7 8/5-7% 2nd half: 6-13 46.2% Game: 12-20 60.0% 2

### Mississippi State 67 ● 12-4, 3-1

		Total	3-Ptr				ıds							
##	Player	FG-FGA	FG-FGA	FT-FTA	Off	Def	Tot	PF	TP	Α	TO	Blk	Stl	Min
34	Schnider Herard f	5-7	0-0	6-8	2	2	4	4	16	0	1	0	0	24
35	Aric Holman f	4-5	1-2	2-2	0	5	5	4	11	0	2	3	1	33
01	Lamar Peters g	1-7	1-5	11-11	1	1	2	1	14	4	3	0	5	31
04	Mario Kegler g	1-7	0-2	2-5	0	5	5	1	4	0	1	1	0	28
11	Q Weatherspoon g	5-8	3-5	0-0	0	1	1	2	13	1	1	0	2	33
02	Eli Wright	0-0	0-0	0-0	0	0	0	0	0	0	0	0	0	3
03	Xavian Stapleton	1-2	0-0	1-2	0	0	0	4	3	0	0	0	0	7
15	IJ Ready	2-4	0-1	2-2	0	3	3	1	6	5	2	0	3	28
23	Tyson Carter	0-3	0-3	0-0	0	0	0	0	0	0	1	0	0	6
45	E.J. Datcher	0-1	0-0	0-0	0	0	0	4	0	1	1	1	0	7
	Team				1	2	3				1			
	Totals	19-44	5-18	24-30	4	19	23	21	67	11	13	5	11	200

FG % 1st Half: 6-25 24.0% 2nd half: 13-19 68.4% Game: 19-44 43.2% Deadba 3FG % 1st Half: 1-10 10.0% 2nd half: 4-8 50.0% Game: 5-18 27.8% Reboum FT % 1st Half: 12-14 85.7% 2nd half: 12-16 75.0% Game: 24-30 80.0% 4,1

Officials: Tony Greene, Patrick Evans, Bart Lenox Technical fouls: Texas A&M-None. Mississippi State-None. Attendance: 8588

Score by periods	1st	2nd	Total	1		In	Of
Texas A&M	24	35	59		oints	Paint	T/
Mississippi State	25	42	67	]	AMU	40	21

AM / (1) / (1)

### **BOX SCORES**

### Game #17: Arkansas 62, A&M 60 (College Station)

### Game #18: A&M 63, Georgia 62 (College Station)

Arkansas 62 • 14-4; 3-3 SEC

			Total	3-Ptr		Rel	ooun	ids į							
##	Player		FG-FGA	FG-FGA	FT-FTA	Off	Def	Tot	PF	TP	Α	TO	Blk	Stl	Min
00	Jaylen Barford	*	2-9	0-2	0-2	0	3	3	3	4	2	1	0	0	23
04	Daryl Macon	*	3-10	1-5	9-12	0	4	4	0	16	1	3	1	1	26
13	Dustin Thomas	*	2-4	0-0	0-0	0	2	2	3	4	2	1	0	0	19
31	Anton Beard	*	1-3	0-1	0-0	1	0	1	1	2	0	2	0	1	21
33	Moses Kingsley	*	4-10	1-1	3-4	3	1	4	3	12	0	3	2	0	28
01	Trey Thompson		0-0	0-0	0-0	1	2	3	2	0	2	0	2	0	12
03	Dusty Hannahs		3-7	2-4	1-2	0	1	1	1	9	1	1	0	1	27
05	Arlando Cook		3-4	0-0	0-1	2	5	7	4	6	2	0	1	2	21
21	Manuale Watkins		3-5	3-3	0-0	1	5	6	2	9	2	2	0	3	23
	Team					3	2	5							
	Totals		21-52	7-16	13-21	11	25	36	19	62	12	13	6	8	200

FG % 1st Half: 12-28 42.9% 2nd half: 9-24 37.5% Game: 21-52 40.4% 3FG % 1st Half: 3-7 42.9% 2nd half: 4-9 44.4% Game: 7-16 43.8% FT % 1st Half: 3-4 75.0% 2nd half: 10-17 58.8% Game: 13-21 61.3%

Rebounds 2,1

1/17

#### Texas A&M 60 • 9-8; 1-5 SEC

			Total	3-Ptr		Rei	ooun	ıas							
##	Player		FG-FGA	FG-FGA	FT-FTA	Off	Def	Tot	PF	TP	Α	TO	Blk	Stl	Min
01	DJ Hogg	*	2-12	1-6	5-6	2	3	5	0	10	3	0	0	0	38
03	Admon Gilder	*	5-9	4-6	2-2	0	0	0	3	16	3	3	0	2	39
12	Chris Collins	*	0-2	0-2	0-0	0	2	2	5	0	3	1	0	2	18
34	Tyler Davis	*	4-5	0-0	6-6	1	6	7	3	14	3	2	0	0	28
44	Robert Williams	*	4-9	0-1	1-2	3	7	10	3	9	1	3	2	1	28
05	JC Hampton		2-7	1-4	1-1	0	2	2	1	6	1	0	0	2	21
10	Tonny Trocha-Morelos		2-5	0-1	1-2	1	3	4	3	5	0	3	2	1	22
23	Caleb Smith		0-1	0-0	0-0	0	0	0	0	0	0	0	0	0	3
42	Tavario Miller		0-0	0-0	0-0	0	0	0	1	0	0	0	0	0	3
	Team					0	2	2							
	Totals		19-50	6-20	16-19	7	25	32	19	60	14	12	4	8	200

FG % 1st Half: 9-29 31.0% 2nd half: 10-21 47.6% Game: 19-50 38.0% 3FG % 1st Half: 4-14 28.6% 2nd half: 2-6 33.3% Game: 6-20 30.0% FT % 1st Half: 10-13 76.9% 2nd half: 6-6 100.0 Game: 16-19 84.2%

Officials: Antinio Petty, Karl Hess, Tony Henderson Technical fouls: Arkansas-None. Texas A&M-None. Attendance: 9474

Score by periods	1st	2nd	Total
Arkansas	30	32	62
Texas A&M	32	28	60

	In	Off	2nd	Fast	
Points	Paint	T/O	Chance	Break	Bench
AR	24	16	11	2	24
TAMU	24	13	7	6	11

Ge	Georgia 62 • 12-7; 4-3 SEC														
			Total	3-Ptr		Rel	ooun	ds							
##	Player		FG-FGA	FG-FGA	FT-FTA	Off	Def	Tot	PF	TP	Α	TO	Blk	Stl	Min
01	Yante Maten	*	6-15	1-1	6-7	0	5	5	3	19	2	2	2	0	32
02	Jordan Harris	*	2-4	2-2	2-2	0	1	1	1	8	3	6	0	1	28
03	Juwan Parker	*	4-10	0-3	0-1	1	6	7	5	8	1	2	0	2	28
30	J.J. Frazier	*	3-11	1-3	4-4	1	4	5	1	11	5	3	0	0	36
34	Derek Ogbeide	*	1-3	0-0	0-0	1	1	2	5	2	0	1	1	0	17
00	William Jackson II		2-2	0-0	0-0	0	1	1	0	4	1	1	0	0	5
04	Tyree Crump		1-1	1-1	0-0	0	0	0	0	3	0	0	0	0	4
05	Pape Diatta		0-1	0-0	0-0	0	0	0	0	0	1	0	0	0	5
13	E'Torrion Wilridge		0-0	0-0	0-0	1	3	4	2	0	2	0	0	0	11
25	Kenny Paul Geno		1-1	1-1	0-0	0	2	2	2	3	0	0	0	1	13
32	Mike Edwards		2-4	0-0	0-0	2	4	6	5	4	0	2	0	1	21
	Team					4	1	5							
	Totals		22-52	6-11	12-14	10	28	38	24	62	15	17	3	5	200

Deadhall

1/21

### Texas A&M 63 • 10-8; 2-5 SEC

Georgia 62 • 12-7; 4-3 SEC

1 DJ Hogg	Texas Adil 65 - 15 6/2 5 520															
01 DJ Hogg				Total	3-Ptr		Rel	oour	ıds .							
33 Admon Gilder	#	Player		FG-FGA	FG-FGA	FT-FTA	Off	Def	Tot	PF	TP	Α	TO	Blk	Stl	Min
0 Tonny Trocha-Morelos * 0-0 0-0 1-2 0 1 1 4 1 2 1 0 1 1 4 4 1 2 1 0 1 1 4 4 1 1 2 1 0 1 1 4 5 1 5 1 5 1 5 1 1 1 1 1 1 1 1 1 1	1	DJ Hogg	*	6-19	2-8	2-6	2	4	6	4	16	2	4	1	2	38
4 Tyler Davis	3	Admon Gilder	*	3-10	2-6	3-4	0	2	2	1	11	4	2	1	4	40
	.0	Tonny Trocha-Morelos	*	0-0	0-0	1-2	0	1	1	4	1	2	1	0	1	15
22 Eric Vila 0-0 0-0 0-0 0 0 0 0 0 0 0 0 0 0 0 0 0	34	Tyler Davis	*	3-10	0-0	2-7	3	5	8	2	8	3	3	1	0	32
15 JC Hampton 1-2 1-1 0-0 0 1 1 0 3 0 0 0 2 2 Chris Collins 2-4 2-4 0-0 0 1 1 3 6 2 0 0 0 2 2 Tavario Miller 0-1 0-0 0-0 3 0 3 1 0 0 0 0 0	4	Robert Williams	*	6-12	0-0	6-8	6	6	12	3	18	1	1	1	2	27
2 Chris Collins 2-4 2-4 0-0 0 1 1 3 6 2 0 0 0 2 Tavario Miller 0-1 0-0 0-0 3 0 3 1 0 0 0 0 0	12	Eric Vila		0-0	0-0	0-0	0	0	0	0	0	0	0	0	0	2
2 Tavario Miller 0-1 0-0 0-0 3 0 3 1 0 0 0 0 0	15	JC Hampton		1-2	1-1	0-0	0	1	1	0	3	0	0	0	2	14
	2	Chris Collins		2-4	2-4	0-0	0	1	1	3	6	2	0	0	0	24
Team 3 1 4	12	Tavario Miller		0-1	0-0	0-0	3	0	3	1	0	0	0	0	0	8
		Team					3	1	4							
Totals 21-58 7-19 14-27 17 21 38 18 63 14 11 4 11 2		Totals		21-58	7-19	14-27	17	21	38	18	63	14	11	4	11	200

FG % 1st Half: 10-27 37.0% 2nd half: 11-31 35.5% Game: 21-58 36.2% 3FG % 1st Half: 5-11 45.5% 2nd half: 2-8 25.0% Game: 7-19 36.8% FT % 1st Half: 4-5 80.0% 2nd half: 10-22 45.5% Game: 14-27 51.9%

Officials: Mike Nance, James Breeding, Tim Gattis Technical fouls: Georgia-None. Texas A&M-None. Attendance: 8117

 
 Score by periods
 1st
 2nd
 Total

 Georgia
 39
 23
 62

 Texas A&M
 29
 34
 63
 Texas A&M

### Game #19: A&M 80, Ole Miss 76 (Oxford, MS)

### Texas A&M 80 • 11-8, 3-5 SEC

			Total	3-Ptr		Rel	ooun	ıds							
##	Player		FG-FGA	FG-FGA	FT-FTA	Off	Def	Tot	PF	TP	Α	TO	Blk	Stl	Min
10	Tonny Trocha-Morelos	f	3-11	1-5	2-2	3	2	5	1	9	2	2	1	4	36
44	Robert Williams	f	6-8	0-0	3-8	4	10	14	4	15	2	3	2	0	31
34	Tyler Davis	С	9-11	0-0	2-2	3	2	5	4	20	1	2	0	2	24
03	Admon Gilder	g	6-11	4-6	6-6	3	4	7	0	22	7	3	0	4	40
12	Chris Collins	g	1-5	1-4	0-0	1	1	2	2	3	3	1	0	0	24
02	Eric Vila		0-3	0-1	0-0	0	0	0	0	0	0	3	0	0	6
05	JC Hampton		2-3	1-2	1-2	0	0	0	2	6	4	1	0	0	21
42	Tavario Miller		2-5	0-0	1-2	1	2	3	2	5	0	0	1	0	18
	Team					1	2	3							
	Totals		29-57	7-18	15-22	16	23	39	15	80	19	15	4	10	200

FG % 1st Half: 18-29 62.1% 2nd half: 11-28 39.3% Game: 29-57 50.9% 3FG % 1st Half: 5-10 50.0% 2nd half: 2-8 25.0% Game: 7-18 38.9% FT % 1st Half: 6-8 75.0% 2nd half: 9-14 64.3% Game: 15-22 68.2%

1/25

### Ole Miss 76 • 12-8, 3-5 SEC

		Total 3-Ptr Rebounds													
##	Player		FG-FGA	FG-FGA	FT-FTA	Off	Def	Tot	PF	TP	Α	TO	Blk	Stl	Min
11	Sebastian Saiz	f	7-13	0-1	5-8	2	5	7	2	19	1	2	1	1	39
50	Justas Furmanavicius	f	2-5	1-2	2-2	2	1	3	3	7	1	3	1	1	32
01	Deandre Burnett	g	5-14	2-8	4-7	0	2	2	3	16	7	3	0	1	36
03	Terence Davis	ا و	7-11	5-8	0-0	0	2	2	4	19	1	2	0	1	27
04	Breein Tyree	g	1-4	1-3	0-0	0	2	2	2	3	3	1	0	0	18
00	D Fitzpatrick-Dorsey		1-2	0-0	0-0	1	0	1	1	2	2	0	0	0	8
02	Cullen Neal		2-3	2-3	0-0	0	0	0	1	6	2	0	0	0	21
05	Marcanvis Hymon		2-3	0-0	0-0	1	2	3	2	4	0	2	0	1	19
	Team					1	2	3							
	Totals	T	27-55	11-25	11-17	7	16	23	18	76	17	13	2	5	200

FG % 1st Half: 14-27 51.9% 2nd half: 13-28 46.4% Game: 27-55 49.1% 3FG % 1st Half: 6-14 42.9% 2nd half: 5-11 45.5% Game: 11-25 44.0% FT % 1st Half: 5-6 83.3% 2nd half: 6-11 54.5% Game: 11-17 64.7%

Deadball Rebounds

Officials: Doug Shows, Ron Groover, Joe Lindsay Technical fouls: Texas A&M-Tyler Davis. Ole Miss-None. Attendance: 7055

Score by periods	1st	2nd	Total
Texas A&M	47	33	80
Ole Miss	39	37	76

### Game #20: #18 West Virginia 81, A&M 77 (Morgantown, WV) 1/28

### Texas A&M 77 ● 11-9

			Total	3-Ptr		Rel	oour	ıds							
##	Player		FG-FGA	FG-FGA	FT-FTA	Off	Def	Tot	PF	TP	Α	TO	Blk	Stl	Min
44	Robert Williams	f	3-12	0-1	2-3	4	6	10	2	8	2	0	2	0	32
10	Tonny Trocha-Morelos	С	1-7	1-4	0-0	1	4	5	5	3	1	1	1	2	19
34	Tyler Davis	С	7-10	0-0	5-6	9	9	18	3	19	1	6	4	2	36
03	Admon Gilder	g	7-16	4-9	6-8	0	2	2	4	24	6	6	0	2	40
12	Chris Collins	g	0-2	0-1	0-1	0	1	1	0	0	4	5	0	0	23
00	Kobie Eubanks		0-0	0-0	0-0	0	0	0	0	0	0	0	0	0	0+
05	JC Hampton		8-9	5-6	0-0	0	1	1	3	21	1	1	0	0	27
33	Chase Carlton		0-0	0-0	0-0	0	1	1	3	0	0	2	0	0	12
42	Tavario Miller		1-1	0-0	0-0	1	1	2	0	2	0	2	0	0	11
	Team					0	1	1							
	Totals		27-57	10-21	13-18	15	26	41	20	77	15	23	7	6	200

FG % 1st Half: 12-29 41.4% 2nd half: 15-28 53.6% Game: 27-57 47.4% 3FG % 1st Half: 3-9 33.3% 2nd half: 7-12 58.3% Game: 10-21 47.6% FT % 1st Half: 2-5 40.0% 2nd half: 11-13 84.6% Game: 13-18 72.6%

### West Virginia 81 • 17-4

		Total	3-Ptr		Ret	ooun	ds							
##	Player	FG-FGA	FG-FGA	FT-FTA	Off	Def	Tot	PF	TP	Α	TO	Blk	Stl	Min
11	Nathan Adrian f	2-8	1-4	0-1	3	3	6	4	5	4	2	0	2	29
23	Esa Ahmad f	3-11	2-4	6-12	3	1	4	2	14	6	3	2	1	33
45	Elijah Macon f	2-4	0-0	0-2	0	4	4	1	4	2	1	0	0	14
02	Jevon Carter	6-10	4-5	3-4	2	7	9	1	19	2	2	0	2	34
04	Daxter Miles Jr.	4-9	2-7	0-0	0	0	0	1	10	3	3	0	3	21
00	Teyvon Myers	2-4	0-0	0-0	0	0	0	0	4	1	2	0	1	11
03	James Bolden	1-1	1-1	0-0	0	0	0	0	3	0	0	0	0	1
12	Tarik Phillip	3-7	0-2	2-3	1	0	1	1	8	1	0	0	1	20
15	Lamont West	1-4	1-3	0-0	1	0	1	0	3	0	0	0	1	7
20	Brandon Watkins	3-4	0-0	1-1	0	1	1	0	7	0	1	1	0	13
25	Maciej Bender	0-1	0-0	0-0	1	0	1	0	0	0	0	0	0	2
50	Sagaba Konate	2-2	0-0	0-0	3	1	4	3	4	0	0	1	0	15
	Team				3	2	5							
	Totals	29-65	11-26	12-23	17	19	36	13	81	19	14	4	11	200

FG % 1st Half: 18-31 58.1% 2nd half: 11-34 32.4% Game: 29-65 44.6% 3FG % 1st Half: 7-11 63.6% 2nd half: 4-15 26.7% Game: 11-26 42.3% FT % 1st Half: 2-6 33.3% 2nd half: 10-17 58.8% Game: 12-23 52.2%

Deadball Rebounds

Officials: Tom O'Neill, Bert Smith, Bret Smith
Technical fouls: Texas A&M-None. West Virginia-None.
Attendance: 12836
Trocha-Morelos (TAM) fouled out with 0:04.4 remaining in the game.

Score by periods	1st	2nd	Total	
Texas A&M	29	48	77	
West Virginia	45	36	81	

#### Vanderbilt 68 • 11-11; 4-5 SEC

		Total	3-Ptr		Rebounds									
##	Player	FG-FGA	FG-FGA	FT-FTA	Off	Def	Tot	PF	TP	Α	TO	Blk	Stl	Min
03	Luke Kornet	5-8	2-5	0-0	1	3	4	1	12	4	0	1	1	36
05	Matthe Fisher-Davis	5-11	2-5	0-0	0	2	2	1	12	1	1	0	1	32
11	Jeff Roberson	5-10	1-4	0-0	3	3	6	4	11	2	3	0	0	25
13	Riley Lachance	1-4	0-2	1-1	0	5	5	0	3	3	3	0	0	30
24	Nolan Cressler	4-8	2-4	0-0	0	5	5	0	10	2	1	0	1	24
01	Payton Willis	1-5	1-3	0-0	0	0	0	0	3	3	2	0	0	13
02	Joe Toye	4-7	1-2	2-2	1	5	6	1	11	1	1	0	0	21
12	Djery Baptiste	0-0	0-0	0-0	0	0	0	0	0	0	0	0	0	4
15	Clevon Brown	3-6	0-2	0-0	3	2	5	2	6	0	0	1	0	15
	Team				1	1	2							
	Totals	28-59	9-27	3-3	9	26	35	9	68	16	11	2	3	200

FG % 1st Half: 14-32 43.8% 2nd half: 14-27 51.9% Game: 28-59 47.5% 3FG % 1st Half: 6-17 35.3% 2nd half: 3-10 30.0% Game: 9-27 33.3% FT % 1st Half: 2-2 100.0 2nd half: 1-1 100.0 Game: 3-3 100.0

Deadball Rebounds 0

#### Texas A&M 54 • 11-10; 3-6 SEC

10A0 A011 01 1 1 1 20,0 0 0 1 1															
			Total	3-Ptr		Ret	ooun	ds							
##	Player		FG-FGA	FG-FGA	FT-FTA	Off	Def	Tot	PF	TP	Α	TO	Blk	Stl	Min
03	Admon Gilder	*	3-14	3-8	2-4	1	2	3	0	11	2	0	0	0	40
10	Tonny Trocha-Morelos	*	3-8	0-2	3-3	1	5	6	3	9	4	3	0	1	31
12	Chris Collins	*	0-1	0-0	0-0	0	0	0	0	0	0	1	0	0	13
34	Tyler Davis	*	8-9	0-0	2-2	2	4	6	0	18	0	2	1	0	30
44	Robert Williams	*	2-6	0-1	0-0	1	5	6	2	4	3	2	2	0	22
00	Kobie Eubanks		0-1	0-1	0-0	0	0	0	0	0	0	1	0	0	8
01	DJ Hogg		1-5	0-0	0-2	1	2	3	1	2	1	1	0	0	14
05	JC Hampton		2-5	1-4	0-0	0	2	2	0	5	1	1	0	1	25
23	Caleb Smith		2-3	1-2	0-0	0	1	1	1	5	1	0	0	1	9
42	Tavario Miller		0-1	0-0	0-0	1	1	2	1	0	0	1	0	0	8
	Team					1	0	1							
	Totals		21-53	5-18	7-11	8	22	30	8	54	12	12	3	3	200

FG % 1st Half: 9-26 34.6% 2nd half: 12-27 44.4% 3FG % 1st Half: 3-9 33.3% 2nd half: 2-9 22.2% FT % 1st Half: 2-4 50.0% 2nd half: 5-7 71.4% Game: 21-53 39.6% Game: 5-18 27.8% Game: 7-11 63.6% Deadball Rebounds 2

Officials: Tony Henderson, Keith Kimble, Alfred Smith Technical fouls: Vanderbilt-None. Texas A&M-None.

Attendance: 7508

Score by periods	1st	2nd	Total
Vanderbilt	36	32	68
Texas A&M	23	31	54

	In	Off	2nd	Fast	
Points	Paint	T/O	Chance	Break	Bench
VU	38	14	13	6	20
TAMU	32	9	9	0	12

### **Game #22:** A&M 85, LSU 73 (Baton Rouge, LA)

Texas A&M 85 ● 12-10 (4-6)

Total 3-Ptr

			TOLAI	3-Ptr		Rei	Jour	ius .							
##	Player		FG-FGA	FG-FGA	FT-FTA	Off	Def	Tot	PF	TP	Α	TO	Blk	Stl	Min
44	Robert Williams	f	8-14	0-1	2-4	3	3	6	1	18	0	0	4	0	32
10	Tonny Trocha-Morelos	С	3-9	0-1	0-0	3	3	6	1	6	3	1	1	2	27
34	Tyler Davis	С	3-7	0-0	4-4	2	5	7	2	10	2	4	0	1	25
03	Admon Gilder	g	7-11	3-5	3-4	2	4	6	2	20	5	1	0	2	40
05	JC Hampton	g	4-9	4-9	3-6	0	3	3	3	15	2	1	0	0	28
01	DJ Hogg		3-9	1-4	4-4	2	3	5	1	11	5	0	1	3	29
12	Chris Collins		0-2	0-1	0-0	0	0	0	1	0	1	1	0	1	14
42	Tavario Miller		1-2	0-0	3-4	1	0	1	2	5	0	0	0	0	5
	Team					0	0	0							
	Totals		29-63	8-21	19-26	13	21	34	13	85	18	8	6	9	200

FG % 1st Half: 14-33 42.4% 2nd half: 15-30 50.0% 3FG % 1st Half: 4-15 26.7% 2nd half: 4-6 66.7% FT % 1st Half: 2-5 40.0% 2nd half: 17-21 81.0% Game: 8-21 38.1% Game: 19-26 73.1%

LSU 73 • 9-13 (1-9)

			Total	3-Ptr	1										
##	Player		FG-FGA	FG-FGA	FT-FTA	Off	Def	Tot	PF	TP	Α	TO	Blk	Stl	Min
01	REATH, Duop	f	7-15	2-3	0-0	3	13	16	4	16	0	0	2	0	33
21	EPPS, Aaron	f	0-1	0-0	0-0	0	2	2	2	0	0	4	1	0	11
00	SAMPSON, Brandon	g	5-10	2-4	9-9	0	1	1	4	21	2	4	1	1	33
02	BLAKENEY, Antonio	g	3-11	1-4	0-0	0	2	2	3	7	2	3	0	1	36
04	MAYS, Skylar	g	3-6	2-3	4-4	0	0	0	2	12	4	2	0	0	35
03	ROBINSON III, Elbert		0-0	0-0	0-0	2	1	3	2	0	0	0	0	0	4
11	PATTERSON, Jalyn		0-1	0-1	0-0	0	0	0	0	0	0	0	0	0	2
12	GRAVES, Marshall		0-1	0-1	0-0	0	1	1	2	0	3	1	0	0	14
20	BRIDGEWATER, Brian		1-1	0-0	0-0	1	0	1	0	2	0	0	0	0	6
44	SIMS, Wayde		7-11	1-2	0-0	2	6	8	2	15	1	1	0	0	26
	Team					2	0	2				2			
	Totals		26-57	8-18	13-13	10	26	36	21	73	12	17	4	2	200

Officials: Roger Ayers, Patrick Evans, A.J. Desai Technical fouls: Texas A&M-None. LSU-None. Attendance: 7059

Score by periods	1st	2nd	Total
Texas A&M	34	51	85
LSU	25	48	73

	In	Off	2nd	Fast	
Points	Paint	T/O	Chance	Break	Bench
TAMU	36	17	16	6	16
LS	32	6	12	4	17

### Game #23: A&M 76, Missouri 73 (College Station)

### Missouri 73 • 6-17; 1-10 SEC

		Total	3-Ptr											
##	Player	FG-FGA	FG-FGA	FT-FTA	Off	Def	Tot	PF	TP	Α	TO	Blk	Stl	Min
01	Terrence Phillips *	3-9	1-3	2-2	0	6	6	3	9	7	3	0	1	32
11	K.J. Walton *	5-12	0-2	2-2	2	6	8	2	12	2	0	0	1	31
24	Kevin Puryear *	4-7	1-1	0-0	0	1	1	4	9	4	1	0	1	28
25	Russell Woods *	3-6	0-0	1-1	0	1	1	4	7	1	1	0	1	15
33	Cullen Vanleer *	1-6	1-5	0-0	0	0	0	1	3	2	2	1	1	28
03	Frankie Hughes	1-3	1-3	0-1	0	2	2	0	3	1	0	0	1	12
14	Reed Nikko	1-3	0-0	0-0	1	0	1	1	2	0	0	0	0	11
15	Jordan Geist	2-3	0-0	1-2	0	1	1	0	5	1	1	0	0	11
21	Jordan Barnett	9-13	4-8	1-2	3	4	7	0	23	2	1	2	2	31
32	Adam Wolf	0-0	0-0	0-0	0	0	0	0	0	0	0	0	0	1
	Team				1	0	1							
	Totals	29-62	8-22	7-10	7	21	28	15	73	20	9	3	8	200

FG % 1st Half: 12-29 41.4% 2nd half: 17-33 51.5% Game: 29-62 46.8% 3FG % 1st Half: 3-11 27.3% 2nd half: 5-11 45.5% Game: 8-22 66.4% FT % 1st Half: 5-7 71.4% 2nd half: 2-3 66.7% Game: 7-10 70.0%

2/8

### Texas A&M 76 • 13-10; 5-6 SEC

			Total	3-Ptr		Rel	oour	ıds							
##	Player		FG-FGA	FG-FGA	FT-FTA	Off	Def	Tot	PF	TP	Α	TO	Blk	Stl	Min
03	Admon Gilder	*	7-13	6-10	2-4	0	3	3	2	22	3	4	1	3	40
05	JC Hampton	*	1-6	0-4	0-1	0	1	1	2	2	5	0	0	1	32
10	Tonny Trocha-Morelos	*	7-12	1-2	1-1	0	3	3	4	16	1	2	3	0	23
34	Tyler Davis	*	3-4	0-0	4-4	1	3	4	3	10	3	3	0	0	25
44	Robert Williams	*	8-13	0-0	2-4	6	10	16	0	18	3	2	3	1	31
01	DJ Hogg		3-9	2-6	0-0	0	4	4	3	8	6	3	1	0	29
12	Chris Collins		0-1	0-1	0-0	0	0	0	2	0	1	0	0	0	12
42	Tavario Miller		0-1	0-0	0-0	0	2	2	0	0	0	0	0	0	8
	Team					4	3	7							
	Totals		29-59	9-23	9-14	11	29	40	16	76	22	14	8	5	200

FG % 1st Half: 15-33 45.5% 2nd half: 14-26 53.8% Game: 29-59 49.2% 3FG % 1st Half: 4-12 33.3% 2nd half: 5-11 45.5% Game: 9-23 39.1% FT% 1st Half: 4-6 6.7% 2nd half: 5-8 6.2.5% Game: 9-14 64.3%

Officials: Doug Shows, Lee Cassell, Jerry Heater Technical fouls: Missouri-None. Texas A&M-None. Attendance: 8632

 
 1st
 2nd
 Total

 32
 41
 73

 38
 38
 76
 Score by periods Missouri Texas A&M

### Game #24: #17 Florida 71, A&M 62 (Gainesville, FL)

2/11

### Texas A&M 62 • 13-11, 5-7 SEC

			Total	3-Ptr											
##	Player		FG-FGA	FG-FGA	FT-FTA	Off	Def	Tot	PF	TP	Α	TO	Blk	Stl	Min
44	Robert Williams	f	7-15	0-4	4-4	5	7	12	2	18	1	5	4	3	33
10	Tonny Trocha-Morelos	С	4-9	0-2	0-0	2	2	4	4	8	3	1	0	0	31
34	Tyler Davis	С	5-10	0-0	2-3	2	6	8	3	12	0	6	1	1	31
03	Admon Gilder	g	4-13	2-5	2-2	1	1	2	4	12	0	3	0	5	40
05	JC Hampton	g	2-4	1-1	1-1	0	4	4	3	6	1	2	0	1	32
01	DJ Hogg		2-8	1-5	1-1	0	5	5	5	6	4	3	1	1	25
12	Chris Collins		0-0	0-0	0-0	0	1	1	0	0	0	0	0	0	5
42	Tavario Miller		0-2	0-1	0-0	1	0	1	0	0	0	0	0	0	3
	Team					2	1	3							
	Totals		24-61	4-18	10-11	13	27	40	21	62	9	20	6	11	200

FG % 1st Half: 11-26 42.3% 2nd half: 13-35 37.1% Game: 24-61 39.3% 3FG % 1st Half: 2-8 25.0% 2nd half: 2-10 20.0% Game: 4-18 22.2% FT % 1st Half: 3-3 100.0 2nd half: 7-8 87.5% Game: 10-11 90.2%

### Florida 71 • 20-5, 10-2 SEC

		Total	3-Ptr	1 1 1 1 1 1 1										
##	Player	FG-FGA	FG-FGA	FT-FTA	Off	Def	Tot	PF	TP	Α	TO	Blk	Stl	Min
01	Devin Robinson f	2-9	0-2	0-0	1	2	3	1	4	1	0	0	2	23
23	Justin Leon f	7-15	4-8	0-0	3	2	5	3	18	1	2	0	0	26
15	John Egbunu c	4-5	0-0	3-4	2	8	10	1	11	0	0	2	1	32
00	Kasey Hill g	0-1	0-0	3-6	2	1	3	3	3	3	5	0	3	20
05	KeVaughn Allen g	3-8	1-5	1-1	0	3	3	1	8	5	2	0	2	29
02	Eric Hester	0-0	0-0	0-0	0	0	0	0	0	0	1	0	0	1
11	Chris Chiozza	1-5	1-4	8-10	0	4	4	1	11	5	2	0	1	32
13	Kevarrius Hayes	2-2	0-0	0-0	0	1	1	2	4	0	1	0	1	8
24	Canyon Barry	3-9	2-7	4-4	2	0	2	0	12	0	0	0	0	21
25	Keith Stone	0-2	0-1	0-0	0	2	2	0	0	0	1	0	0	8
	Team				0	1	1							
	Totals	22-56	8-27	19-25	10	24	34	12	71	15	14	2	10	200

FG % 1st Half: 11-28 39.3% 2nd half: 11-28 39.3% 3FG % 1st Half: 3-10 30.0% 2nd half: 5-17 29.4% FT % 1st Half: 4-5 80.0% 2nd half: 15-20 75.0%

Officials: Ted Valentine, Terry Moore, Vladimir Voyard-Tadal Technical fouls: Texas &M-None. Florida-None. Attendance: 10732 TAMU #1 DJ Hogg fouls out at 0:14.4(2)

1st 2nd Total Score by periods 27 35 **62** 29 42 **71** 

	ın	Off	2na	rast	
Points	Paint	T/O	Chance	Break	Bench
TAMU	30	15	13	6	6
UF	20	20	11	6	27

### **BOX SCORES**

### Game #25: A&M 81, Auburn 62 (College Station)

2/18

# Auburn 62 • 16-11; 5-9 SEC Total 3-Ptr

			lotal	3-Ptr		Ret	ooun	ıas 🏻							
##	Player		FG-FGA	FG-FGA	FT-FTA	Off	Def	Tot	PF	TP	Α	TO	Blk	Stl	Min
01	Jared Harper	*	1-6	1-4	2-2	1	2	3	1	5	4	1	0	1	21
02	Bryce Brown	*	2-8	2-8	0-0	0	0	0	0	6	2	1	0	2	21
03	Danjel Purifoy	*	2-8	2-5	3-4	1	3	4	2	9	3	2	0	3	30
05	Mustapha Heron	*	10-17	0-3	0-1	4	1	5	4	20	2	3	0	2	26
50	Austin Wiley	*	1-4	0-0	0-0	1	1	2	0	2	0	0	1	1	15
04	T.J. Dunans		1-7	1-5	0-0	0	4	4	2	3	2	2	1	1	19
12	LaRon Smith		0-0	0-0	0-0	0	1	1	4	0	0	0	0	0	9
23	TJ Lang		1-4	1-4	0-0	0	1	1	3	3	1	0	0	0	14
24	Anfernee McLemore		1-3	0-0	0-0	1	2	3	3	2	0	2	0	1	19
31	Devin Waddell		0-1	0-0	0-0	0	1	1	0	0	0	0	0	0	7
35	Ronnie Johnson		4-9	4-5	0-0	0	0	0	1	12	1	1	0	1	19
	Team					4	0	4							
	Totals		23-67	11-34	5-7	12	16	28	20	62	15	12	2	12	200

FG % 1st Half: 10-34 29.4% 2nd half: 13-33 39.4% Game: 23-67 34.3% 3FG % 1st Half: 6-18 33.3% 2nd half: 5-16 31.3% Game: 11-34 32.4% FT % 1st Half: 1-2 50.0% 2nd half: 4-5 80.0% Game: 5-7 71.4%

Rebound

### Texas A&M 81 • 14-12; 6-8 SEC

			Total 3-Ptr Rebounds												
##	Player		FG-FGA	FG-FGA	FT-FTA	Off	Def	Tot	PF	TP	Α	TO	Blk	Stl	Min
03	Admon Gilder	*	7-10	2-3	1-4	0	3	3	1	17	5	6	1	3	36
05	JC Hampton	*	3-5	3-4	3-4	0	4	4	2	12	2	4	0	0	28
10	Tonny Trocha-Morelos	*	5-9	1-2	0-1	1	5	6	0	11	2	4	0	3	31
34	Tyler Davis	*	4-5	0-0	4-4	0	1	1	5	12	3	2	1	1	25
44	Robert Williams	*	6-8	0-0	1-1	2	7	9	0	13	2	2	6	2	29
00	Kobie Eubanks		3-5	2-4	0-0	1	5	6	1	8	0	0	0	0	25
02	Eric Vila		1-1	0-0	0-0	0	3	3	0	2	0	0	0	0	9
11	Mark French		1-1	1-1	1-2	0	0	0	0	4	0	0	0	0	1
12	Chris Collins		0-0	0-0	0-2	0	2	2	1	0	3	0	0	0	10
22	Frank Byers		0-0	0-0	0-0	0	0	0	0	0	1	1	0	0	1
23	Caleb Smith		0-0	0-0	0-0	0	0	0	0	0	0	0	0	0	1
42	Tavario Miller		1-1	0-0	0-0	0	2	2	3	2	0	0	0	1	4
	Team					0	1	1							
	Totals		31-45	9-14	10-18	4	33	37	13	81	18	19	8	10	200

FG % 1st Half: 17-25 68.0% 2nd half: 14-20 70.0% Game: 31-45 68.9% 3FG % 1st Half: 6-9 66.7% 2nd half: 3-5 60.0% Game: 9-14 64.3% FT % 1st Half: 1-3 33.3% 2nd half: 9-15 60.0% Game: 10-18 55.6%

Deadball Rebounds 2

Officials: Antinio Petty, Sean Casey, Wil Howard Technical fouls: Auburn-None. Texas A&M-None. Attendance: 9377

Score by periods	1st	2nd	Total
Auburn	27	35	62
Texas A&M	41	40	81

	In	Off	2nd	Fast	
Points	Paint	T/O	Chance	Break	Bench
AU	22	19	15	14	20



### **KOBIE EUBANKS**



Position	Guard
Height	6-5
Weight	206 lbs.
Class (Exp)	Sophomore (1L)
Hometown	Fort Lauderdale, Florida
High School	Our Savior New American School [New York]
Major	University Studies Leadership

		Season Highs	Career Highs						
PTS	8	vs Auburn (2/18/17)	PTS	8	vs Auburn (2/18/17)				
RBS	6	vs Auburn (2/18/17)	RBS	7	vs LSU (3/12/16)				
AST	1	vs Denver (12/7/16) & at South Carolina (1/7/17)	AST	1	five times, last at South Carolina (1/7/17)				
STL	-	-	STL	3	at Missouri (2/27/16)				
BLK	1	vs Denver (12/7/16)	BLK	1	vs Denver (12/7/16)				
3РМ	2	vs Auburn (2/18/17)	3PM	2	vs LSU (3/12/16) & vs Auburn (2/18/17)				
MIN	25	vs Auburn (2/18/17)	MIN	25	vs Auburn (2/18/17)				

	2016-17 Game-by-Game Statistics																	
		Min	FG-A	Pct	3FG-A	Pct	FT-A	Pct	O-D-Tot	Avg	PF	FO	A	TO	Blk	Stl	Pts	Avg
N 11	NORTHWESTERN STATE	4	1-4	.250	0-3	.000	0-1	.000	1-0-1	1.0	0	0	0	0	0	0	2	2.0
N 14	AMERICAN	1	0-0	.000	0-0	.000	0-0	.000	0-2-2	1.5	0	0	0	0	0	0	0	1.0
N 18	SOUTHERN CAL						D	ID NOT PLA	AY									
N 24	vs CSUN	4	0-1	.000	0-1	.000	0-0	.000	0-0-0	1.0	1	0	0	0	0	0	0	0.7
N 25	vs Virginia Tech						D	ID NOT PLA	AY									
N 27	vs UCLA						D	ID NOT PLA	AY									
D 5	A&M-CORPUS CHRISTI						D	ID NOT PLA	4Y									
D 7	DENVER	12	1-5	.200	0-4	.000	0-0	.000	0-0-0	0.8	1	0	1	0	1	0	2	1.0
D 10	SC STATE	3	0-1	.000	0-1	.000	0-0	.000	0-0-0	0.6	0	0	0	0	0	0	0	0.8
D 17	vs. Arizona						D	ID NOT PLA	4Y									
D 21	ST. FRANCIS	8	0-2	.000	0-2	.000	0-2	.000	1-0-1	0.7	0	0	0	1	0	0	0	0.7
D 29	TENNESSEE						D	ID NOT PLA	AY									
<u>J</u> 3	at Kentucky — DID NOT PLAY —																	
<u>J</u> 7	at South Carolina	outh Carolina 12 0-0 .000 0-0 .000 0-0 .000 1-0-1 0.7 0 0 1 0 0 0 0.6																
J 11	LSU	9	1-2	.500	0-1	.000	0-0	.000	0-0-0	0.6	1	0	0	1	0	0	2	8.0
J 14	at Mississippi State	2	0-0	.000	0-0	.000	0-0	.000	0-0-0	0.6	1	0	0	1	0	0	0	0.7
J 17	ARKANSAS						D	ID NOT PLA	AY									
J 21	GEORGIA						D	ID NOT PLA	AY									
J 25	at Ole Miss						D	ID NOT PLA	4Y									
J 28	at West Virginia	0	0-0	.000	0-0	.000	0-0	.000	0-0-0	0.5	0	0	0	0	0	0	0	0.6
J 31	VANDERBILT	8	0-1	.000	0-1	.000	0-0	.000	0-0-0	0.5	0	0	0	1	0	0	0	0.5
F 4	at LSU						D	ID NOT PLA	4Y									
F 8	MISSOURI						D	ID NOT PLA	4Y									
F 11	at Florida						D	ID NOT PLA	4Y									
F 16	at Vanderbilt						D	ID NOT PLA	AY									
F 18	AUBURN	25	3-5	.600	2-4	.500	0-0	.000	1-5-6	0.9	1	0	0	0	0	0	8	1.2
F 22	at Arkansas																	
F 25	ALABAMA																	
F 28	at Missouri																	
M 4	KENTUCKY																	
TOTA	LS (12 gp/ - gs)	88	6-21	.286	2-17	.118	0-3	.000	4-7-11	0.9	5	0	2	4	1	0	14	1.2

	Career Statistics • All Games																		
	GP-GS	Min	Avg	FG-A	Pct	3FG-A	Pct	FT-A	Pct	O-D-Tot	Avg	PF	F0	Α	TO	Blk	Stl	Pts	Avg
2015-16	8-0	36	4.5	4-12	.333	4-11	.364	0-0	.000	2-8-10	1.3	2	0	3	1	0	3	12	1.5
2016-17	12-0	88	7.3	6-21	.286	2-17	.118	0-3	.000	4-7-11	0.9	5	0	2	4	1	0	14	1.2
TOTAL	20-0	124	6.2	10-33	.303	6-28	.214	0-3	.000	6-15-21	1.1	7	0	5	5	1	3	26	1.3

	Career Statistics • Conference Games Only																		
	GP-GS	Min	Avg	FG-A	Pct	3FG-A	Pct	FT-A	Pct	0-D-Tot	Avg	PF	FO	Α	TO	Blk	Stl	Pts	Avg
2015-16	5-0	21	4.2	1-5	.200	1-4	.250	0-0	.000	1-2-3	0.6	1	0	2	1	0	3	3	0.6
2016-17	5-0	56	11.2	4-8	.500	2-6	.333	0-0	.000	2-5-7	1.4	3	0	1	3	0	0	10	2.0
TOTAL	10.0	77	77	E 12	205	2 10	200	0.0	000	2710	10	-	_	-		_	-	42	-12

### **Season Notes**

Played four minutes in season-opener against Northwestern State (11/11), scored two points and claimed one rebound ... played career-high 12 minutes against Denver (12/7), scoring two points and picking up one block and an assist ... matched career-high 12 minutes at South Carolina (1/7) ... tallied career-high eight points and season-high six rebounds against Auburn (2/18).

### **Personal**

Kobie Eubanks is the son of Clayton and Cassandra Eubanks ... Has six brothers, Tim, Jarvis, Nick, Clayton, Reggie and James, and two sisters, Shameka and Mariaha ... majoring in university studies leadership ... enjoys drawing in his spare time ... brother, Nick, plays football at Michigan.



### D.J. HOGG

HOEG [RHYMES WITH ROGUE]



Position	Foward
Height	6-9
Weight	220 lbs.
Class (Exp)	Sophomore (1L)
Hometown	Plano, Texas
High School	Plano West HS
Major	Sport Management

		Season Highs			Career Highs
PTS	25	vs CSUN (11/24/16) & at South Carolina (1/7/17)	PTS	25	vs CSUN (11/24/16) & at South Carolina (1/7/17)
RBS	10	vs Virginia Tech (11/24/16)	RBS	10	vs Virginia Tech (11/24/16)
AST	9	vs A&M Corpus Christi (12/5/16)	AST	9	vs A&M Corpus Christi (12/5/16)
STL	3	at LSU (2/4/17)	STL	3	at LSU (2/4/17)
BLK	3	three times, last last vs LSU (1/11/17)	BLK	3	three times, last last vs LSU (1/11/17)
3РМ	7	at South Carolina (1/7/17)	3PM	7	at South Carolina (1/7/17)
MIN	39	at Mississippi State (1/14/17)	MIN	39	at Mississippi State (1/14/17)

	2016-17 Game-by-Game Statistics																		
		м	lin	FG-A	Pct	3FG-A	Pct	FT-A	Pct	O-D-Tot	Avg	PF	FO	A	то	Blk	Stl	Pts	Avg
N 11	NORTHWESTERN STATE '	* 2	25	3-8	.375	1-5	.200	0-0	.000	2-2-4	4.0	2	0	3	1	1	2	7	7.0
N 14	AMERICAN '	* 3	31	5-11	.455	2-3	.667	0-1	.000	2-7-9	6.5	1	0	4	4	1	2	12	9.5
N 18	SOUTHERN CAL '	• 3	35	6-16	.375	5-11	.455	0-0	.000	3-2-5	6.0	1	0	1	1	2	1	17	12.0
N 24	vs CSUN '	1	18	9-12	.750	3-4	.750	4-5	.800	2-1-3	5.3	2	0	3	1	0	2	25	15.3
N 25	vs Virginia Tech '	* 3	34	7-13	.538	3-5	.600	0-1	.000	2-8-10	6.2	2	0	4	2	1	0	17	15.6
N 27	vs UCLA '	• 3	36	4-18	.222	0-8	.000	0-0	.000	2-4-6	6.2	3	0	4	2	0	1	8	14.3
D 5	A&M-CORPUS CHRISTI *	* 3	33	2-10	.200	1-7	.143	2-3	.667	0-3-3	5.7	4	0	9	2	3	1	7	13.3
D 7	DENVER '	* 2	26	2-6	.333	1-4	.250	0-0	.000	0-3-3	5.4	1	0	4	1	2	0	5	12.3
D 10	SC STATE	* 3	33	6-11	.545	3-8	.375	0-2	.000	2-4-6	5.4	3	0	4	0	0	0	15	12.6
D 17	vs. Arizona '	* 2	26	4-10	.400	2-5	.400	0-0	.000	0-0-0	4.9	3	0	1	5	0	1	10	12.3
D 21	ST. FRANCIS '	* 2	23	5-8	.625	5-7	.714	0-2	.000	0-5-5	4.9	1	0	5	3	3	0	15	12.5
D 29	TENNESSEE '	* 3	34	7-16	.438	3-7	.429	4-6	.667	0-5-5	4.9	2	0	2	4	0	0	21	13.3
J 3	at Kentucky '	* 2	28	1-7	.143	1-3	.333	0-0	.000	1-3-4	4.8	0	0	2	7	0	0	3	12.5
J7	at South Carolina '	• 3	36	9-13	.692	7-9	.778	0-0	.000	1-5-6	4.9	2	0	3	6	1	1	25	13.4
J 11	LSU '	* 2	22	5-10	.500	0-3	.000	0-0	.000	2-5-7	5.1	3	0	2	3	3	2	10	13.1
J 14	at Mississippi State '	1 3	39	5-13	.385	0-2	.000	3-5	.600	3-5-8	5.3	2	0	3	6	0	2	13	13.1
J 17	ARKANSAS '	* 3	38	2-12	.167	1-6	.167	5-6	.833	2-3-5	5.2	0	0	3	0	0	0	10	12.9
J 21	GEORGIA '	* 3	38	6-19	.316	2-8	.250	2-6	.333	2-4-6	5.3	4	0	2	4	1	2	16	13.1
J 25	at Ole Miss							D	ID NOT PLA	IY									
J 28	at West Virginia							D	ID NOT PLA	IY									
J 31	VANDERBILT	1	14	1-5	.200	0-0	.000	0-2	.000	1-2-3	5.2	1	0	1	1	0	0	2	12.5
F 4	at LSU	2	29	3-9	.333	1-4	.250	4-4	1.000	2-3-5	5.2	1	0	5	0	1	3	11	12.5
F 8	MISSOURI	2	29	3-9	.333	2-6	.333	0-0	.000	0-4-4	5.1	3	0	6	3	1	0	8	12.2
F 11	at Florida	2	25	2-8	.250	1-5	.200	1-1	1.000	0-5-5	5.1	5	1	4	3	1	1	6	12.0
F 16	at Vanderbilt							D	ID NOT PLA	IY									
F 18	AUBURN							D	ID NOT PLA	IY									
F 22	at Arkansas																		
F 25	ALABAMA																		
F 28	at Missouri																		
M 4	KENTUCKY																		

	Career Statistics • All Games																		
	GP-GS	Min	Avg	FG-A	Pct	3FG-A	Pct	FT-A	Pct	O-D-Tot	Avg	PF	FO	Α	TO	Blk	Stl	Pts	Avg
2015-16	37-3	673	18.2	81-212	.382	46-139	.331	22-34	.647	28-78-106	2.9	44	0	35	24	5	20	230	6.2
2016-17	22-18	652	29.6	97-244	.398	44-120	.367	25-44	.568	29-83-112	5.1	46	1	75	59	21	21	263	12.0
TOTAL	59-21	1325	22.5	178-456	.390	90-259	.347	47-78	.603	57-161-218	3.7	90	1	110	83	26	41	493	8.4

TOTALS (22 gp/ 18 gs) 652 97-244 .398 44-120 .367 25-44 .568 29-83-112 5.1

	Career Statistics • Conference Games Only																		
	GP-GS	Min	Avg	FG-A	Pct	3FG-A	Pct	FT-A	Pct	O-D-Tot	Avg	PF	FO	Α	TO	Blk	Stl	Pts	Avg
2015-16	18-2	339	18.8	38-104	.365	22-70	.314	11-14	.786	11-37-48	2.7	15	0	18	7	4	9	109	6.1
2016-17	11-7	332	30.2	44-121	.364	18-53	.340	19-30	.633	14-44-58	5.3	23	1	33	37	8	11	125	11.4
TOTAL	29-9	671	23.1	82-225	.364	40-123	.325	30-44	.682	25-81-106	3.7	38	1	51	44	12	20	234	8.1

### **Season Notes**

**NOTE:** Hogg will miss the remainder of the 2016-17 season while rehabbing an ankle injury originally suffered during a win over Georgia on Jan. 21.

Filled out statsheet in first game of the season against Northwestern State (11/11), scored seven points, corralled four rebounds, dished three assists. swiped two steals and made one block in 25 minutes of floor time ... matched career-high nine rebounds against American (11/14) to go along with 12 points, four assists, two steals and a block ... tallied season-high 17 points on five three-pointers against Southern Cal (11/18) ... averaged nearly 17 points per game at the Wood Legacy Classic in Los Angeles, scoring a career-high 25 points in the first round game against CSUN, then registered first career double-double with 17 points and 10 rebounds against Virginia Tech in the second round ... set career-high nine assists against A&M Corpus Christi (12/5), finished with seven points, three blocks, three rebounds and a steal against the Islanders in 33 minutes of action ... scored 15 points against SC State (12/10), on 6-for-11 shooting including a trio of three-point baskets ... scored 10 points against Arizona (12/17) ... tied his career high with five 3-pointers vs. Saint Francis (12/21) adding a personal-best three blocked shots ... reached 20-point mark for the third time in his career, finished with 21 points against Tennessee (12/29) ... matched career-high with 25 points at South Carolina (1/7), finished with personal best 7 made three-pointers on just 9 attempts against the Gamecocks ...finished in double figures for the 11th time in 16 games this season, tallied 13 points in a career-high 39 minutes against Miss. St. (1/14) ... scored in double figures for the 20th time in his career, ending play with 16 points on 6-of-19 shooting against Georgia (1/21).

### Personal

Dennis Hogg, Jr., was born in Columbus, Ohio, on Sept. 3, 1996, to parents Dennis and Sherry Hogg ... has a brother, Darren, and two sisters, Heather and Hannah ... majoring in sports management ... enjoys listening to Drake, bowling and fishing in his spare time ... chose Texas A&M over Arizona, Baylor, Oklahoma State, Texas and UCLA among others.



# **ERIC VILA**

VEE-LA



Position	Forward
Height	6-11
Weight	206 lbs
Class (Exp).	Freshman (HS
Hometown	Girona, Spair
Maior	Rusiness Administration

		Season Highs			Career Highs (at A&M)
PTS	8	vs American (11/14/16)	PTS	8	vs American (11/14/16)
RBS	5	vs Northwestern State (11/11/16)	RBS	5	vs Northwestern State (11/11/16)
AST	3	vs Northwestern State (11/11/16) & Arizona (12/17/16)	AST	3	vs Northwestern State (11/11/16) & Arizona (12/17/16)
STL	2	vs CSUN (11/24/16) & Arizona (12/17/16)	STL	2	vs CSUN (11/24/16) & Arizona (12/17/16)
BLK	-	_	BLK	_	-
3РМ	2	vs American (11/14/16)	3РМ	2	vs American (11/14/16)
MIN	22	vs CSUN (11/24/16)	MIN	22	vs CSUN (11/24/16)

					2016	5-17 (	iame-	by-Ga	ıme Sta	tisti	CS					0 1 5 0 0 8 0 0 0 0 0 2 6 0 1 3 0 0 0 0 1 4 0 1 5 0 1 0 0 2 0 0 0 2 0 0 2										
		Min	FG-A	Pct	3FG-A	Pct	FT-A	Pct	O-D-Tot	Avg	PF	FO	A	то	Blk	Stl	Pts	Avg								
N 11	NORTHWESTERN STATE	21	2-7	.286	1-5	.200	0-1	.000	1-4-5	5.0	2	0	3	0	0	1	5	5.0								
N 14	AMERICAN	17	3-5	.600	2-2	1.000	0-0	.000	0-3-3	4.0	1	0	2	1	0	0	8	6.5								
N 18	SOUTHERN CAL	8	0-1	.000	0-0	.000	0-0	.000	0-3-3	3.7	1	0	0	3	0	0	0	4.3								
N 24	vs CSUN	22	2-6	.333	0-1	.000	2-2	1.000	1-3-4	3.8	1	0	2	1	0	2	6	4.8								
N 25	vs Virginia Tech	7	1-1	1.000	1-1	1.000	0-0	.000	0-0-0	3.0	0	0	1	1	0	1	3	4.4								
N 27	vs UCLA	9	0-1	.000	0-0	.000	0-2	.000	0-0-0	2.5	0	0	0	0	0	0	0	3.7								
D 5	A&M-CORPUS CHRISTI	10	1-2	.500	0-1	.000	2-2	1.000	0-0-0	2.1	2	0	0	0	0	1	4	3.7								
D 7	DENVER	17	1-5	.200	0-3	.000	3-5	.600	0-4-4	2.4	2	0	1	0	0	1	5	3.9								
D 10	SC STATE	9	0-2	.000	0-1	.000	0-0	.000	0-4-4	2.6	0	0	0	2	0	1	0	3.4								
D 17	vs. Arizona	17	0-1	.000	0-0	.000	0-1	.000	0-1-1	2.4	1	0	3	0	0	2	0	3.1								
D 21	ST. FRANCIS	15	1-5	.200	0-2	.000	0-0	.000	0-1-1	2.3	0	0	1	0	0	0	2	3.0								
D 29	TENNESSEE						D	ID NOT PL	AY																	
J 3	at Kentucky	10	0-0	.000	0-0	.000	2-2	1.000	1-0-1	2.2	1	0	1	0	0	0	2	2.9								
J 7	at South Carolina						D	ID NOT PL	AY																	
J 11	LSU	8	0-1	.000	0-0	.000	0-0	.000	0-3-3	2.2	0	0	2	0	0	0	0	2.7								
J 14	at Mississippi State	7	0-2	.000	0-2	.000	0-0	.000	0-1-1	2.1	1	0	0	0	0	0	0	2.5								
<u>J</u> 17	ARKANSAS						D	ID NOT PL	AY																	
J 21	GEORGIA	2	0-0	.000	0-0	.000	0-0	.000	0-0-0	2.0	0	0	0	0	0	0	0	2.3								
J 25	at Ole Miss	6	0-3	.000	0-1	.000	0-0	.000	0-0-0	1.9	0	0	0	3	0	0	0	2.2								
J 28	at West Virginia						D	ID NOT PL	AY																	
<u>J</u> 31	VANDERBILT						D	ID NOT PL	AY																	
F 4	at LSU						D	ID NOT PL	AY																	
F 8	MISSOURI						D	ID NOT PL	AY																	
F 11	at Florida						D	ID NOT PL	4Y																	
F 16	at Vanderbilt						D	ID NOT PL	AY																	
F 18	AUBURN	9	1-1	1.000	0-0	.000	0-0	.000	0-3-3	1.9	0	0	0	0	0	0	2	2.2								
F 22	at Arkansas																									
F 25	ALABAMA																									
F 28	at Missouri																									
M 4	KENTUCKY																									
TOTAI	LS (17 gp/ - gs)	194	12-43	.279	4-19	.211	9-15	.600	3-30-33	1.9	12	0	16	11	0	9	37	2.2								

						A&M	l Care	er Sta	atistic	s•All G	iame	S							
	GP-GS	Min	Avg	FG-A	Pct	3FG-A	Pct	FT-A	Pct	O-D-Tot	Avg	PF	FO	A	TO	Blk	Stl	Pts	Avg
2016-17	17-0	194	11.4	12-43	.279	4-19	.211	9-15	.600	3-30-33	1.9	12	0	16	11	0	9	37	2.2
TOTAL	17-0	194	11.4	12-43	.279	4-19	.211	9-15	.600	3-30-33	1.9	12	0	16	11	0	9	37	2.2

					A&M	Caree	r Stat	istics	• Con	ference	Gan	nes C	Inly						
	GP-GS	Min	Avg	FG-A	Pct	3FG-A	Pct	FT-A	Pct	O-D-Tot	Avg	PF	FO	A	TO	Blk	Stl	Pts	Avg
2016-17	6-0	42	7.0	1-7	.143	0-3	.000	2-2	1.000	1-7-8	1.3	2	0	3	3	0	0	4	0.7
TOTAL	6-0	42	7.0	1-7	.143	0-3	.000	2-2	1.000	1-7-8	1.3	2	0	3	3	0	0	4	0.7

### **Season Notes**

Made Texas A&M debut against Northwestern State (11/11), playing 21 minutes, finished with five points and five rebounds against Demons ... gave Reed Arena crowd a boost as the Aggies headed to the lockerroom against American (11/14) making a 75-foot buzzer beater, scored eight points and corralled three boards against the Eagles.

### **Personal**

Born May, 15, 1998, in Girona, Spain, to mother Esther Vila ... in his spare time enjoys magic, going to the movies and traveling ... chose to join the Aggies after drawing attention from schools including Houston, Oregon, Utah, Wake Forest and Wichita State among others ... majoring in business administration



### ADMON GILDER

3

Position	Guard
Height	6-4
Weight	198 lbs.
Class (Exp)	Sophomore (1L)
Hometown	Dallas, Texas
High School	Madison HS
Major	Business Administration

		Season Highs			Career Highs
PTS	24	at West Virginia (1/28/17)	PTS	24	at West Virginia (1/28/17)
RBS	8	at Vanderbilt (2/16/17)	RBS	8	at Vanderbilt (2/16/17)
AST	7	vs Virginia Tech (11/25/16) & at Ole Miss (1/25/17)	AST	7	vs Virginia Tech (11/25/16) & at Ole Miss (1/25/17)
STL	5	at Florida (2/11/17)	STL	5	at Georgia (1/16/16) & at Florida (2/11/17)
BLK	2	vs American (11/14/16)	BLK	2	vs American (11/14/16)
3РМ	6	vs Missouri (2/8/17)	3РМ	6	vs Missouri (2/8/17)
MIN	40	eight times, last at Vanderbilt (2/16/17)	MIN	40	eight times, last at Vanderbilt (2/16/17)

					2016	5-17 (	iame-	by-Ga	ame Sta	tistic	CS							
		М	in FG-A	Pct	3FG-A	Pct	FT-A	Pct	O-D-Tot	Avg	PF	FO	A	TO	Blk	Stl	Pts	Avg
N 11	NORTHWESTERN STATE	2	4 3-7	.429	2-4	.500	0-0	.000	2-2-4	4.0	2	0	5	3	0	0	8	8.0
N 14	AMERICAN	' 2	9 4-7	.571	0-2	.000	1-1	1.000	2-3-5	4.5	3	0	5	4	2	1	9	8.5
N 18	SOUTHERN CAL	3	9 2-10	.200	0-5	.000	4-7	.571	0-4-4	4.3	3	0	4	1	0	4	8	8.3
N 24	vs CSUN	2	7 7-11	.636	1-3	.333	2-2	1.000	3-4-7	5.0	2	0	5	1	1	3	17	10.5
N 25	vs Virginia Tech	3	7 6-12	.500	1-4	.250	1-2	.500	1-2-3	4.6	4	0	7	3	0	1	14	11.2
N 27	vs UCLA	3	7 6-12	.500	3-6	.500	2-3	.667	0-5-5	4.7	2	0	3	4	0	3	17	12.2
D 5	A&M-CORPUS CHRISTI	3	6 6-12	.500	4-6	.667	1-2	.500	0-2-2	4.3	0	0	6	4	1	3	17	12.9
D 7	DENVER	2	6 3-8	.375	1-5	.200	0-0	.000	0-4-4	4.3	2	0	5	2	1	1	7	12.1
D 10	SC STATE	3	0 6-11	.545	1-5	.200	3-4	.750	1-5-6	4.4	4	0	4	1	1	2	16	12.6
D 17	vs. Arizona	3	9 5-10	.500	1-2	.500	2-2	1.000	2-3-5	4.5	3	0	3	1	0	2	13	12.6
D 21	ST. FRANCIS	2	5 3-6	.500	2-2	1.000	2-2	1.000	0-1-1	4.2	1	0	4	2	0	2	10	12.4
D 29	TENNESSEE	3	7 5-13	.385	0-3	.000	4-5	.800	3-2-5	4.3	3	0	3	5	0	2	14	12.5
<u>J</u> 3	at Kentucky	2	9 5-13	.385	2-3	.667	1-3	.333	2-4-6	4.4	5	1	2	1	0	2	13	12.5
<u>J</u> 7	at South Carolina	3	3 3-8	.375	0-2	.000	0-0	.000	0-7-7	4.6	1	0	4	5	0	1	6	12.1
J 11	LSU	2	4 3-6	.500	1-3	.333	7-8	.875	0-2-2	4.4	2	0	3	1	0	1	14	12.2
J 14	at Mississippi State	1	7 2-3	.667	0-1	.000	2-3	.667	1-0-1	4.2	1	0	0	1	0	1	6	11.8
<u>J</u> 17	ARKANSAS	3	9 5-9	.556	4-6	.667	2-2	1.000	0-0-0	3.9	3	0	3	3	0	2	16	12.1
J 21	GEORGIA	4	0 3-10	.300	2-6	.333	3-4	.750	0-2-2	3.8	1	0	4	2	1	4	11	12.0
J 25	at Ole Miss	4	0 6-11	.545	4-6	.667	6-6	1.000	3-4-7	4.0	0	0	7	3	0	4	22	12.5
J 28	at West Virginia	4	0 7-16	.438	4-9	.444	6-8	.750	0-2-2	3.9	4	0	6	6	0	2	24	13.1
J 31	VANDERBILT	4	0 3-14	.214	3-8	.375	2-4	.500	1-2-3	3.9	0	0	2	0	0	0	11	13.0
F 4	at LSU	4	0 7-11	.636	3-5	.600	3-4	.750	2-4-6	4.0	2	0	5	1	0	2	20	13.3
F 8	MISSOURI	4	0 7-13	.538	6-10	.600	2-4	.500	0-3-3	3.9	2	0	3	4	1	3	22	13.7
F 11	at Florida	4	0 4-13	.308	2-5	.400	2-2	1.000	1-1-2	3.8	4	0	0	3	0	5	12	13.6
F 16	at Vanderbilt	4	0 4-14	.286	2-7	.286	4-4	1.000	2-6-8	4.0	2	0	5	2	0	1	14	13.6
F 18	AUBURN	3	6 7-10	.700	2-3	.667	1-4	.250	0-3-3	4.0	1	0	5	6	1	3	17	13.8
F 22	at Arkansas																	
F 25	ALABAMA																	
F 28	at Missouri																	
M 4	KENTUCKY																	
TOTA	LS (26 gp/ 25 gs)	88	4 122-270	.452	51-121	.421	63-86	.733	26-77-103	4.0	57	1	103	69	9	55	358	13.8

						Cá	areer	Statis	tics	All Gam	les								
	GP-GS	Min	Avg	FG-A	Pct	3FG-A	Pct	FT-A	Pct	O-D-Tot	Avg	PF	FO	Α	TO	Blk	Stl	Pts	Avg
2015-16	37-0	755	20.4	87-202	.431	35-101	.347	51-67	.761	16-70-86	2.3	57	0	50	27	5	34	260	7.0
2016-17	26-25	884	34.0	122-270	.452	51-121	.421	63-86	.733	26-77-103	4.0	57	1	103	69	9	55	358	13.8
TOTAL	63-25	1639	26.0	209-472	.443	86-222	.387	114-153	.745	42-147-189	3.0	114	1	153	96	14	89	618	9.8

					Ca	reer S	tatist	ics • C	onfei	ence Ga	ımes	Onl	y						
	GP-GS	Min	Avg	FG-A	Pct	3FG-A	Pct	FT-A	Pct	O-D-Tot	Avg	PF	FO	Α	TO	Blk	Stl	Pts	Avg
2015-16	18-0	342	19.0	42-95	.442	19-53	.358	15-24	.625	8-28-36	2.0	31	0	22	10	3	17	118	6.6
2016-17	14-13	495	35.4	64-148	.432	31-68	.456	39-53	.736	15-40-55	3.9	27	1	46	37	3	31	198	14.1
TOTAL	22.12	027	26.2	106-242	126	E0-121	412	E4.77	701	22.60.01	20	EO	- 1	60	47	-	40	216	

### **Season Notes**

Has emerged as a leader for the Aggies in the offseason ... matched career highs in assists (5) and rebounds (5) to go along with nine points and two blocks against American (11/14) ... finished with eight points, four rebounds and four assists in career-high 39 minutes against USC (11/18) ... scored in double-figures all three games at the Wooden Legacy in California, including a career-high 17 points against CSUN and UCLA. The sophomore shot .500 or better in all three games on the west coast and registered career-highs in rebounds (7 vs CSUN) and assists (7 vs Virginia Tech) in the Holiday tournament ... posted fourth consecutive doubledigit scoring game vs. A&M Corpus Christi (12/5). matching career-high 17 points with season-high four three-point field goals ... filled up the stat-sheet against Denver (12/7), finishing with seven points, five assists, four rebouds, one block and a steal in 26 minutes of action against the Pioneers ... finished in double-figures for the fifth time in last six games, scored 16 points against SC State (12/10), added six rebounds, four assists, two steals and a block against the Bulldogs ... finished in doubles figures for sixth time this season against Arizona (12/17), in addition to his 13 points, Gilder added five rebounds, three assists and two steals in career-high 39 minutes ... turned in 20th double-digit scoring performance in his 50th career game, finished with 13 points at Kentucky (1/3) ... tallied 16 points on a career-high tying four three-pointers against Arkansas (1/17) ... tied his season-high with four steals against Georgia (1/21), while reaching double-digit scoring (11 points) for the 24th time in his career ... played all 40 minutes for the second straight contest at Ole Miss (1/25), producing a career-best 22 points on 6-of-11 shooting with a 4-of-6 mark from beyond the 3-point arc to go along with matching his personal best in assits (7) and rebounds (7) ... notched a career-high 24 points to reach the 20-point plateau for the second straight game at West Virginia (1/28), played all 40 minutes for the third consecutive contest ... played all 40 minutes for the fourth consecutive game against Vanderbilt (1/31), contributing 11 points ... scored 20 points for the third time last four games in road win at LSU (2/4), playing all 40 minutes for fifth straight game ... did not miss a minute against Missouri (2/7), eclipsed 20 point mark for fourth time in last five games ... registered a career-high five steals against Florida (2/11), playing all 40 minutes for seventh straight game ... finished with 14 points, five assists and a personal-best eight rebounds at Vanderbilt (2/16).

### **Personal**

Admon Gilder was born in Dallas, Texas, on Nov. 14, 1995, to parents Admon Gilder, Sr. and Paula Gilder ... Has a brother, Y'kendrick, and a sister, Teamber ... majoring in business administration ... in his spare time enjoys watching movies.



### J.C. HAMPTON



Position	uard
Height	6-1
Weight19	2 lbs.
Class (Exp)Senior (Grad	l) (TR)
HometownGainesville, Ge	eorgia
High School East H	all HS
Previous SchoolLip	somb
MajorM.S. in Recreation, Park and Tourism Sci	ences

		Season Highs			Career Highs (at A&M)
PTS	21	vs Denver (12/7/16) & at West Virginia (1/28/17)	PTS	21	vs Denver (12/7/16) & at West Virginia (1/28/17)
RBS	4	three times, last vs Auburn (2/18/17)	RBS	4	three times, last vs Auburn (2/18/17)
AST	5	vs Missouri (2/8/17)	AST	5	vs Missouri (2/8/17)
STL	2	four times, last vs Georgia (1/21/17)	STL	2	four times, last vs Georgia (1/21/17)
BLK	_	_	BLK	_	
3РМ	5	vs Denver (12/7/16) & at West Virginia (1/28/17)	3PM	5	vs Denver (12/7/16) & at West Virginia (1/28/17)
MIN	37	at Vanderbilt (2/16/17)	MIN	37	at Vanderbilt (2/16/17)

					2016	<b>6-17 (</b>	Game-	by-Ga	ıme Sta	tistic	CS							
		Mir	n FG-A	Pct	3FG-A	Pct	FT-A	Pct	O-D-Tot	Avg	PF	FO	A	TO	Blk	Stl	Pts	Avg
N 11	NORTHWESTERN STATE	22	2-3	.667	0-1	.000	2-2	1.000	0-1-1	1.0	1	0	2	3	0	0	6	6.0
N 14	AMERICAN	27	2-5	.400	2-5	.400	1-2	.500	0-2-2	1.5	2	0	1	0	0	0	7	6.5
N 18	SOUTHERN CAL	30	1-6	.167	0-3	.000	0-1	.000	0-3-3	2.0	2	0	4	1	0	0	2	5.0
N 24	vs CSUN	18	3-5	.600	3-5	.600	0-0	.000	0-2-2	2.0	3	0	1	0	0	0	9	6.0
N 25	vs Virginia Tech	22	0-5	.000	0-3	.000	0-0	.000	0-4-4	2.4	2	0	1	2	0	0	0	4.8
N 27	vs UCLA	33	1-5	.200	1-2	.500	0-0	.000	0-1-1	2.2	2	0	2	1	0	2	3	4.5
D 5	A&M-CORPUS CHRISTI	22	1-2	.500	0-1	.000	0-0	.000	0-2-2	2.1	4	0	1	2	0	0	2	4.1
D 7	DENVER	25	7-10	.700	5-7	.714	2-2	1.000	0-2-2	2.1	2	0	2	0	0	1	21	6.3
D 10	SC STATE	34	0-5	.000	0-4	.000	3-4	.750	0-2-2	2.1	1	0	3	0	0	0	3	5.9
D 17	vs. Arizona	22	0-3	.000	0-1	.000	2-2	1.000	2-1-3	2.2	2	0	3	2	0	0	2	5.5
D 21	ST. FRANCIS	16	2-2	1.000	2-2	1.000	4-4	1.000	0-1-1	2.1	1	0	3	1	0	0	10	5.9
D 29	TENNESSEE	30	2-5	.400	2-3	.667	5-6	.833	1-2-3	2.2	2	0	3	0	0	0	11	6.3
<u>J</u> 3	at Kentucky	18	1-3	.333	1-2	.500	0-0	.000	0-0-0	2.0	3	0	0	2	0	0	3	6.1
<u>J</u> 7	at South Carolina	11	2-4	.500	1-3	.333	0-0	.000	0-0-0	1.9	1	0	3	1	0	0	5	6.0
<u>J 11</u>	LSU	21	1-3	.333	1-3	.333	6-6	1.000	0-3-3	1.9	0	0	3	2	0	2	9	6.2
J 14	at Mississippi State	10	0-1	.000	0-1	.000	0-0	.000	0-1-1	1.9	1	0	0	2	0	0	0	5.8
<u>J</u> 17	ARKANSAS	21	2-7	.286	1-4	.250	1-1	1.000	0-2-2	1.9	1	0	1	0	0	2	6	5.8
<u>J</u> 21	GEORGIA	14	1-2	.500	1-1	1.000	0-0	.000	0-1-1	1.8	0	0	0	0	0	2	3	5.7
J 25	at Ole Miss	21	2-3	.667	1-2	.500	1-2	.500	0-0-0	1.7	2	0	4	1	0	0	6	5.7
<u>J</u> 28	at West Virginia	27	8-9	.889	5-6	.833	0-0	.000	0-1-1	1.7	3	0	1	1	0	0	21	6.5
<u>J</u> 31	VANDERBILT	25	2-5	.400	1-4	.250	0-0	.000	0-2-2	1.7	0	0	1	1	0	1	5	6.4
F 4	at LSU	28	4-9	.444	4-9	.444	3-6	.500	0-3-3	1.8	3	0	2	1	0	0	15	6.8
F 8	MISSOURI	32	1-6	.167	0-4	.000	0-1	.000	0-1-1	1.7	2	0	5	0	0	1	2	6.6
F 11	at Florida	32	2-4	.500	1-1	1.000	1-1	1.000	0-4-4	1.8	3	0	1	2	0	1	6	6.5
F 16	at Vanderbilt	37	1-4	.250	1-1	1.000	0-0	.000	0-2-2	1.8	4	0	1	0	0	0	3	6.4
F 18	AUBURN	28	3-5	.600	3-4	.750	3-4	.750	0-4-4	1.9	2	0	2	4	0	0	12	6.6
F 22	at Arkansas																	
F 25	ALABAMA																	
F 28	at Missouri																	
M 4	KENTUCKY																	
ΤΩΤΑ	I S (26 an/ 17 as)	626	51-121	421	36-82	439	34-44	773	3-47-50	19	49	n	50	29	Λ	12	172	6.6

				A&	M Ca	reer S	tatist	ics • A	II Gar	nes (A&	M Ca	ireei	r On	ly)					
	GP-GS	Min	Avg	FG-A	Pct	3FG-A	Pct	FT-A	Pct	O-D-Tot	Avg	PF	FO	A	TO	Blk	Stl	Pts	Avg
2016-17	26-17	626	24.1	51-121	.421	36-82	.439	34-44	.773	3-47-50	1.9	49	0	50	29	0	12	172	6.6
TOTAL	26-17	626	24.1	51-121	.421	36-82	.439	34-44	.773	3-47-50	1.9	49	0	50	29	0	12	172	6.6

					A&M	Caree	r Stat	istics	• Con	ference	Gan	ies C	nly						
	GP-GS	Min	Avg	FG-A	Pct	3FG-A	Pct	FT-A	Pct	O-D-Tot	Avg	PF	FO	A	TO	Blk	Stl	Pts	Avg
2016-17	14-6	328	23.4	24-61	.393	18-42	.429	20-27	.741	1-25-26	1.9	24	0	26	16	0	9	86	6.1
TOTAL	14-6	328	23.4	24-61	.393	18-42	.429	20-27	.741	1-25-26	1.9	24	0	26	16	0	9	86	6.1

### **Season Notes**

Started at guard during the exhibition vs. St. Edwards (11/4), contributing six points on a perfect 2-for-2 mark from 3-point range ... made Maroon & White debut in season-opener against Northwestern State (11/14), finished with six points, two assists and a rebound against Demons ... scored A&M careerhigh nine points in Wooden Legacy first round game against CSUN, scoring a trio of three-pointers ... set Texas A&M career-high 21 points against Denver (12/7), was 7-for-10 from the floor and 5-of-7 behind the three-point arc matching DJ Hogg for most made three-point baskets in a game this season ... scored 10 points by making two 3-point baskets and going 4-of-4 from the free throw line against Saint Francis (12/21) ... matched A&M career-high four assists in win at Ole Miss (1/25) ... reached the 20-point plateau for the second time this season at West Virginia (1/28), converting 8-of-9 shot attempts with a 5-of-6 mark from 3-point range ... scored in doubles figures for the fifth time at LSU (2/4), finished with 15 points, three rebounds and a pair of assists against Tigers.

### **Personal**

Joshua Cole Hampton was born Aug, 6, 1994, in Gainesville, Ga., to parents Alfred and Sharon Hampton ... has one sister, Symone ... pursuing a Master's Degree in parks and tourism sciences at Texas A&M.



### **TONNY TROCHA-MORELOS**

TONY
TRO-SHA MOR-AY-LOS



Position	Center
Height	6-10
Weight	224 lbs.
Class (Exp)	Junior (2L)
Hometown	Cartagena, Colombia
High School	Mayor Jose Celestino Mutis
Major	University Studies Business

		Season Highs			Career Highs
PTS	16	vs Missouri (2/8/17)	PTS	16	vs Missouri (2/8/17)
RBS	12	vs Tennessee (12/29/16)	RBS	12	vs Tennessee (12/29/16)
AST	6	vs Arizona (12/17/16)	AST	6	vs Arizona (12/17/16)
STL	4	at Ole Miss (1/25/17)	STL	4	at Ole Miss (1/25/17)
BLK	3	vs LSU (1/11/17) & vs Missouri (2/8/17)	BLK	3	vs LSU (1/11/17) & vs Missouri (2/8/17)
3PM	3	vs UCLA (11/27/16)	3PM	4	vs Gonzaga (11/26/15)
MIN	36	at Ole Miss (1/25/17)	MIN	36	at Ole Miss (1/25/17)

					2016	-17	Game-	by-Ga	ame Sta	tistic	CS							
		М	in FG-A	Pct	3FG-A	Pct	FT-A	Pct	O-D-Tot	Avg	PF	FO	A	TO	Blk	Stl	Pts	Avg
N 11	NORTHWESTERN STATE	1	9 5-6	.833	0-1	.000	1-2	.500	1-3-4	4.0	1	0	1	1	1	1	11	11.0
N 14	AMERICAN	1	8 0-4	.000	0-2	.000	0-0	.000	0-1-1	2.5	2	0	0	0	1	0	0	5.5
N 18	SOUTHERN CAL	* 3	0 6-14	.429	1-2	.500	2-4	.500	3-4-7	4.0	0	0	1	0	1	1	15	8.7
N 24	vs CSUN	1	8 3-5	.600	1-2	.500	2-2	1.000	1-1-2	3.5	0	0	2	0	1	0	9	8.8
N 25	vs Virginia Tech	` 2	1 3-10	.300	0-3	.000	1-2	.500	2-3-5	3.8	1	0	0	2	0	0	7	8.4
N 27	vs UCLA	• 3	0 4-8	.500	3-6	.500	0-0	.000	4-5-9	4.7	1	0	1	1	0	0	11	8.8
D 5	A&M-CORPUS CHRISTI	` 2	8 5-11	.455	2-4	.500	1-4	.250	1-0-1	4.1	0	0	2	1	0	0	13	9.4
D 7	DENVER	1	9 6-6	1.000	0-0	.000	3-4	.750	1-4-5	4.3	1	0	3	0	0	0	15	10.1
D 10	SC STATE	* 2	8 3-5	.600	0-1	.000	3-3	1.000	1-4-5	4.3	0	0	2	0	0	0	9	10.0
D 17	vs. Arizona	* 3	5 0-5	.000	0-2	.000	0-0	.000	4-6-10	4.9	4	0	6	3	0	0	0	9.0
D 21	ST. FRANCIS	` 2	5 3-6	.500	1-2	.500	2-2	1.000	2-4-6	5.0	2	0	2	0	0	1	9	9.0
D 29	TENNESSEE	• 3	4 1-9	.111	0-4	.000	1-3	.333	4-8-12	5.6	4	0	1	1	1	0	3	8.5
J 3	at Kentucky	2	6 2-5	.400	1-3	.333	1-2	.500	1-3-4	5.5	3	0	2	1	2	0	6	8.3
<u>J</u> 7	at South Carolina		7 2-5	.400	2-3	.667	0-0	.000	0-0-0	5.1	3	0	1	3	0	1	6	8.1
J 11	LSU	2	5 6-14	.429	2-6	.333	0-0	.000	2-4-6	5.1	1	0	1	0	3	2	14	8.5
J 14	at Mississippi State	* 3	2 2-7	.286	1-6	.167	4-4	1.000	4-4-8	5.3	1	0	4	1	1	0	9	8.6
<u>J</u> 17	ARKANSAS	2	2 2-5	.400	0-1	.000	1-2	.500	1-3-4	5.2	3	0	0	3	2	1	5	8.4
J 21	GEORGIA	1	5 0-0	.000	0-0	.000	1-2	.500	0-1-1	5.0	4	0	2	1	0	1	1	7.9
J 25	at Ole Miss	• 3	6 3-11	.273	1-5	.200	2-2	1.000	3-2-5	5.0	1	0	2	2	1	4	9	8.0
J 28	at West Virginia	1	9 1-7	.143	1-4	.250	0-0	.000	1-4-5	5.0	5	1	1	1	1	2	3	7.8
J 31	VANDERBILT		1 3-8	.375	0-2	.000	3-3	1.000	1-5-6	5.0	3	0	4	3	0	1	9	7.8
F 4	at LSU	* 2	7 3-9	.333	0-1	.000	0-0	.000	3-3-6	5.1	1	0	3	1	1	2	6	7.7
F 8	MISSOURI	2		.583	1-2	.500	1-1	1.000	0-3-3	5.0	4	0	1	2	3	0	16	8.1
F 11	at Florida	• 3	1 4-9	.444	0-2	.000	0-0	.000	2-2-4	5.0	4	0	3	1	0	0	8	8.1
F 16	at Vanderbilt	* 3		.385	0-6	.000	0-1	.000	0-5-5	5.0	0	0	2	1	1	2	10	8.2
F 18	AUBURN	* 3	1 5-9	.556	1-2	.500	0-1	.000	1-5-6	5.0	0	0	2	4	0	3	11	8.3
F 22	at Arkansas																	
F 25	ALABAMA																	
F 28	at Missouri																	
M 4	KENTUCKY																	
TOTA	LS (26 gp/ 22 gs)	6	73 84-20	3 .414	18-72	.250	29-44	.659	43-87-130	5.0	49	1	49	33	20	22	215	8.3

	Career Statistics • All Games																		
	GP-GS	Min	Avg	FG-A	Pct	3FG-A	Pct	FT-A	Pct	O-D-Tot	Avg	PF	FO	Α	TO	Blk	Stl	Pts	Avg
2014-15	29-1	297	10.2	18-64	.281	0-5	.000	7-19	.368	23-34-57	2.0	33	0	5	11	12	6	43	1.5
2015-16	37-11	644	17.4	103-223	.462	30-81	.370	24-48	.500	61-96-157	4.2	67	0	37	27	23	15	260	7.0
2016-17	26-22	673	25.9	84-203	.414	18-72	.250	29-44	.659	43-87-130	5.0	49	1	49	33	20	22	215	8.3
TOTAL	92-34	1614	17.5	205-490	.418	48-158	.304	60-111	.541	127-217-344	1 3.7	149	1	91	71	55	43	518	5.6

	Career Statistics • Conference Games Only																		
	GP-GS	Min	Avg	FG-A	Pct	3FG-A	Pct	FT-A	Pct	O-D-Tot	Avg	PF	FO	Α	TO	Blk	Stl	Pts	Avg
2014-15	17-0	169	9.9	11-32	.344	0-1	.000	5-12	.417	15-19-34	2.0	23	0	3	7	5	3	27	1.6
2015-16	18-1	283	15.7	42-100	.420	10-36	.278	13-20	.650	26-39-65	3.6	28	0	11	9	10	7	107	5.9
2016-17	14-10	383	27.4	45-116	.388	9-43	.209	14-21	.667	22-48-70	5.0	32	0	28	24	15	17	113	8.1
TOTAL	49-11	835	17.0	98-248	.395	19-80	.238	32-53	.604	63-106-169	3.4	83	0	42	40	30	27	247	5.0

### **Season Notes**

Approached a double-double during the exhibition win over St. Edwards (11/4), registering 17 points and eight rebounds to go along with three assists and a steal ... one of two Aggies in double-figures in game one, finished with 11 points against Northwestern State (11/14) on 5-of-6 shooting ... finished with career-high 15 points in 30 minutes against USC (11/18), corralled then season-high seven rebounds against Trojans ... reached double-figure scoring for third time this season in Wooden Legacy Championship game against UCLA, was 4-for-8 from the floor including a trio of three point baskets to give the big-man 11 points against the Bruins. Pulled down nine rebounds in 30 minutes of action against UCLA ... tallied 13 points on 5-of-11 shooting against A&M Corpus Christi (12/5) ... matched season and career high 15 points in 19 minutes of action against Denver (12/7), was a perfect 6-for-6 from the floor and pulled down five rebounds against the Pioneers ... matched career-high 10 rebounds against Arizona (12/17) and dished out a career-best six assists against the Wildcats ... pitched in 14 points, six rebounds, three blocks, two steals and an assist in 25 minutes of court time against LSU (1/11), the trio of blocks set a career-high for the Cartagena, Columbia, native ... neared double-double against Miss. St. (1/15), finishing with nine points and eight rebounds agianst the Bulldogs ... pl;ayed career-high 36 minutes in win at Ole Miss (1/25), finished with nine points and five rebounds to go along with career-high four steals ... set career-high in points (16) on 7-for-12 shooting against Missouri (2/7) ... reached doublefigures, scoring 10 points, at Vanderbilt (2/16).

### Personal

Tonny Trocha-Morelos is the son of Mariano Trocha and Betty Morelos ... born June 21, 1994, in Cartagena, Colombia ... has three brothers - Mariano, Sergio and Charles ... majoring in university studies business with hopes of one day being a CPA ... in his spare time enjoys listening to music, watching Netflix, playing video games, Skyping with family and spending time with friends.



# **MARK FRENCH**

11

Position	Guard
Height	5-8
Weight	150 lbs
Class (Exp)	Freshman (HS)
Hometown	Plano, Texas
High School	Prestonwood Christian Academy
Major	Business Administration

		Season Highs			Career Highs
PTS	4	vs Auburn (2/18/17)	PTS	4	vs Auburn (2/18/17)
RBS	_	-	RBS	-	-
AST	_	-	AST	_	-
STL	_	-	STL	-	-
BLK	_	-	BLK	_	-
3РМ	1	vs Auburn (2/18/17)	3РМ	1	vs Auburn (2/18/17)
MIN	2	vs CSUN (11/27/16)	MIN	2	vs CSUN (11/27/16)

### 2016-17 Game-by-Game Statistics

		Min	FG-A	Pct	3FG-A	Pct	FT-A	Pct	O-D-Tot	Avg	PF	F0	A	TO	Blk	Stl	Pts	Avg
N 11	NORTHWESTERN STATE						D	ID NOT PLA	NY									
N 14	AMERICAN						D	ID NOT PLA	NY									
N 18	SOUTHERN CAL							ID NOT PLA										
N 24	vs CSUN	2	0-1	.000	0-0	.000	0-0	.000	0-0-0	0.0	1	0	0	1	0	0	0	0.0
N 25	vs Virginia Tech						D	ID NOT PLA	NY									
N 27	vs UCLA						D	ID NOT PLA	NY									
D 5	A&M-CORPUS CHRISTI						D	ID NOT PLA	NY									
D 7	DENVER	1	0-1	.000	0-1	.000	0-0	.000	0-0-0	0.0	0	0	0	0	0	0	0	0.0
D 10	SC STATE						D	ID NOT PLA	NY									
D 17	vs. Arizona						D	ID NOT PLA	NY									
D 21	ST. FRANCIS						D	ID NOT PLA	NY									
D 29	TENNESSEE						D	ID NOT PLA	NY									
<u>J</u> 3	at Kentucky						D	ID NOT PLA	lΥ									
<u>J 7</u>	at South Carolina						D	ID NOT PLA	NY									
J 11	LSU						D	ID NOT PLA	NY									
J 14	at Mississippi State						D	ID NOT PLA	NY									
J 17	ARKANSAS						D	ID NOT PLA	NY									
J 21	GEORGIA						D	ID NOT PLA	NY									
J 25	at Ole Miss						D	ID NOT PLA	NY									
J 28	at West Virginia						D	ID NOT PLA	NY									
J 31	VANDERBILT						D	ID NOT PLA	NY									
F 4	at LSU						D	ID NOT PLA	NY									
F 8	MISSOURI						D	ID NOT PLA	NY									
F 11	at Florida						D	ID NOT PLA	NY									
F 16	at Vanderbilt						D	ID NOT PLA	NY									
F 18	AUBURN	1	1-1	1.000	1-1	1.000	1-2	.500	0-0-0	0.0	0	0	0	0	0	0	4	1.3
F 22	at Arkansas																	
F 25	ALABAMA																	
F 28	at Missouri																	
M 4	KENTUCKY																	
TOTA	LS (3 gp/ - gs)	4	1-3	.333	1-2	.500	1-2	.500	0-0-0	0.0	1	0	0	1	0	0	4	1.3

						Ci	areer	Statis	itics •	All Gan	nes								
	GP-GS	Min	Avg	FG-A	Pct	3FG-A	Pct	FT-A	Pct	O-D-Tot	Avg	PF	FO	A	TO	Blk	Stl	Pts	Avg
2016-17	2-0	3	1.5	0-2	.000	0-1	.000	0-0	.000	0-0-0	0.0	1	0	0	1	0	0	0	0.0
TOTAL	2-0	3	1.5	0-2	.000	0-1	.000	0-0	.000	0-0-0	0.0	1	0	0	1	0	0	0	0.0

	Career Statistics • Conference Games Only																		
	GP-GS	Min	Avg	FG-A	Pct	3FG-A	Pct	FT-A	Pct	O-D-Tot	Avg	PF	FO	A	TO	Blk	Stl	Pts	Avg
2016-17	1-0	1	1.0	1-1	1.000	1-1	1.000	1-2	.500	0-0-0	0.0	0	0	0	0	0	0	4	4.0
TOTAL	1-0	1	1.0	1-1	1.000	1-1	1.000	1-2	.500	0-0-0	0.0	0	0	0	0	0	0	4	4.0

### **Season Notes**

Made Texas A&M debut in Wooden Legacy opening round game against CSUN ... made second appearance of the season against Denver (12/7) ... made first-career three pointer against Auburn (2/18).

### **Personal**

Mark Clifford French, Jr., was born Aug. 15, 1997 in Memphis, Tenn., to parents Mark Sr., and Carol French ... has one brother, Graham, and three sisters, Morgan, Mckenzie and Grace Grace ... majoring in business administration.



### **CHRIS COLLINS**

12

Position	Guard
Height	6-3
Weight	183 lbs.
Class (Exp)	Sophomore (1L)
Hometown	Friendswood, Texas
High School	Friendswood HS
Major	Industrial Distribution

		Season Highs			Career Highs
PTS	12	vs LSU (1/7/17)	PTS	12	vs LSU (1/7/17)
RBS	4	vs LSU (1/7/17)	RBS	4	vs LSU (1/7/17)
AST	8	vs LSU (1/7/17)	AST	8	vs LSU (1/7/17)
STL	2	vs Arkansas (1/17/17)	STL	2	vs Arkansas (1/17/17)
BLK	1	vs SC State (12/10/16) & at Vanderbilt (2/16/17)	BLK	1	vs SC State (12/10/16) & at Vanderbilt (2/16/17)
3РМ	2	vs LSU (1/7/17) & Georgia (1/21/17)	3РМ	2	vs LSU (1/7/17) & Georgia (1/21/17)
MIN	35	at Mississippi State (1/14/17)	MIN	35	at Mississippi State (1/14/17)

	2016-17 Game-by-Game Statistics  Min FG-A Pct 3FG-A Pct FT-A Pct 0-D-Tot Avg PF F0 A T0 Blk Stl Pts Avg																	
		Min	FG-A	Pct	3FG-A	Pct	FT-A	Pct	O-D-Tot	Avg	PF	FO	A	TO	Blk	Stl	Pts	Avg
N 11	NORTHWESTERN STATE	8	0-2	.000	0-2	.000	0-0	.000	0-1-1	1.0	3	0	0	2	0	0	0	0.0
N 14	AMERICAN						D	ID NOT PLA	AY									
N 18	SOUTHERN CAL						D	ID NOT PLA	AY									
N 24	vs CSUN	8	1-2	.500	0-1	.000	0-0	.000	0-1-1	1.0	1	0	0	0	0	0	2	1.0
N 25	vs Virginia Tech	13	0-2	.000	0-2	.000	0-0	.000	0-1-1	1.0	1	0	0	1	0	0	0	0.7
N 27	vs UCLA	1	0-0	.000	0-0	.000	0-0	.000	0-0-0	0.8	0	0	0	0	0	0	0	0.5
D 5	A&M-CORPUS CHRISTI	12	2-2	1.000	1-1	1.000	1-2	.500	1-1-2	1.0	0	0	0	0	0	1	6	1.6
D 7	DENVER	11	0-2	.000	0-2	.000	0-0	.000	0-0-0	0.8	1	0	2	0	0	0	0	1.3
D 10	SC STATE	4	0-0	.000	0-0	.000	0-0	.000	0-1-1	0.9	1	0	1	0	1	0	0	1.1
D 17	vs. Arizona	1	0-0	.000	0-0	.000	0-0	.000	0-0-0	0.8	0	0	0	0	0	0	0	1.0
D 21	ST. FRANCIS	16	0-1	.000	0-1	.000	0-0	.000	0-1-1	0.8	2	0	2	2	0	1	0	0.9
D 29	TENNESSEE						D	ID NOT PLA	AY									
<u>J</u> 3	at Kentucky '	22	2-3	.667	1-1	1.000	0-0	.000	0-3-3	1.0	3	0	1	3	0	0	5	1.3
<u>J 7</u>	at South Carolina '	29	1-2	.500	1-2	.500	0-0	.000	0-0-0	0.9	2	0	2	1	0	0	3	1.5
J 11	LSU '	26	4-6	.667	2-4	.500	2-2	1.000	0-4-4	1.2	2	0	8	2	0	0	12	2.3
J 14	at Mississippi State '	35	0-1	.000	0-1	.000	0-0	.000	0-2-2	1.2	1	0	3	1	0	1	0	2.2
<u>J</u> 17	ARKANSAS '	18	0-2	.000	0-2	.000	0-0	.000	0-2-2	1.3	5	1	3	1	0	2	0	2.0
J 21	GEORGIA	24	2-4	.500	2-4	.500	0-0	.000	0-1-1	1.3	3	0	2	0	0	0	6	2.3
J 25	at Ole Miss '	24	1-5	.200	1-4	.250	0-0	.000	1-1-2	1.3	2	0	3	1	0	0	3	2.3
J 28	at West Virginia '	23	0-2	.000	0-1	.000	0-1	.000	0-1-1	1.3	0	0	4	5	0	0	0	2.2
J 31	VANDERBILT '	13	0-1	.000	0-0	.000	0-0	.000	0-0-0	1.2	0	0	0	1	0	0	0	2.1
F 4	at LSU	14	0-2	.000	0-1	.000	0-0	.000	0-0-0	1.2	1	0	1	1	0	1	0	1.9
F 8	MISSOURI	12	0-1	.000	0-1	.000	0-0	.000	0-0-0	1.1	2	0	1	0	0	0	0	1.9
F 11	at Florida	5	0-0	.000	0-0	.000	0-0	.000	0-1-1	1.1	0	0	0	0	0	0	0	1.8
F 16	at Vanderbilt	18	0-1	.000	0-1	.000	0-0	.000	0-2-2	1.1	4	0	1	0	1	0	0	1.7
F 18	AUBURN	10	0-0	.000	0-0	.000	0-2	.000	0-2-2	1.2	1	0	3	0	0	0	0	1.6
F 22	at Arkansas																	
F 25	ALABAMA																	
F 28	at Missouri																	
M 4	KENTUCKY																	
TOTA	LS (23 gp/ 8 gs)	347	13-41	.317	8-31	.258	3-7	.429	2-25-27	1.2	35	1	37	21	2	6	37	1.6

						C	areer	Statis	tics•	All Gan	nes								
	GP-GS	Min	Avg	FG-A	Pct	3FG-A	Pct	FT-A	Pct	O-D-Tot	Avg	PF	FO	Α	TO	Blk	Stl	Pts	Avg
2014-15	3-0	5	1.7	1-1	1.000	1-1	1.000	0-0	.000	0-0-0	0.0	2	0	0	0	0	0	3	1.0
2015-16	-	-	-	-	-	-	-	-	-	-	-	-	-	-	-	-	-	-	-
2016-17	23-8	347	15.1	13-41	.317	8-31	.258	3-7	.429	2-25-27	1.2	35	1	37	21	2	6	37	1.6
TOTAL	26-8	352	13.5	14-42	.333	9-32	.281	3-7	.429	2-25-27	1.0	37	1	37	21	2	6	40	1.5

					Ca	reer S	tatist	ics • C	onfer	ence Ga	ames	Onl	у						
	GP-GS	Min	Avg	FG-A	Pct	3FG-A	Pct	FT-A	Pct	O-D-Tot	Avg	PF	FO	Α	TO	Blk	Stl	Pts	Avg
2014-15	1-0	0	0.0	0-0	.000	0-0	.000	0-0	.000	0-0-0	0.0	0	0	0	0	0	0	0	0.0
2015-16	-	-	-	-	-	-	-	-	-	-	-	-	-	-	-	-	-	-	-
2016-17	13-7	250	19.2	10-28	.357	7-21	.333	2-4	.500	1-18-19	1.5	26	1	28	11	1	4	29	2.2
TOTAL	14-7	250	17.9	10-28	.357	7-21	.333	2-4	.500	1-18-19	1.4	26	1	28	11	1	4	29	2.1

### **Season Notes**

Contributed three points, a pair of assists and a steal during exhibition vs. St. Edwards (11/4) ... played career-high 13 minutes in 17-point comeback win against Virginia Tech in Wooden Legacy second round game ... played double digits minutes for the third time this season against Denver (12/7), dished out a pair of assists to set career high ... made first career start at Kentucky (1/3), setting or mathing career-highs in rebounds (3), blocks (1), 3PM (1) and minutes played (22) ... set career highs in points (12), assists (8), rebounds (4) and 3-point field goals (2) against LSU (1/11), his eight assists were the second most by an Aggie this season, trailing only DJ Hogg's nine against A&M-Corpus Christi (12/5/16).

### **Personal**

Christopher Michael Collins is the son of Allison Cox and William Collins ... born June 20, 1996, in Friendswood, Texas ... has a sister, Nicole ... father played collegiately at Central Michigan ... majoring in industrial distribution.



### **KYLE NUGENT**



Position	Guarc
Height	6-4
Weight	180 lbs
	Freshman (HS
Hometown	College Station, Texas
High School	College Station HS
•	Industrial Distribution

		Season Highs			Career Highs (at A&M)
PTS	-	_	PTS	-	_
RBS	_	-	RBS	_	-
AST	-	-	AST	-	-
STL	-	-	STL	-	-
BLK	-	_	BLK	-	<del>-</del>
3РМ	-	_	3PM	-	-
MIN	1	vs CSUN (11/24/16) & Denver (12/7/16)	MIN	1	vs CSUN (11/24/16) & Denver (12/7/16)

### 2016-17 Game-by-Game Statistics

		Min	FG-A	Pct	3FG-A	Pct	FT-A	Pct	O-D-Tot	Avg	PF	FO	A	TO	Blk	Stl	Pts	Avg
N 11	NORTHWESTERN STATE						D	ID NOT PLA	AY									
N 14	AMERICAN						D	ID NOT PLA	AY									
N 18	SOUTHERN CAL						D	ID NOT PLA	AY									
N 24	vs CSUN	1	0-0	.000	0-0	.000	0-0	.000	0-0-0	0.0	0	0	0	0	0	0	0	0.0
N 25	vs Virginia Tech						D	ID NOT PLA	AY									
N 27	vs UCLA						D	ID NOT PLA	AY									
D 5	A&M-CORPUS CHRISTI						D	ID NOT PLA	AY									
D 7	DENVER	1	0-0	.000	0-0	.000	0-0	.000	0-0-0	0.0	0	0	0	0	0	0	0	0.0
D 10	SC STATE						D	ID NOT PLA	AY									
D 17	vs. Arizona						D	ID NOT PLA	AY									
D 21	ST. FRANCIS						D	ID NOT PLA	AY									
D 29	TENNESSEE						D	ID NOT PLA	AY									
J 3	at Kentucky	- DID NOT PLAY - - DID NOT PLAY -																
J7	at South Carolina	- DID NOT PLAY - - DID NOT PLAY -																
J 11	LSU	DID NOT PLAY																
J 14	at Mississippi State	- DID NOT PLAY - DID NOT PLAY																
J 17	ARKANSAS						D	ID NOT PLA	AY									
J 21	GEORGIA						D	ID NOT PLA	AY									
J 25	at Ole Miss						D	ID NOT PLA	AY									
J 28	at West Virginia						D	ID NOT PLA	AY									
J 31	VANDERBILT						D	ID NOT PLA	AY									
F 4	at LSU						D	ID NOT PLA	AY									
F8	MISSOURI						D	ID NOT PLA	4Y									
F 11	at Florida						D	ID NOT PLA	AY									
F 16	at Vanderbilt						D	ID NOT PLA	AY									
F 18	AUBURN						D	ID NOT PLA	4Y									
F 22	at Arkansas																	
F 25	ALABAMA																	
F 28	at Missouri																	
M 4	KENTUCKY																	
TOTA	LS (2 gp/ - gs)	2	0-0	.000	0-0	.000	0-0	.000	0-0-0	0.0	0	0	0	0	0	0	0	0.0

#### **Career Statistics • All Games** O-D-Tot GP-GS Min Avg 3FG-A 2016-17 2-0 1.0 0-0 .000 0-0 .000 0-0 .000 0-0-0 0.0 TOTAL 2 1.0 0-0-0 .000 0-0 .000


					Ca	reer S	tatist	ics • C	onfer	ence Ga	ames	Onl	y						
	GP-GS	Min	Avg	FG-A	Pct	3FG-A	Pct	FT-A	Pct	O-D-Tot	Avg	PF	FO	A	TO	Blk	Stl	Pts	Avg
2016-17	-	-	-	-	-	-	-	-	-	-	-	-	-	-	-	-	-	-	-
TOTAL						_		_		_									

### **Season Notes**

Made Texas A&M debut in Wooden Legacy opening round game against CSUN ... made second appearance of the season against Denver (12/7).

### **Personal**

Kyle Nugent was born May, 3, 1997, in Dallas, Texas, to parents Michael and Dara Nugent ... has two sisters, Hayley and Macy ... majoring industrial distribution ... enjoys camping and reading during his free time.



### **FRANK BYERS**



Position	Guard
Height	5-10
Weight	177 lbs.
Class (Exp)	
Hometown	Dallas, Texas
High School	South Oak Cliff HS
Major	Economics

		Season Highs			Career Highs
PTS	-	_	PTS	2	vs Baylor (12/19/15)
RBS	1	vs Denver (12/7/16)	RBS	1	vs Denver (12/7/16)
AST	-	-	AST	_	
STL	-	_	STL	1	vs SE Louisiana (11/16/15)
BLK	-	_	BLK	_	
3РМ	_	_	3PM	_	
MIN	1	vs CSUN (11/24/16) & Denver (12/7/16)	MIN	2	at Missouri (2/27/16)

### 2016-17 Game-by-Game Statistics

		Min	FG-A	Pct	3FG-A	Pct	FT-A	Pct	O-D-Tot	Avg	PF	FO	A	TO	Blk	Stl	Pts	Avg
N 11	NORTHWESTERN STATE						D	ID NOT PLA	NY									
N 14	AMERICAN						D	ID NOT PLA	NY									
N 18	SOUTHERN CAL						D	ID NOT PLA	¥Y									
N 24	vs CSUN	1	0-0	.000	0-0	.000	0-0	.000	0-0-0	0.0	0	0	0	0	0	0	0	0.0
N 25	vs Virginia Tech						D	ID NOT PLA	¥Y									
N 27	vs UCLA						D	ID NOT PLA	¥Y									
D 5	A&M-CORPUS CHRISTI						D	ID NOT PLA	NY									
D 7	DENVER	1	0-0	.000	0-0	.000	0-0	.000	0-1-1	0.5	0	0	0	0	0	0	0	0.0
D 10	SC STATE						D	ID NOT PLA	NY									
D 17	vs. Arizona						D	ID NOT PLA	NY									
D 21	ST. FRANCIS						D	ID NOT PLA	NY									
D 29	TENNESSEE						D	ID NOT PLA	NY									
<u>J</u> 3	at Kentucky						D	ID NOT PLA	NY									
<u>J</u> 7	at South Carolina	- DID NOT PLAY - - DID NOT PLAY -																
J 11	LSU	DID NOT PLAY																
<u>J</u> 14	at Mississippi State	- DID NOT PLAY - DID NOT PLAY																
J 17	ARKANSAS						D	ID NOT PLA	NY									
J 21	GEORGIA						D	ID NOT PLA	<b>1γ</b>									
J 25	at Ole Miss						D	ID NOT PLA	NY									
J 28	at West Virginia						D	ID NOT PLA	NY									
J 31	VANDERBILT						D	ID NOT PLA	NY									
F 4	at LSU						D	ID NOT PLA	NY									
F 8	MISSOURI						D	ID NOT PLA	NY									
F 11	at Florida						D	ID NOT PLA	NY									
F 16	at Vanderbilt						D	ID NOT PLA	NY									
F 18	AUBURN	1	0-0	.000	0-0	.000	0-0	.000	0-0-0	0.3	0	0	1	1	0	0	0	0.0
F 22	at Arkansas																	
F 25	ALABAMA																	
F 28	at Missouri																	
M 4	KENTUCKY																	
TOTA	LS (3 gp/ - gs)	3	0-0	.000	0-0	.000	0-0	.000	0-1-1	0.3	0	0	1	1	0	0	0	0.0

#### **Career Statistics • All Games** O-D-Tot GP-GS Min Avg FG-A 3FG-A FT-A Blk Pct Pct Pct FO TO Stl Pts 2015-16 8-0 0 1-3 .333 0-1 .000 0-1 .000 0-0-0 0.0 1.1 2016-17 3-0 3 1.0 0-0 nnn 0-0 nnn n-n nnn 0-1-1 0.3 TOTAL 11-0 12 1.1 1-3 .333 0-1 .000 0-1 0-1-1

					Ca	reer S	tatist	ics • C	onfer	ence Ga	ames	Onl	y						
	GP-GS	Min	Avg	FG-A	Pct	3FG-A	Pct	FT-A	Pct	O-D-Tot	Avg	PF	FO	A	TO	Blk	Stl	Pts	Avg
2015-16	4-0	5	1.3	0-1	.000	0-1	.000	0-0	.000	0-0-0	0.0	0	0	0	0	0	0	0	0.0
2016-17	1-0	1	1.0	0-0	.000	0-0	.000	0-0	.000	0-0-0	0.0	0	0	1	1	0	0	0	0.0
TOTAL	5-0	6	1.2	0-1	.000	0-1	.000	0-0	.000	0-0-0	0.0	0	0	1	1	0	0	0	0.0

### **Season Notes**

Made Texas A&M debut in Wooden Legacy opening round game against CSUN ... made second appearance of the season against Denver (12/7), grabbed first rebound of his career against the Pioneers.

### **Personal**

Frank Byers, Jr. is the son of Frank Byers, Sr. and Stephanie King ... born Oct. 19, 1996, in Dallas, Texas ... has two brothers, Wonya and Stephan, and two sisters, Desaree and Yasmine ... in his spare time, enjoys shooting and hanging out with friends ... majoring in economics.



# **CALEB SMITH**



Position	Guard
Height	6-0
Weight	178 lbs.
Class (Exp)	Freshman (HS)
Hometown	Wichita, Kansas
High School	Bridgeport HS [Bridgeport, TX]
Major	Kinesiology

		Season Highs			Career Highs
PTS	6	vs Northwestern State (11/11/16) & American (11/14/16)	PTS	6	vs Northwestern State (11/11/16) & American (11/14/16)
RBS	5	vs CSUN (11/24/16)	RBS	5	vs CSUN (11/24/16)
AST	2	vs CSUN (11/24/16) & LSU (1/11/17)	AST	2	vs CSUN (11/24/16) & LSU (1/11/17)
STL	1	three times, last vs Vanderbilt (1/31/17)	STL	1	three times, last vs Vanderbilt (1/31/17)
BLK	_	-	BLK	-	<del>-</del>
3РМ	1	vs Northwestern State (11/11/16) & Vanderbilt (1/31/17)	3РМ	1	vs Northwestern State (11/11/16) & Vanderbilt (1/31/17)
MIN	19	vs CSUN (11/24/16)	MIN	19	vs CSUN (11/24/16)

	2016-17 Game-by-Game Statistics																	
		Min	FG-A	Pct	3FG-A	Pct	FT-A	Pct	O-D-Tot	Avg	PF	FO	A	TO	Blk	Stl	Pts	Avg
N 11	NORTHWESTERN STATE	13	2-4	.500	1-2	.500	1-2	.500	0-1-1	1.0	2	0	0	0	0	1	6	6.0
N 14	AMERICAN	16	3-4	.750	0-0	.000	0-0	.000	0-1-1	1.0	1	0	1	0	0	1	6	6.0
N 18	SOUTHERN CAL	7	0-1	.000	0-0	.000	0-0	.000	0-1-1	1.0	0	0	0	0	0	0	0	4.0
N 24	vs CSUN	19	0-2	.000	0-1	.000	0-1	.000	0-5-5	2.0	1	0	2	1	0	0	0	3.0
N 25	vs Virginia Tech	6	0-0	.000	0-0	.000	0-0	.000	0-1-1	1.8	1	0	0	1	0	0	0	2.4
N 27	vs UCLA						D	OID NOT PLA	IY									
D 5	A&M-CORPUS CHRISTI						D	ID NOT PLA	IY									
D 7	DENVER	3	0-1	.000	0-0	.000	2-2	1.000	1-0-1	1.7	1	0	0	0	0	0	2	2.3
D 10	SC STATE						D	OID NOT PLA	IY									
D 17	vs. Arizona	5	1-2	.500	0-1	.000	0-0	.000	0-0-0	1.4	0	0	1	0	0	0	2	2.3
D 21	ST. FRANCIS	6	0-0	.000	0-0	.000	0-0	.000	0-0-0	1.3	0	0	0	0	0	0	0	2.0
D 29	TENNESSEE	7	1-2	.500	0-1	.000	0-0	.000	0-0-0	1.1	0	0	0	0	0	0	2	2.0
J 3	at Kentucky	7	1-2	.500	0-1	.000	0-0	.000	0-0-0	1.1	0	0	0	0	0	0	2	2.0
<u>J</u> 7	at South Carolina						D	OID NOT PLA	IY									
J 11	LSU	4	0-1	.000	0-0	.000	0-0	.000	0-1-1	1.1	0	0	2	1	0	0	0	1.8
<u>J</u> 14	at Mississippi State						D	OID NOT PLA	IY									
J 17	ARKANSAS	3	0-1	.000	0-0	.000	0-0	.000	0-0-0	1.0	0	0	0	0	0	0	0	1.6
J 21	GEORGIA						D	OID NOT PLA	IY									
<u>J</u> 25	at Ole Miss						D	OID NOT PLA	IY									
J 28	at West Virginia						D	OID NOT PLA	IY									
J 31	VANDERBILT	9	2-3	.667	1-2	.500	0-0	.000	0-1-1	1.0	1	0	1	0	0	1	5	1.9
F 4	at LSU						D	OID NOT PLA	IY									
F 8	MISSOURI						D	OID NOT PLA	IY									
F 11	at Florida						D	OID NOT PLA	IY									
F 16	at Vanderbilt						D	OID NOT PLA	IY									
F 18	AUBURN	1	0-0	.000	0-0	.000	0-0	.000	0-0-0	0.9	0	0	0	0	0	0	0	1.8
F 22	at Arkansas																	
F 25	ALABAMA																	
F 28	at Missouri																	
M 4	KENTUCKY																	
TOTA	OTALS (13 gp/-gs) 99 9-21 .429 2-7 .286 3-5 .600 1-11-12 0.9 7 0 7 3 0 3 23 1.8																	

	Career Statistics • All Games																		
	GP-GS	Min	Avg	FG-A	Pct	3FG-A	Pct	FT-A	Pct	O-D-Tot	Avg	PF	FO	A	TO	Blk	Stl	Pts	Avg
2016-17	13-0	99	7.6	9-21	.429	2-7	.286	3-5	.600	1-11-12	0.9	7	0	7	3	0	3	23	1.8
TOTAL	13-0	99	7.6	9-21	.429	2-7	.286	3-5	.600	1-11-12	0.9	7	0	7	3	0	3	23	1.8

	Career Statistics • Conference Games Only																		
	GP-GS	Min	Avg	FG-A	Pct	3FG-A	Pct	FT-A	Pct	O-D-Tot	Avg	PF	FO	A	TO	Blk	Stl	Pts	Avg
2016-17	6-0	30	5.0	3-7	.429	1-3	.333	0-0	.000	0-2-2	0.3	1	0	3	1	0	1	7	1.2
TOTAL	6-0	30	5.0	3-7	.429	1-3	.333	0-0	.000	0-2-2	0.3	1	0	3	1	0	1	7	1.2

### **Season Notes**

Made collegiate debut in season-opener against Northwestern State (11/14), finishing with six points, one rebound and one steal in 13 minutes of action.

### **Personal**

Caleb Albert Smith was born April 10, 1997, in Wichita, Kan., to parents Curtis and Margret Smith ... has two brothers, Curtis Jr., and Isaiah, as well as a sister, Ciara ... majoring in kinesiology ... has two cousins, Bryce Brown and Arthur Brown Jr., who have played in the NFL ... enjoys hunting, fishing and playing Xbox in his spare time.



# **CHASE CARLTON**

33

Position	Guard
Height	6-1
Weight	186 lbs.
Class (Exp)	Sophomore (TR)
Hometown	Austin, Texas
High School	Westlake HS
Previous School	Ranger College
Major	Construction Science

		Season Highs			Career Highs
PTS	2	vs LSU (1/11/17)	PTS	2	vs LSU (1/11/17)
RBS	1	four times, last at West Virginia (1/28/17)	RBS	1	four times, last at West Virginia (1/28/17)
AST	3	vs CSUN (11/24/16)	AST	3	vs CSUN (11/24/16)
STL	1	vs Northwestern State (11/11/16)	STL	1	vs Northwestern State (11/11/16)
BLK	-	_	BLK	_	-
3РМ	-	_	3PM		_
MIN	12	vs CSUN (11/24/16) & at West Virginia (1/28/17)	MIN	12	vs CSUN (11/24/16) & at West Virginia (1/28/17)

					2016	-17 (	iame-	by-Ga	ame Sta	tisti	cs							
		Min	FG-A	Pct	3FG-A	Pct	FT-A	Pct	O-D-Tot	Avg	PF	FO	A	TO	Blk	Stl	Pts	Avg
N 11	NORTHWESTERN STATE	10	0-0	.000	0-0	.000	0-1	.000	0-0-0	0.0	1	0	2	0	0	1	0	0.0
N 14	AMERICAN	7	0-1	.000	0-0	.000	0-0	.000	0-1-1	0.5	1	0	0	1	0	0	0	0.0
N 18	SOUTHERN CAL						D	ID NOT PL	AY									
N 24	vs CSUN	12	0-1	.000	0-1	.000	0-0	.000	0-1-1	0.7	4	0	3	0	0	0	0	0.0
N 25	vs Virginia Tech						D	ID NOT PL	AY									
N 27	vs UCLA						D	ID NOT PL	AY									
D 5	A&M-CORPUS CHRISTI						D	ID NOT PL	AY									
D 7	DENVER						D	ID NOT PL	AY									
D 10	SC STATE						D	ID NOT PL	AY									
D 17	vs. Arizona						D	ID NOT PL	AY									
D 21	ST. FRANCIS	4	0-0	.000	0-0	.000	0-0	.000	0-0-0	0.5	1	0	0	0	0	0	0	0.0
D 29	TENNESSEE						D	ID NOT PL	AY									
<u>J</u> 3	at Kentucky	4	0-0	.000	0-0	.000	0-0	.000	0-1-1	0.6	1	0	1	0	0	0	0	0.0
<u>J</u> 7	at South Carolina						D	ID NOT PL	AY									
J 11	LSU	4	1-1	1.000	0-0	.000	0-0	.000	0-0-0	0.5	0	0	0	0	0	0	2	0.3
J 14	at Mississippi State						D	ID NOT PL	AY									
J 17	ARKANSAS						D	ID NOT PL	AY									
J 21	GEORGIA						D	ID NOT PL	AY									
J 25	at Ole Miss						D	ID NOT PL	AY									
J 28	at West Virginia	12	0-0	.000	0-0	.000	0-0	.000	0-1-1	0.6	3	0	0	2	0	0	0	0.3
J 31	VANDERBILT						D	ID NOT PL	AY									
F 4	at LSU						D	ID NOT PL	AY									
F 8	MISSOURI						D	ID NOT PL	AY									
F 11	at Florida						D	ID NOT PL	AY									
F 16	at Vanderbilt	3	0-1	.000	0-1	.000	0-0	.000	0-0-0	0.5	1	0	0	0	0	0	0	0.3
F 18	AUBURN						D	ID NOT PL	AY									
F 22	at Arkansas																	
F 25	ALABAMA																	
F 28	at Missouri																	
M 4	KENTUCKY																	
TOTA	LS (8 gp/ - gs)	56	1-4	.250	0-2	.000	0-1	.000	0-4-4	0.5	12	0	6	3	0	1	2	0.3

	A&M Career Statistics • All Games (A&M Career Only)																		
	GP-GS	Min	Avg	FG-A	Pct	3FG-A	Pct	FT-A	Pct	O-D-Tot	Avg	PF	FO	Α	TO	Blk	Stl	Pts	Avg
2016-17	7-0	53	7.6	1-3	.333	0-1	.000	0-1	.000	0-4-4	0.6	11	0	6	3	0	1	2	0.3
TOTAL	7-0	53	76	1.3	333	0.1	nnn	0.1	nnn	0-4-4	0.6	11	0	6	3	0	1	2	0.3


	A&M Career Statistics • Conference Games Only																		
	GP-GS	Min	Avg	FG-A	Pct	3FG-A	Pct	FT-A	Pct	O-D-Tot	Avg	PF	FO	Α	TO	Blk	Stl	Pts	Avg
2016-17	2-0	8	4.0	1-1	1.000	0-0	.000	0-0	.000	0-1-1	0.5	1	0	1	0	0	0	2	1.0
TOTAL	2-0	8	4.0	1-1	1.000	0-0	.000	0-0	.000	0-1-1	0.5	1	0	1	0	0	0	2	1.0

### **Season Notes**

Made his Texas A&M debut by playing 10 minutes during the season-opening win over Northwestern State (11/11).

### **Personal**

Christopher Chase Carlton was born July 7, 1995, in Houston, Texas, to parents Craig and Jami Carlton ... has three brothers, Clay, Chandler and Colton ... father played basketball at the University of Texas and his grandfather, Rex Ray, played collegiately at Stephen F. Austin ... enjoys playing tennis and listening to music during his spare time ... majoring in construction science.



### TYLER DAVIS

34

Position	Center
Height	6-10
Weight	270 lbs.
Class (Exp)	Sophomore (1L)
Hometown	Plano, Texas
High School	Plano West HS
Mainr	Communication

		Season Highs			Career Highs
PTS	25	vs A&M Corpus Christi (12/5/16) & Vanderbilt (2/16/17)	PTS	25	vs A&M Corpus Christi (12/5/16) & Vanderbilt (2/16/17)
RBS	18	at West Virginia (1/28/17)	RBS	18	at West Virginia (1/28/17)
AST	3	seven times, last vs Auburn (2/18/17)	AST	3	nine times, last vs Auburn (2/18/17)
STL	3	vs UCLA (11/27/16)	STL	3	vs Florida (1/12/16) & UCLA (11/27/16)
BLK	4	at West Virginia (1/28/17)	BLK	4	at West Virginia (1/28/17)
3РМ	-	_	3РМ		_
MIN	36	at West Virginia (1/28/17)	MIN	36	at West Virginia (1/28/17)

						2016	57/	Game-	by-G	ame Stat	tistic	CS							
		ı	Min	FG-A	Pct	3FG-A	Pct	FT-A	Pct	O-D-Tot	Avg	PF	FO	A	TO	Blk	Stl	Pts	Avg
N 11	NORTHWESTERN STATE *	•	21	5-11	.455	0-1	.000	6-10	.600	7-3-10	10.0	1	0	2	1	1	0	16	16.0
N 14	AMERICAN '	٠	20	6-7	.857	0-0	.000	5-6	.833	2-2-4	7.0	2	0	1	2	0	1	17	16.5
N 18	SOUTHERN CAL '	*	24	3-5	.600	0-0	.000	2-3	.667	2-6-8	7.3	4	0	3	4	2	1	8	13.7
N 24	vs CSUN '	٠	19	2-3	.667	0-0	.000	4-6	.667	1-3-4	6.5	1	0	3	3	2	0	8	12.3
N 25	vs Virginia Tech		29	6-10	.600	0-0	.000	0-2	.000	3-7-10	7.2	2	0	3	1	3	0	12	12.2
N 27	vs UCLA '	*	27	7-13	.538	0-0	.000	2-5	.400	5-3-8	7.3	2	0	1	3	0	3	16	12.8
D 5	A&M-CORPUS CHRISTI *	٠	30	9-12	.750	0-0	.000	7-9	.778	3-5-8	7.4	2	0	0	1	2	0	25	14.6
D 7	DENVER '	٠	12	2-5	.400	0-0	.000	3-3	1.000	6-2-8	7.5	3	0	0	0	0	0	7	13.6
D 10	SC STATE		26	8-9	.889	0-0	.000	6-13	.462	6-2-8	7.6	4	0	2	1	1	0	22	14.6
D 17	vs. Arizona '	٠	33	8-14	.571	0-0	.000	5-10	.500	4-6-10	7.8	2	0	2	1	2	0	21	15.2
D 21	SI. FRANCIS		17	5-8	.625	0-0	.000	4-5	.800	4-2-6	7.6	3	0	0	4	1	0	14	15.1
D 29	TENNESSEE '	*	31	3-9	.333	0-0	.000	0-2	.000	4-5-9	7.8	3	0	1	4	0	1	6	14.3
J 3	at Kentucky '	٠	24	4-6	.667	0-0	.000	5-6	.833	1-1-2	7.3	3	0	2	7	1	0	13	14.2
<u>J</u> 7	at South Carolina '		23	4-8	.500	0-0	.000	2-2	1.000	1-4-5	7.1	3	0	1	3	1	0	10	13.9
J 11	LSU '	*	16	4-5	.800	0-0	.000	0-0	.000	1-4-5	7.0	3	0	1	0	0	0	8	13.5
J 14	at Mississippi State *		22	7-12	.583	0-0	.000	2-3	.667	2-3-5	6.9	4	0	0	5	0	0	16	13.7
J 17	ARKANSAS '	٠	28	4-5	.800	0-0	.000	6-6	1.000	1-6-7	6.9	3	0	3	2	0	0	14	13.7
J 21	GEURGIA		32	3-10	.300	0-0	.000	2-7	.286	3-5-8	6.9	2	0	3	3	1	0	8	13.4
J 25	at Ole Miss	٠	24	9-11	.818	0-0	.000	2-2	1.000	3-2-5	6.8	4	0	1	2	0	2	20	13.7
J 28	at West Virginia '	٠	36	7-10	.700	0-0	.000	5-6	.833	9-9-18	7.4	3	0	1	6	4	2	19	14.0
J 31	VANDERBILT '		30	8-9	.889	0-0	.000	2-2	1.000	2-4-6	7.3	0	0	0	2	1	0	18	14.2
F 4	at LSU '	•	25	3-7	.429	0-0	.000	4-4	1.000	2-5-7	7.3	2	0	2	4	0	1	10	14.0
F 8	MISSOOKI		25	3-4	.750	0-0	.000	4-4	1.000	1-3-4	7.2	3	0	3	3	0	0	10	13.8
F 11	at Florida '	*	31	5-10	.500	0-0	.000	2-3	.667	2-6-8	7.2	3	0	0	6	1	1	12	13.8
F 16	at Vanderbilt '	*	28	11-18	.611	0-0	.000	3-5	.600	4-2-6	7.2	4	0	1	2	0	0	25	14.2
F 18	AUBURN '	*	25	4-5	.800	0-0	.000	4-4	1.000	0-1-1	6.9	5	1	3	2	1	1	12	14.1
F 22	at Arkansas																		
F 25	ALABAMA																		
F 28	at Missouri																		
M 4	KENTUCKY																		
TOTA	LS (26 gp/ 26 gs)		658	140-226	.619	0-1	.000	87-128	.680	79-101-180	6.9	71	1	39	72	24	13	367	14.1

						Cá	areer	Statis	tics	• All Gam	ies								
	GP-GS	Min	Avg	FG-A	Pct	3FG-A	Pct	FT-A	Pct	O-D-Tot	Avg	PF	FO	A	TO	Blk	Stl	Pts	Avg
2015-16	36-34	820	22.8	150-229	.655	0-0	.000	105-168	.625	106-118-224	4 6.2	95	0	26	58	41	20	405	11.3
2016-17	26-26	658	25.3	140-226	.619	0-1	.000	87-128	.680	79-101-180	6.9	71	1	39	72	24	13	367	14.1
TOTAL	62.60	1470	22.0	200 AEE	627	0.1	000	102 206	640	10E 210 40/	1 C E	100	-	ee.	120	CE	22	772	12 E

					Ca	reer S	tatis	tics • C	onfe	rence Ga	mes	Onl	y						
	GP-GS	Min	Avg	FG-A	Pct	3FG-A	Pct	FT-A	Pct	O-D-Tot	Avg	PF	FO	Α	TO	Blk	Stl	Pts	Avg
2015-16	17-17	400	23.5	63-112	.563	0-0	.000	49-75	.653	55-46-101	5.9	43	0	9	31	15	9	175	10.3
2016-17	14-14	364	26.0	72-119	.605	0-0	.000	38-50	.760	27-51-78	5.6	42	1	21	45	6	6	182	13.0
TOTAL	31-31	764	24.6	135-231	.584	0-0	.000	87-125	.696	82-97-179	5.8	85	1	30	76	21	15	357	11.5


### **Season Notes**

# Preseason All-SEC First Team (Coaches & Media) SEC Player of the Week (Dec. 12)

Tallied third career double-double in season-opener against Northwestern State (11/11), finished with 16 points and 10 rebounds in 21 minutes on the floor against the Demons ... flirted with career-high in points for second straight game, finishing with 17 points in just 20 minutes of action against American (11/14) ... finished with eight points, eight rebounds, three assists and two blocks in 24 minutes against USC (11/18) ... averaged 12 points per game to earn All-Tournament Team honors at Wooden Legacy Classic. Registered double-double against Virginia Tech with 12 points and 10 rebounds, followed that up with a 16 point, eight rebound performance in championship game against UCLA ... scored careerhigh 25 points against A&M Corpus Christi (12/5), shooting 9-for-12 from the floor and 7-for-9 from the free-throw line. Added eight rebounds and pair of blocks in 30 minutes against Islanders ... pulled down eight rebounds against Denver (12/7), marking the sixth time this season with at least eight rebounds in a game this season ... scored 20-plus point for second time in career against SC State (12/10), finished with 22 points and eight rebounds against Bulldogs ... named SEC Player of the week after averaging 18 points and eight rebounds per game in games against A&MCC, Denver & SC State ... eclipsed 20 point mark for third time in last four games against Arizona (12/17), was 8-for-14 from the floor to go along with 10 rebounds, two assists and two blocks against Wildcats ... contributed 14 points on 5-of-8 shooting vs. Saint Francis (12/21) ... scored 16 points and collected five rebounds at Miss. St (1/14), scored 12 of his 16 points in the second half despite dealing with foul trouble for much of the game ... finished with 20 points on 9-of-11 shooting to reach the 20-point plateau for the fourth time in his career at Ole Miss (1/25) ... carded his sixth career double-double (fourth this season) by finishing with 19 points and a career-high 18 rebounds at West Virginia (1/28), Davis' 18 rebounds marked the most by an Aggie since David Harris grabbed 19 vs. Houston on Feb. 24, 1990. Additionally, the 18-rebound performance was the most by any player in the history of WVU Coliseum, which opened in 1970 ... scored a gamehigh 18 points on 8-of-9 shooting against Vanderbilt (1/31), averaging 19.0 points per game in last three games ... tied his career-high with 25 points, converting 11-of-18 shot attempts, at Vanderbilt (2/16).

### Personal

Tyler Davis is the son of Deon Davis and Yvette Rubio and was born on May 22, 1997, in San Jose, Calif. ... has a brother, Logan, and two sisters, Mariah and Bria ... majoring in communications.



### **TAVARIO MILLER**

42

Position	Forward
Height	6-8
Weight	227 lbs.
Class (Exp)	Senior (3L)
Hometown	Long Island, Bahamas
High School	Wheatley HS [Houston, Texas]
Major	University Studies Leadership

		Season Highs			Career Highs
PTS	9	three times, last vs LSU (1/11/17)	PTS	15	vs Northwestern State (11/14/14)
RBS	7	three times, last vs LSU (1/11/17)	RBS	10	vs Missouri (1/23/16)
AST	2	vs SC State (12/10/16)	AST	3	vs USC Upstate (11/13/15)
STL	1	four times, last vs Auburn (2/18/17)	STL	3	vs Prairie View A&M (11/19/13)
BLK	1	three times, last at Ole Miss (1/25/17)	BLK	3	vs Mississippi State (1/13/15)
3PM	_	_	3РМ	_	<del>-</del>
MIN	21	vs St. Francis (12/21/16)	MIN	22	vs Kentucky (1/10/15)

					2016	517(	Game-	by-Ga	ame Sta	tisti	CS							
		Min	FG-A	Pct	3FG-A	Pct	FT-A	Pct	O-D-Tot	Avg	PF	FO	A	TO	Blk	Stl	Pts	Avg
N 11	NORTHWESTERN STATE	13	2-4	.500	0-0	.000	1-3	.333	3-4-7	7.0	3	0	0	0	1	1	5	5.0
N 14	AMERICAN	14	3-5	.600	0-0	.000	1-1	1.000	1-2-3	5.0	2	0	1	1	0	0	7	6.0
N 18	SOUTHERN CAL	10	1-1	1.000	0-0	.000	0-0	.000	0-0-0	3.3	1	0	0	0	0	0	2	4.7
N 24	vs CSUN	16	3-9	.333	0-0	.000	2-6	.333	5-2-7	4.3	3	0	0	3	0	0	8	5.5
N 25	vs Virginia Tech	10	1-1	1.000	0-0	.000	0-0	.000	0-3-3	4.0	0	0	0	0	0	0	2	4.8
N 27	vs UCLA	4	0-0	.000	0-0	.000	0-0	.000	0-0-0	3.3	0	0	0	0	0	0	0	4.0
D 5	A&M-CORPUS CHRISTI	12	1-2	.500	0-0	.000	2-2	1.000	1-3-4	3.4	2	0	1	0	0	0	4	4.0
D 7	DENVER	20	4-5	.800	0-0	.000	1-4	.250	1-2-3	3.4	0	0	0	0	0	0	9	4.6
D 10	SC STATE	12	0-2	.000	0-0	.000	3-4	.750	1-0-1	3.1	1	0	2	0	0	0	3	4.4
D 17	vs. Arizona	4	0-2	.000	0-0	.000	0-0	.000	1-1-2	3.0	1	0	0	0	0	0	0	4.0
D 21	ST. FRANCIS	21	4-8	.500	0-0	.000	1-3	.333	2-3-5	3.2	3	0	0	1	0	1	9	4.5
D 29	TENNESSEE	14	1-3	.333	0-0	.000	0-0	.000	1-2-3	3.2	1	0	0	0	0	0	2	4.3
J 3	at Kentucky '	15	1-2	.500	0-0	.000	1-2	.500	1-2-3	3.2	3	0	1	2	0	0	3	4.2
<u>J</u> 7	at South Carolina	8	0-0	.000	0-0	.000	1-2	.500	0-2-2	3.1	0	0	0	0	0	0	1	3.9
J 11	LSU	19	4-5	.800	0-0	.000	1-2	.500	2-5-7	3.3	4	0	1	2	1	1	9	4.3
J 14	at Mississippi State	9	1-2	.500	0-0	.000	1-2	.500	1-2-3	3.3	2	0	0	1	0	0	3	4.2
J 17	ARKANSAS	3	0-0	.000	0-0	.000	0-0	.000	0-0-0	3.1	1	0	0	0	0	0	0	3.9
J 21	GEORGIA	8	0-1	.000	0-0	.000	0-0	.000	3-0-3	3.1	1	0	0	0	0	0	0	3.7
J 25	at Ole Miss	18	2-5	.400	0-0	.000	1-2	.500	1-2-3	3.1	2	0	0	0	1	0	5	3.8
J 28	at West Virginia	11	1-1	1.000	0-0	.000	0-0	.000	1-1-2	3.1	0	0	0	2	0	0	2	3.7
J 31	VANDERBILT	8	0-1	.000	0-0	.000	0-0	.000	1-1-2	3.0	1	0	0	1	0	0	0	3.5
F 4	at LSU	5	1-2	.500	0-0	.000	3-4	.750	1-0-1	2.9	2	0	0	0	0	0	5	3.6
F 8	MISSOURI	8	0-1	.000	0-0	.000	0-0	.000	0-2-2	2.9	0	0	0	0	0	0	0	3.4
F 11	at Florida	3	0-2	.000	0-1	.000	0-0	.000	1-0-1	2.8	0	0	0	0	0	0	0	3.3
F 16	at Vanderbilt	6	1-2	.500	0-0	.000	0-0	.000	1-3-4	2.8	2	0	0	2	0	0	2	3.2
F 18	AUBURN	4	1-1	1.000	0-0	.000	0-0	.000	0-2-2	2.8	3	0	0	0	0	1	2	3.2
F 22	at Arkansas																	
F 25	ALABAMA																	
F 28	at Missouri																	
M 4	KENTUCKY																	
TOTA	LS (26 gp/ 1 gs)	275	32-67	.478	0-1	.000	19-37	.514	29-44-73	2.8	38	0	6	15	3	4	83	3.2

	Career Statistics • All Games																		
	GP-GS	Min	Avg	FG-A	Pct	3FG-A	Pct	FT-A	Pct	O-D-Tot	Avg	PF	FO	Α	TO	Blk	Stl	Pts	Avg
2013-14	31-0	304	9.8	20-48	.417	0-0	.000	16-34	.471	24-50-74	2.4	55	0	6	14	9	7	56	1.8
2014-15																2.7			
2015-16	36-1	387	10.8	24-54	.444	0-0	.000	26-48	.542	43-89-132	3.7	62	2	12	30	12	10	74	2.1
2016-17	26-1	275	10.6	32-67	.478	0-1	.000	19-37	.514	29-44-73	2.8	38	0	6	15	3	4	83	3.2
TOTAL	118-2	1249	10.6	104-213	.488	0-2	.000	72-146	.493	130-225-355	3.0 ز	217	3	29	77	33	22	280	2.4
					Ca	reer S	tatist	ics • C	onfe	rence Ga	mes	Onl	y						

					Ld	reer 3	tatist	.IC5 • C	UIIIG	rence ua	ÆJIII	UIII	y						
	GP-GS	Min	Avg	FG-A	Pct	3FG-A	Pct	FT-A	Pct	O-D-Tot	Avg	PF	FO	Α	TO	Blk	Stl	Pts	Avg
2013-14	15-0	157	10.5	11-23	.478	0-0	.000	11-20	.550	13-29-42	2.8	27	0	4	3	2	3	33	2.2
2014-15	18-0	208	11.6	17-31	.548	0-1	.000	6-18	.333	28-34-62	3.4	48	1	5	17	7	1	40	2.2
2015-16	18-1	201	11.2	11-29	.379	0-0	.000	11-22	.500	23-51-74	4.1	37	2	6	18	7	6	33	1.8
2016-17	14-1	128	9.1	12-27	.444	0-1	.000	8-14	.571	13-23-36	2.6	22	0	2	8	2	2	32	2.3
TOTAL	65-2	694	10.7	51-110	.464	0-2	.000	36-74	.486	77-137-214	3.3	134	3	17	46	18	12	138	2.1

### **Season Notes**

Scored five points and reeled in seven rebounds against Northwestern State (11/11) in first game of the season ... contributed seven points on 3-of-5 shooting vs. American (11/14) ... threatened double digit scoring against Denver (12/7), finishing with nine points to go along with three rebounds ... tied season-best with nine points on 4-of-8 shooting with five boards against Saint Francis (12/21) ... made second career start and first of the season at Kentucky (1/3) ... set season-highs in points (9) and rebounds (7) against LSU (1/11), finishing with a team high four dunks.

### **Personal**

Tavario Miller was born Feb. 26, 1994, in Freeport, The Bahamas, to parents Gregory Miller and Pathrica Bain ... has two brothers, Dalano and Greg, and a sister, Tanishia ... majoring in university studies leadership.



### ROBERT WILLIAMS

44

Position	Forward
Height	6-9
Weight	237 lbs.
Class (Exp)	Freshman (HS)
Hometown	Oil City, Louisiana
High School	North Caddo HS
Major	Sport Management

		Season Highs			Career Highs
PTS	18	three times, last vs Missouri (2/7/17)	PTS	18	three times, last vs Missouri (2/7/17)
RBS	16	vs Missouri (2/7/17)	RBS	16	vs Missouri (2/7/17)
AST	4	vs UCLA (11/27/16)	AST	4	vs UCLA (11/27/16)
STL	3	at Florida (2/11/17)	STL	3	at Florida (2/11/17)
BLK	6	vs Auburn (2/18/17)	BLK	6	vs Auburn (2/18/17)
3РМ	_	_	3РМ	_	-
MIN	35	at Vanderbilt (2/16/17)	MIN	35	at Vanderbilt (2/16/17)

					2016	-17(	Game-	by-G	ame Stat	tisti	CS							
		Mi	n FG-A	Pct	3FG-A	Pct	FT-A	Pct	O-D-Tot	Avg	PF	FO	A	TO	Blk	Stl	Pts	Avg
N 11	NORTHWESTERN STATE	20	3-5	.600	0-0	.000	0-0	.000	1-6-7	7.0	1	0	1	1	5	0	6	6.0
N 14	AMERICAN	20	4-7	.571	0-0	.000	2-2	1.000	0-2-2	4.5	0	0	2	1	2	0	10	8.0
N 18	SOUTHERN CAL	17	5-9	.556	0-2	.000	1-1	1.000	2-5-7	5.3	4	0	0	2	1	0	11	9.0
N 24	vs CSUN	15	4-6	.667	0-0	.000	3-3	1.000	2-5-7	5.8	1	0	0	1	4	2	11	9.5
N 25	vs Virginia Tech	21	6-11	.545	0-1	.000	1-1	1.000	5-5-10	6.6	0	0	1	0	1	2	13	10.2
N 27	vs UCLA	23	4-8	.500	0-0	.000	4-5	.800	2-1-3	6.0	2	0	4	1	3	0	12	10.5
D 5	A&M-CORPUS CHRISTI	17	4-4	1.000	0-0	.000	0-0	.000	1-4-5	5.9	1	0	2	0	1	1	8	10.1
D 7	DENVER	26	2-2	1.000	0-0	.000	3-4	.750	2-3-5	5.8	2	0	2	1	4	1	7	9.8
D 10	SC STATE	21	5-5	1.000	0-0	.000	5-7	.714	2-0-2	5.3	0	0	1	4	2	0	15	10.3
D 17	vs. Arizona	23	8-11	.727	0-0	.000	1-2	.500	1-2-3	5.1	4	0	0	2	1	0	17	11.0
D 21	ST. FRANCIS	25	5-9	.556	0-0	.000	0-0	.000	5-5-10	5.5	0	0	3	1	4	1	10	10.9
D 29	TENNESSEE	14	2-6	.333	0-0	.000	2-2	1.000	1-2-3	5.3	3	0	0	2	1	0	6	10.5
J 3	at Kentucky	17	4-6	.667	0-0	.000	0-2	.000	0-2-2	5.1	1	0	0	0	4	0	8	10.3
<u>J</u> 7	at South Carolina	* 31	6-11	.545	0-0	.000	0-1	.000	8-6-14	5.7	3	0	1	6	2	0	12	10.4
J 11	LSU	* 22	2 5-6	.833	0-1	.000	2-6	.333	2-4-6	5.7	1	0	1	2	4	0	12	10.5
J 14	at Mississippi State	* 27	6-11	.545	0-1	.000	0-3	.000	2-4-6	5.8	5	1	0	3	2	1	12	10.6
J 17	ARKANSAS	* 28	4-9	.444	0-1	.000	1-2	.500	3-7-10	6.0	3	0	1	3	2	1	9	10.5
J 21	GEORGIA	* 27	6-12	.500	0-0	.000	6-8	.750	6-6-12	6.3	3	0	1	1	1	2	18	10.9
J 25	at Ole Miss	* 31	6-8	.750	0-0	.000	3-8	.375	4-10-14	6.7	4	0	2	3	2	0	15	11.2
J 28	at West Virginia	* 32	3-12	.250	0-1	.000	2-3	.667	4-6-10	6.9	2	0	2	0	2	0	8	11.0
J 31	VANDERBILT	* 22	2-6	.333	0-1	.000	0-0	.000	1-5-6	6.9	2	0	3	2	2	0	4	10.7
F 4	at LSU	* 32	8-14	.571	0-1	.000	2-4	.500	3-3-6	6.8	1	0	0	0	4	0	18	11.0
F 8	MISSOURI	* 31	8-13	.615	0-0	.000	2-4	.500	6-10-16	7.2	0	0	3	2	3	1	18	11.3
F 11	at Florida	* 33	7-15	.467	0-4	.000	4-4	1.000	5-7-12	7.4	2	0	1	5	4	3	18	11.6
F 16	at Vanderbilt	* 35	5-14	.357	0-0	.000	3-5	.600	7-6-13	7.6	3	0	3	1	2	0	13	11.6
F 18	AUBURN	* 29	6-8	.750	0-0	.000	1-1	1.000	2-7-9	7.7	0	0	2	2	6	2	13	11.7
F 22	at Arkansas																	
F 25	ALABAMA																	
F 28	at Missouri								-									
M 4	KENTUCKY																	
TOTA	LS (26 gp/ 13 gs)	63	9 128-228	.561	0-13	.000	48-78	.615	77-123-200	7.7	48	1	36	46	69	17	304	11.7

						Ca	areer	<b>Statis</b>	tics	· All Gam	es								
	GP-GS	Min	Avg	FG-A	Pct	3FG-A	Pct	FT-A	Pct	O-D-Tot	Avg	PF	FO	A	TO	Blk	Stl	Pts	Avg
2016-17	26-13	639	24.6	128-228	.561	0-13	.000	48-78	.615	77-123-200	7.7	48	1	36	46	69	17	304	11.7
TOTAL	26-13	639	24.6	128-228	.561	0-13	.000	48-78	.615	77-123-200	7.7	48	1	36	46	69	17	304	11.7

Career Statistics • Conference Games Only																			
	GP-GS	Min	Avg	FG-A	Pct	3FG-A	Pct	FT-A	Pct	O-D-Tot	Avg	PF	FO	A	TO	Blk	Stl	Pts	Avg
2016-17	14-12	379	27.1	75-139	.540	0-9	.000	26-50	.520	50-79-129	9.2	31	1	18	32	39	10	176	12.6
TOTAL	14-12	379	27.1	75-139	.540	0-9	.000	26-50	.520	50-79-129	9.2	31	1	18	32	39	10	176	12.6

### **Season Notes**

#### • SEC Freshman of the Week (Nov. 28, Feb. 13, Feb. 20)

Made Texas A&M debut against Northwestern State (11/11), finished with seven rebounds, six points and five blocks in 20 minutes of action, became first Texas A&M player to register five blocks in a game since Keith Davis (12/7/11 vs Sam Houston State) ... scored in double figures for fifth straight game, averaged 12 points per game at Wooden Legacy Classic. Registered double-double against Virginia Tech with 13 points and 10 rebounds, followed that up with a 12 point, four assist, three block and three rebound performance in championship game against UCLA ... picked up block in eighth consecutive game against Denver (12/7), the longest streak by an Aggie since Bryan Davis in (2009-10) ... poured in career-high 15 points against SC State (12/10), was a perfect 5-for-5 from the floor ... scored career-high 17 points at Lone Star Shootout against No. 20 Arizona (12/17), was 8-for-11 from the floor ... notched his second double-double of the season against Saint Francis (12/21) with 10 points and 10 boards ... posted third career double-double at South Carolina (1/7) in first career start, finished with 12 points and career-high 14 rebounds in 31 minutes of action against the Gamecocks ... scored in double figures for thurd straight game, scoring 12 points and collecting six rebounds against Miss. St. (1/14) ... fell one point shy of fourth career double-double, scoring nine points to go along with 10 points against Arkansas (1/17) ... notched his fourth career double-double against Georgia (1/21), finished with 18 points and 12 rebounds ... carded his fifth career double-double at Ole Miss (1/25), producing 15 points on 6-of-8 shooting to go along with a career-high tying 14 rebounds ... matched career-high 18 points in win at LSU (2/4), also chipped in 6 rebounds and four blocks ... set career-high in points (18) and rebounds (16) in 31 minutes of action against Missouri (2/7) ... collected his team-leading seventh double-double of the season at Florida (2/11), finishing with a game-high 18 points on 7-of-14 shooting to go along with 12 rebounds, blocked four Gator shot attempts, giving him 61 swats on the season becoming just seventh player in Texas A&M history with 60 or more blocks in a season ... posted his third consecutive and team-leading eighth double-double of the season at Vanderbilt (2/16), finishing with 13 points on 5-of-14 shooting to go along with 13 rebounds ... tallied 14 points on 6-of-8 shooting to go along with nine rebounds and a career-high six blocks against Auburn (2/18).

### Personal

Robert Lee Williams was born Oct. 17, 1997, in Shreveport, La., to parents Robert and Tundra Williams ... has a sister, Brittanni ... majoring in sports management.

### 2016-17 TEXAS A&M ROSTER

### **Alphabetical Roster**

	NAME	POS.	HT.	WT.	CL-EXP	HOMETOWN (HIGH SCHOOL / COLLEGE)
22	Frank Byers	G	5-10	177	So-1L	Dallas, Texas (South Oak Cliff HS)
4	J.J. Caldwell*	G	6-1	184	Fr-HS	Houston, Texas (SATCH Homeschool)
33	Chase Carlton	G	6-1	186	So-TR	Austin, Texas (Westlake High School / Ranger College)
12	Chris Collins	G	6-3	183	So-1L	Friendswood, Texas (Friendswood HS)
34	Tyler Davis	С	6-10	270	So-1L	Plano, Texas (Plano West HS)
0	Kobie Eubanks	G	6-5	206	So-1L	Fort Lauderdale, Fla. / Our Savior New American School [NY]
11	Mark French	G	5-8	156	Fr-HS	Plano, Texas (Prestonwood Christian High School)
3	Admon Gilder	G	6-4	198	So-1L	Dallas, Texas (Madison HS)
5	J.C. Hampton	G	6-1	192	Sr (Grad)-TR	Gainesville, Ga. (East Hall HS / Lipscomb)
1	D.J. Hogg	F	6-9	220	So-1L	Plano, Texas (Plano West HS)
42	Tavario Miller	F	6-8	227	Sr-3L	Long Island, Bahamas (Wheatley HS {Houston})
20	Kyle Nugent	G	6-4	180	So-HS	College Station, Texas (College Station High School)
23	Caleb Smith	G	6-0	178	Fr-HS	Wichita, Kan. (Bridgeport HS {Bridgeport, Texas})
10	Tonny Trocha-Morelos	C	6-10	224	Jr-2L	Cartagena, Colombia (Mayor Jose Celestino Mutis)
2	Eric Vila	F	6-11	206	Fr-HS	Girona, Spain
44	Robert Williams	F	6-9	237	Fr-HS	Vivian, La. (North Caddo High School)

### **Numerical Roster**

	NAME	POS.	HT.	WT.	CL-EXP	HOMETOWN (HIGH SCHOOL / COLLEGE)
0	Kobie Eubanks	G	6-5	206	So-1L	Fort Lauderdale, Fla. / Our Savior New American School [NY]
1	D.J. Hogg	F	6-9	220	So-1L	Plano, Texas (Plano West HS)
2	Eric Vila	F	6-11	206	Fr-HS	Girona, Spain
3	Admon Gilder	G	6-4	198	So-1L	Dallas, Texas (Madison HS)
4	J.J. Caldwell*	G	6-1	184	Fr-HS	Houston, Texas (SATCH Homeschool)
5	J.C. Hampton	G	6-1	192	Sr (Grad)-TR	Gainesville, Ga. (East Hall HS / Lipscomb)
10	Tonny Trocha-Morelos	С	6-10	224	Jr-2L	Cartagena, Colombia (Mayor Jose Celestino Mutis)
11	Mark French	G	5-8	156	Fr-HS	Plano, Texas (Prestonwood Christian High School)
12	Chris Collins	G	6-3	183	So-1L	Friendswood, Texas (Friendswood HS)
20	Kyle Nugent	G	6-4	180	So-HS	College Station, Texas (College Station High School)
22	Frank Byers	G	5-10	177	So-1L	Dallas, Texas (South Oak Cliff HS)
23	Caleb Smith	G	6-0	178	Fr-HS	Wichita, Kan. (Bridgeport HS {Bridgeport, Texas})
33	Chase Carlton	G	6-1	186	So-TR	Austin, Texas (Westlake High School / Ranger College)
34	Tyler Davis	С	6-10	270	So-1L	Plano, Texas (Plano West HS)
42	Tavario Miller	F	6-8	227	Sr-3L	Long Island, Bahamas (Wheatley HS {Houston})
44	Robert Williams	F	6-9	237	Fr-HS	Vivian, La. (North Caddo High School)

<sup>\* -</sup> Redshirting the 2016-17 Season

### **Coaching & Support Staff**

Head Coach: Billy Kennedy (Southeastern Louisiana `86), 6th season

Assistant Coaches: Amir Abdur-Rahim (SE Louisiana `04 ) // Issac Chew (Avila University `99) // Ulric Maligi (Howard `06)

**Special Assistant:** Don Maestri (Southern Miss '68) **Strength & Conditioning:** Darby Rich (Alabama '92)

Student-Athlete Development: Barry Davis (Texas A&M `76)

Assistant Athletics Director/Basketball: Peter Warden (Texas A&M '05)

Video Coordinator: Alex Lloyd (Pomona College '06) Athletic Trainer: Matt Doles (New Mexico '99)

PRUNUNCIA	ATION GUIDE
Name	Pronunciation
D.J. HOGG	HOEG [rhymes with rogue]
Tonny TROCHA-MORELOS	Tony TRO-sha Mor-AY-los

Aggies by Class	ì
-----------------	---

SENIORS	J.C. Hampton	2
	Tavario Miller	
JUNIORS		1
	Tonny Trocha-Morelo	ıs
SOPHOMORES		8
EDECUMEN	Frank Byers Chase Carlton Chris Collins Tyler Davis Kobie Eubanks Admon Gilder D.J. Hogg Kyle Nugent	_
FRESHMEN	J.J. Caldwell Mark French Caleb Smith Eric Vila Robert Williams	5

### **Aggies by Height**

6'11"	Eric Vila
6'10"	Tyler Davis / Tonny Trocha-Morelos
6'9"	Robert Williams / D.J. Hogg
6'8"	Tavario Miller
6'5"	Kobie Eubanks
6'4"	Admon Gilder / Kyle Nugent
6'3"	Chris Collins
6'1"	J.J. Caldwell / Chase Carlton / J.C. Hampton
6'0"	Caleb Smith
5'10"	Frank Byers
5'8"	Mark French

### **Aggies by State**

TEXAS ...

5 I D (D II )				
Frank Byers (Dallas)				
J.J. Caldwell (Houston)				
Chase Carlton (Austin)				
Chris Collins (Friendswood)				
Tyler Davis (Plano)				
Mark French (Plano)				
Admon Gilder (Dallas)				
D.J. Hogg (Plano)				
Kyle Nugent (College Station)				
<b>FLORIDA</b>				
Kobie Eubanks (Fort Lauderdale)				
<b>GEORGIA</b>				
J.C. Hampton (Gainesville)				
KANSAS 1				
Caleb Smith (Wichita)				
LOUISIANA 1				
Robert Williams (Vivian)				
International Aggies				

### international Aggles

DANAMAS	· 1
	Tavario Miller (Long Island)
COLOMBIA	<b>\</b> 1
	Tonny Trocha-Morelos (Cartagena)
SPAIN	1
	Fric Vila (Girona)

RAHAMAS

### **RADIO/TV SPEED CHART**



Kobie Eubanks

6-5 • 206 • So-1L
Fort Lauderdale, Fla.



D.J. Hogg
6-9 • 220 • So-1L
Plano, Texas



Eric Vila
6-11 • 206 • Fr-HS
Girona, Spain



Admon Gilder

6-4 • 198 • So-1L
Dallas, Texas



J.C. Hampton

6-1 • 192 • Sr [Grad]-TR
Gainesville, Ga.



Tonny Trocha-Morelos

6-10 • 224 • Jr-2L
Cartagena, Colombia



Mark French
5-8 • 150 • Fr-HS
Plano, Texas



6-3 • 183 • So-1L Friendswood, Texas



Kyle Nugent

6-4 • 180 • So-HS
College Station, Texas



Frank Byers
5-10 • 177 • So-1L
Dallas, Texas



Caleb Smith

6-0 • 178 • Fr-HS
Wichita, Kan.




Chase Carlton

6-1 • 186 • So-TR
Austin, Texas



Tyler Davis

34 6-10 · 270 · So-1L
Plano, Texas



Tavario Miller
42 6-8 • 227 • Sr-3L
Long Island, Bahamas



Robert Williams
44 6-9 • 237 • Fr-HS
Oil City, La.



Billy Kennedy Head Coach



Amir Abdur-Rahim
Assistant Coach



Isaac Chew Assistant Coach



Ulric Maligi Assistant Coach